**Missouri Department of Revenue** 

# **Financial and Statistical Report**

Fiscal Year Ended June 30, 2009



**Missouri Department of Revenue** 

# **Financial and Statistical Report** Fiscal Year Ended June 30, 2009



Alana M. Barragán-Scott Director of Revenue

**Prepared by:** 

Nancy D. Holtschneider, CPA Fiscal and Administrative Manager II Department of Revenue Denise Lehmen Fiscal and Administrative Manager I Department of Revenue

# Introductory

### **Organizational Chart**

#### **Taxes Administered**

Summary of Taxes Administered Cigarette Tax Financial Institutions Tax Fuel Tax Income Tax Income Tax Insurance Tax Local Sales and Use Tax State Sales and Use Tax Other Taxes Collection History of Taxes Administered for the Last Ten Fiscal Years (2000-2009) Income Tax Summary of Activities for the Last Ten Fiscal Years (2000-2009)

#### **Fees Administered**

Summary of Fees Administered All-Terrain Vehicle Fees Court and County Clerk and Recorder Fees Driver License Fees Marine Fees Motor Vehicle Fees Other Fees Driver License Transactions for the Last Five Fiscal Years (2005-2009) Motor Vehicle Transactions for the Last Five Fiscal Years (2005-2009) Marine Transactions for the Last Five Fiscal Years (2005-2009) All-Terrain Vehicle Transactions for the Last Five Fiscal Years (2005-2009)

#### **Summary of Other Receipts**

#### **Non-State Funds Schedule**

Non-State Funds Financial Schedule Cash Basis

#### **Tax and Fee Distribution - Counties**

#### **Tax and Fee Distribution - Cities**

# Tax and Fee Distribution – Other Political Subdivisions

#### **Budgetary and Expenditure Comparison Schedules**

Schedule of Appropriations and Expenditures – Budget and Actual Expense and Equipment Expenditures by Subclass General Governmental Expenditures by Division Fiscal Year 2006-2009 General Governmental Expenditures by Division for Fiscal Years 1999-2005 General Governmental Expenditures by Fund Program Specific Distributions

#### **Fund Descriptions**

State Fund Descriptions Non-State Fund Descriptions

# **Non-Appropriated Funds - Sources and Application**

# Introductory

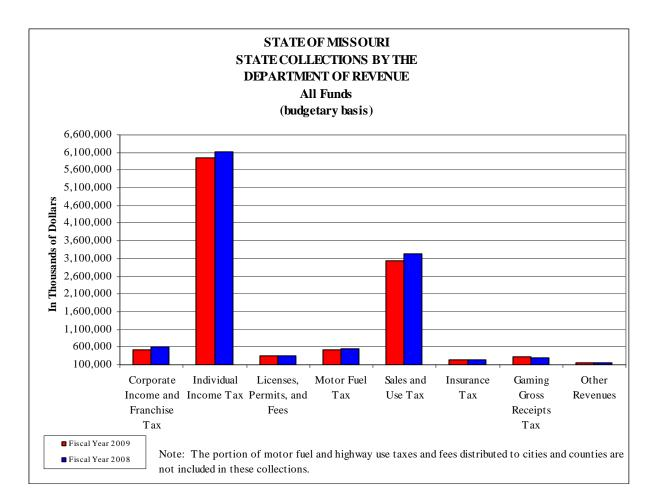
# **REPORTING ENTITY**

The people of Missouri created the Department of Revenue (Department) when they adopted Article IV, Section 12, of the 1945 Constitution of Missouri. The Department serves as the central collection agency for state revenues. The primary duties of the Department are the collection of taxes, titling and registration of motor vehicles, and licensing of drivers throughout the state.

The number of employees authorized by the General Assembly for Fiscal Year 2009 was 1,348.71, with an operating budget of \$77 million.

# **COLLECTIONS**

State money (General Fund collections and all other governmental funds' collections) collected by the Department totaled \$11.1 billion in Fiscal Year 2009, a decrease of 4.1 percent over Fiscal Year 2008. The Department collected 97 percent of the state's General Fund collections and 49 percent of state funds' collections. The graph below shows Department collections for all state funds.



# **REPORT REQUIREMENTS**

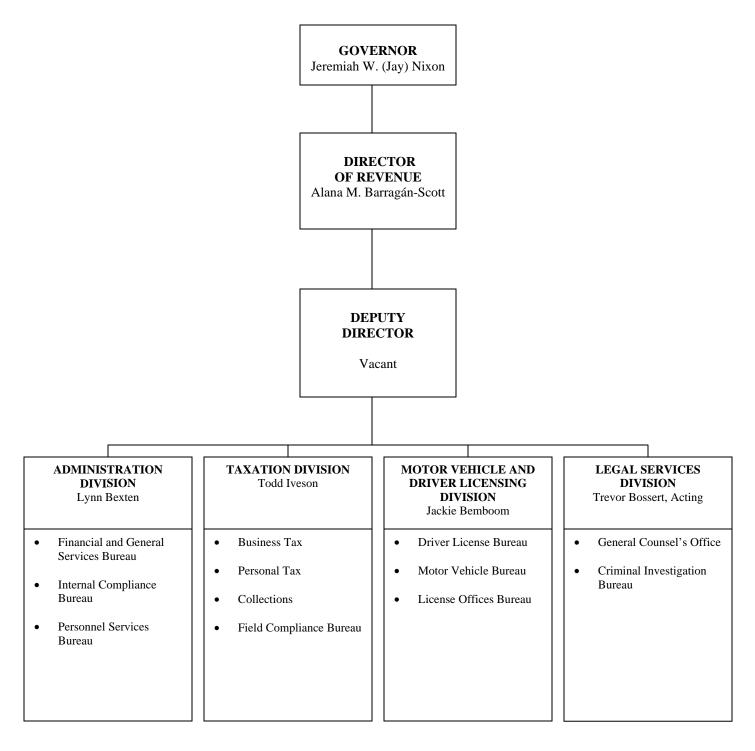
This report, together with schedules prepared by the Missouri State Treasurer and the Missouri Comprehensive Annual Financial Report of the Missouri Office of Administration, Division of Accounting, fulfills the statutory requirements for financial reporting under Section 32.060, RSMo.

# **REQUESTS FOR INFORMATION**

Questions concerning the information provided in this report or additional financial information should be directed to the Missouri Department of Revenue, Financial and General Services Bureau, P. O. Box 87, Jefferson City, MO 65105-0087; telephone (573) 751-7429; or e-mail DOR.FSB\_Management@dor.mo.gov. The report may be viewed online at www.dor.mo.gov.

# **Department of Revenue**

# **Organizational Chart**



**Missouri Department of Revenue** 

# **Taxes Administered**

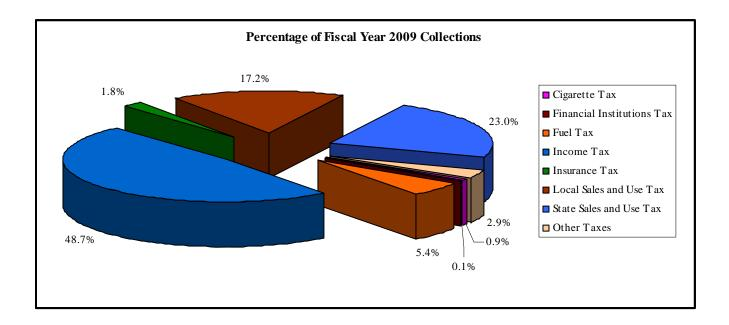
Fiscal Year Ended June 30, 2009

The Taxes Administered schedules provide a brief description of the tax and a breakdown of the types of collections included in each tax. Also included are schedules that depict comparative data on taxes administered by the Department of Revenue.



# SUMMARY OF TAXES ADMINISTERED

	FY09 Amount Collected		
Cigarette Tax	\$113,988,090	\$115,661,014	-1.4 %
Financial Institutions Tax	7,301,231	13,571,410	-46.2
Fuel Tax	717,026,190	742,177,802	-3.4
Income Tax	6,477,641,980	6,732,576,614	-3.8
Insurance Tax	244,499,360	255,299,419	-4.2
Local Sales and Use Tax	2,284,307,264	2,311,806,597	-1.2
State Sales and Use Tax	3,061,095,719	3,266,917,096	-6.3
Other Taxes	388,052,409	362,295,945	7.1
Total Collections	\$13,293,912,243	\$13,800,305,897	-3.7 %



# **Taxes Administered**

# **CIGARETTE TAX**

#### **Cigarette Tax**

This is a tax on the sale of cigarettes paid by the wholesaler and passed on to the final purchaser. The tax is authorized by Section 149.015, RSMo. The tax rate is 8 ½ mills per cigarette or 17 cents per pack of 20. Disposition of the tax is to the State School Money Fund (4 ½ mills per cigarette), the Fair Share Fund (2 mills per cigarette), and the Health Initiatives Fund (2 mills per cigarette).

### St. Louis County Cigarette Tax

This is a tax on the sale of cigarettes paid by the wholesaler and passed on to the final purchaser. The tax is authorized by Section 66.340, RSMo. The tax rate is  $2\frac{1}{2}$  mills per cigarette or 5 cents per pack of 20. Disposition of the tax is 99 percent to St. Louis County and municipalities within the county and 1 percent to the General Fund.

#### Jackson County Cigarette Tax

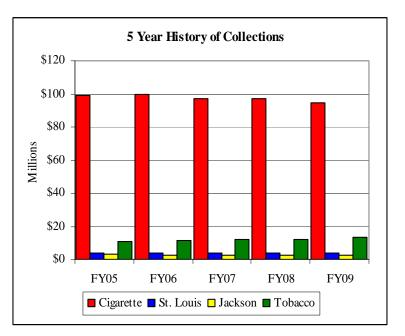
This is a tax on the sale of cigarettes paid by the wholesaler and passed on to the final purchaser. The tax is authorized by Section 210.320, RSMo. The tax rate is  $2\frac{1}{2}$  mills per cigarette or 5 cents per pack of 20. Disposition of the tax is 99 percent to Jackson County and 1 percent to the General Fund.

#### **Other Tobacco Products Tax**

This is a tax levied upon the first sale of tobacco products, other than cigarettes, within the state. The tax is authorized by Section 149.160, RSMo. The tax rate is 10 percent of the manufacturer's invoice price. Disposition of the tax is to the Health Initiatives Fund.

		Percent
	FY09	Increase/
	Amount	Decrease
Тах Туре	Collected	from FY08
Cigarette	\$94,799,203	-2.4 %
St. Louis County	3,614,417	-1.3
Jackson County	2,509,277	-4.8
Tobacco Products	13,065,193	7.0
Total Collections	\$113,988,090	-1.4 %

Danaant



# FINANCIAL INSTITUTIONS TAX

### Banks

This is a tax for the privilege of operating a bank in Missouri. The tax is authorized by Section 148.030, RSMo. The tax rate is 7 percent of net income. Disposition of the tax is 98 percent to home political subdivisions and 2 percent to the General Fund.

# **Credit Institutions**

This is a tax for the privilege of operating a consumer credit or loan business in Missouri. The tax is authorized by Section 148.140, RSMo. The tax rate is 7 percent of net income. Disposition of the tax is 98 percent to home political subdivisions and 2 percent to the General Fund.

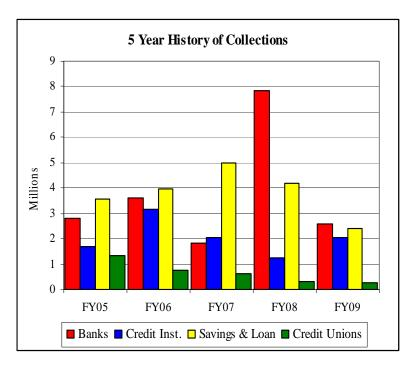
# **Savings and Loan Associations**

This is a tax for the privilege of operating a savings and loan association in Missouri. The tax is authorized by Section 148.620, RSMo. The tax rate is 7 percent of net income. Disposition of the tax is 98 percent to home political subdivisions and 2 percent to the General Fund.

# **Credit Unions**

This is a tax for the privilege of operating a credit union in Missouri. The tax is authorized by Section 148.620, RSMo. The tax rate is 7 percent of net income. Disposition of the tax is 98 percent to home political subdivisions and 2 percent to the General Fund.

		Percent
	FY09	Increase/
	Amount	Decrease
Тах Туре	Collected	from FY08
Banks	\$2,581,391	-67.0 %
Credit Institutions	2,054,781	64.8
Savings & Loan	2,412,579	-42.4
Credit Unions	252,480	-17.3
Total Collections	\$7,301,231	-46.2 %



# FUEL TAX

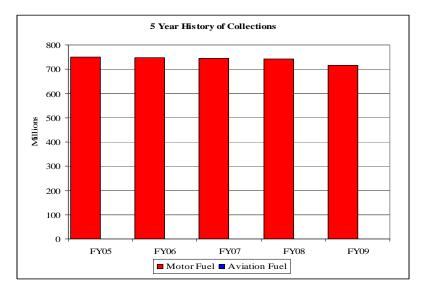
### **Aviation Fuel**

This is a use tax on each gallon of aviation fuel used in propelling aircraft with reciprocating engines. The tax is authorized by Sections 155.080 and 155.090, RSMo. The tax rate is 9 cents per gallon. Disposition of the tax is to the Aviation Trust Fund.

# **Motor Fuel**

This is a tax on the sale of motor fuel (gasoline, diesel, and blends) paid by the fuel supplier and passed on to the final consumer. The tax is authorized by Section 142.803, RSMo. The tax rate is 17 cents per gallon. Disposition of the tax is through the Motor Fuel Tax Fund to the State Highways and Transportation Department Fund and to the agency fund Fuel Tax and Bonds Non-State Fund for distribution to all counties and incorporated cities.

		Percent	
	FY09	Increase/	
	Amount	Decrease	
Тах Туре	Collected	from FY08	
Aviation Fuel	\$254,811	-25.9 %	
Motor Fuel	716,771,379	-3.4	
Total Collections	\$717,026,190	-3.4 %	



# **INCOME TAX**

# Individual

This is a tax on the taxable income of Missouri residents and on taxable income earned in Missouri by non-residents. The tax is authorized by Section 143.011, RSMo. The tax rate is from 1½ percent to 6 percent of taxable income. Disposition of the tax is to the General Fund except those funds dedicated to the Missouri Community College Job Training Program Fund as required by Section 178.896, RSMo or the Missouri Community College Job Retention Training Program Fund as required by Section 178.764, RSMo.

# **Corporation/Franchise**

The corporation income tax, authorized by Section 143.071, RSMo, is a tax on a corporation's taxable income from Missouri sources. The rate is 6<sup>1</sup>/<sub>4</sub> percent of taxable income. Disposition of the tax is to the General Fund.

The corporation franchise tax, authorized by Chapter 147, RSMo, is a tax on all in- and outof-state corporations based on assets apportioned to Missouri. The tax rate is .0333 percent of total assets or capital stock of a corporation. Disposition of the tax is to the General Fund.

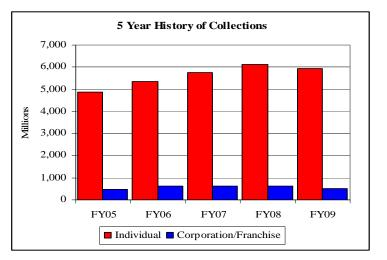
Declaration, as defined by Section 143.521, RSMo, is the amount the taxpayer estimates to be his income tax for the taxable year.

Fiduciary, as defined by Section 143.501, RSMo, is the income tax filed by a person charged with the care of another's property due to a death or disability.

Return, as defined by Section 143.511, RSMo, is the tax owed as determined by completing the appropriate income tax form for the taxpayer's taxable year.

Withholding, as defined by Section 143.191, RSMo, is the tax an employer deducts and withholds from employees' wages each pay period.

		Percent
	FY09	Increase/
	Amount	Decrease
Тах Туре	Collected	from FY08
Individual		
Declarations	\$744,811,134	-13.4 %
Fiduciary	88,590,981	22.9
Returns	689,282,928	-14.3
Withholding	4,412,412,849	0.9
College Job Training	4,175,591	-4.3
College Job Retention	9,992,850	119.4
Subtotal	\$5,949,266,333	-2.8 %
Corporation/Franchise		
Declarations	\$315,058,765	-16.4 %
Returns	213,316,882	-9.8
Subtotal	\$528,375,647	-13.9 %
Total Collections	\$6,477,641,980	-3.8 %



# **INSURANCE TAX**

# **Captive Insurance**

This is a tax on direct premiums received by captive insurance companies. The tax is authorized by Section 379.1326, RSMo. The tax rate is a percentage of collections in \$20 million increments. The annual minimum and maximum aggregate tax paid by a captive insurance company is \$7,500 and \$200,000 respectively. Disposition of the tax is to the General Fund.

# Special Purpose Life Reinsurance Captive Tax

This is a tax on direct premiums received by special purpose life reinsurance captive insurance companies. The tax is authorized by Section 379.1412, RSMo. The tax rate is a percentage of collections in \$20 million increments. The annual minimum and maximum aggregate tax paid by a captive insurance company is \$7,500 and \$200,000 respectively. Disposition of the tax is to the General Fund.

# Premium Tax (Foreign)

This is a tax on direct premiums received in Missouri by companies not organized under the laws of Missouri. Retaliatory tax is included. The tax is authorized by Sections 148.310 to 148.461, RSMo. The tax rate is 2 percent of net premiums collected. Disposition of the tax is to the General Fund.

# **Premium Tax (Domestic)**

This is a tax on direct premiums received in Missouri by companies organized under the laws of Missouri. The tax is authorized by

		Percent
	FY09	Increase/
	Amount	Decrease
Тах Туре	Collected	from FY08
Captive Insurance	\$32,791	-17.2 %
Special Purpose Life	85,682	100.0
Premium (Foreign)	203,680,518	-2.8
Premium (Domestic)	6,681,992	10.9
Surplus Lines	21,974,601	-14.6
Workers Compensation	12,043,776	-13.6
Second Injury	0	-100.0
Total Collections	\$244,499,360	-4.2 %

Sections 148.310 to 148.461, RSMo. The tax rate is 2 percent of net premiums collected. Disposition of the tax is through the agency fund County and Other Miscellaneous Non-State Fund to school districts and the General Fund.

See next page for a description of additional tax types and a graph comparing 5 years of collections.

# INSURANCE TAX (continued)

# Surplus Lines of Insurance Tax Interest and Penalties

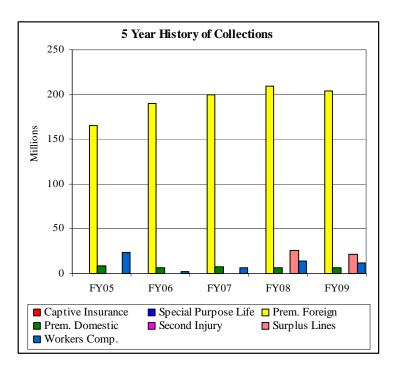
This is a tax on brokers for the privilege of doing business in Missouri. The tax is authorized by Section 384.051, RSMo. The tax rate is 5 percent of net premiums. Disposition of the tax is to the General Fund. Disposition of the interest and penalties is to the State Schools Money Fund. Executive Order 07-06 transferred the collection of the surplus lines tax function from the Missouri Department of Insurance, Financial Institutions, and Professional Registration to the Department of Revenue effective August 28, 2007. Prior to the Executive Order, the Department of Revenue was responsible for the collection of interest and penalties.

# Workers' Compensation Insurance

This is a tax on net premiums or net deposits on insurance companies and selfinsurers. The tax is authorized by Section 287.690, RSMo. The tax rate, not to exceed 2 percent, is set by the Director of the Division of Workers' Compensation. The Director set the tax rate at 1 percent for calendar year 2008 and .5 percent for calendar year 2009. Disposition of the tax is to the Workers' Compensation Fund and the Second Injury Fund for support of the Division of Workers' Compensation.

# **Second Injury**

This is a surcharge on insurance companies and self-insurers for the purpose of providing revenue for the Second Injury Fund. The tax is authorized



by Section 287.715, RSMo. The tax rate is set at and calculated against a percentage of the policyholder's or self-insurer's workers' compensation net deposits, net premiums, or net assessments of the previous year. The Department of Labor and Industrial Relations began collecting the second-injury tax in Fiscal Year 2006. Department of Revenue collections in Fiscal Year 2008 are the result of amended returns.

# LOCAL SALES AND USE TAX

# **Local Sales Tax**

This is a local political subdivision sales tax with a base the same as the state sales tax. Various state laws (primarily Chapters 67, 92, and 94 RSMo), authorize local political subdivisions to enact local sales taxes if approved by a specified percentage of the voters. The tax rates vary. Disposition of the tax is 99 percent to the taxing jurisdiction and 1 percent to the General Fund.

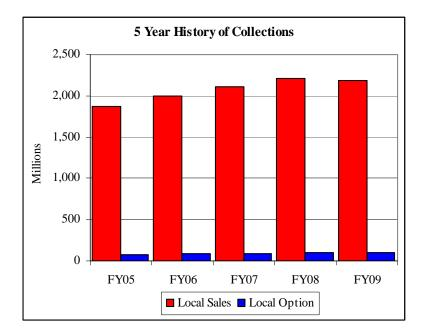
# **Local Option Use Tax**

This is a local use tax with a rate equal to the rate of the local sales tax in effect. The tax is authorized by Section 144.757, RSMo. Disposition of the tax is 99 percent to the taxing jurisdiction and 1 percent to the General Fund.

# Local Use Tax

This was a local use tax with a base the same as the state use tax. The tax was authorized by Section 144.748, RSMo. The tax rate was 1½ percent. Disposition of the tax was 99 percent to the taxing jurisdiction and 1 percent to the General Fund. On March 26, 1996, the Missouri Supreme Court ruled the local use tax invalid. The Department of Revenue ceased collecting the tax with the April 1996 returns. The state General Assembly approved a new local option use tax effective for Fiscal Year 1997 and subsequent fiscal years.

		Percent		
	FY09	Increase/		
	Amount	Decrease		
Tax Type	Collected	from FY08		
Local Sales	\$2,189,510,295	-1.0 %		
Local Option Use	94,796,786	-4.9		
Local Use	183	100.0		
<b>Total Collections</b>	\$2,284,307,264	-1.2 %		



# STATE SALES AND USE TAX

# **General Sales and Use Tax**

### **General Sales Tax**

Authorized by Section 144.020, RSMo, this is a 3 percent tax on the purchase price of tangible personal property or services sold at retail, excluding exemptions. Disposition of the tax is to the General Fund. Retail sales of food are exempt from this 3 percent tax as defined in Section 144.014, RSMo.

### **General Use Tax**

Authorized by Section 144.610, RSMo, this is a 3 percent tax on the value of tangible personal property purchased outside the state for the privilege of storing, using, or consuming that property within the state, excluding exemptions. Disposition of the tax is to the General Fund.

### **Aviation Jet Fuel Sales Tax**

This is a sales tax paid on the sale of aviation jet fuel. Section 144.805, RSMo, authorizes the state portion (3 percent) collected on the sale of aviation jet fuel to be deposited in the Aviation Trust Fund, up to a maximum of \$10 million per calendar year.

# **Conservation Sales and Use Tax**

This is an additional state sales and use and motor vehicle sales tax. The tax is authorized by Article IV, Section 43, of the Constitution of Missouri. The tax rate is one-eighth of 1 percent. Disposition of the tax is to the Conservation Commission Fund.

# **Education Sales and Use Tax**

This is an additional "Proposition C" state sales and use and motor vehicle sales tax. The tax is authorized by Section 144.701, RSMo. The tax rate is 1 percent. Disposition of the general education sales and use tax is 100 percent to the School District Trust Fund.

		Percent
	FY09	Increase/
	Amount	Decrease
Тах Туре	Collected	from FY08
General	\$1,882,210,460	-4.6 %
Aviation Jet Fuel	4,777,063	-35.6
Conservation		
	00 122 000	4 7
State Sales and Use	88,133,909	-4.7
Motor Vehicle Sales	8,437,309	-19.6
Education		
State Sales and Use	701,560,346	-4.7
Motor Vehicle Sales	53,691,348	-20.5
Highway Use	56,540,462	-15.7
Parks and Soils		
State Sales and		
Use	70,505,315	-4.7
Motor Vehicle Sales	6,749,859	-19.6
Vehicle	188,489,648	-18.0
Total Collections	\$3,061,095,719	-6.3 %

According to Article IV, Section 30 (b) 2, Missouri Constitution, disposition of the motor vehicle education sales tax is 50 percent to the School District Trust Fund and 50 percent to funds dedicated for highway and transportation use. These highway and transportation funds are the State Road Fund (73 percent), the State Transportation Fund (2 percent), and the agency fund, Fuel Tax and Bonds Non-State Fund (25 percent) which distributes its portion to cities and counties.

See next page for descriptions of additional tax types and a graph comparing 5 years of collections.

# STATE SALES AND USE TAX (continued)

# **Highway Use Tax**

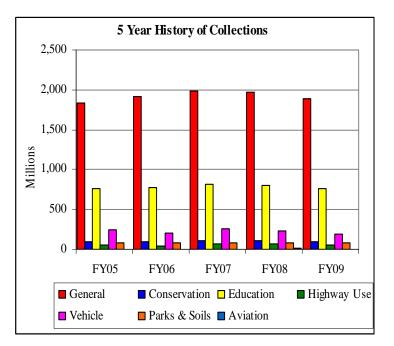
This is a tax on vehicles purchased out of the state and titled in Missouri or a tax on the sale of a vehicle between individuals within Missouri. The tax is authorized by Section 144.440, RSMo. The tax rate is 4 percent. Disposition of the tax is to the State Highways and Transportation Department Fund (3 percent original tax) and various funds dedicated for highway and transportation use (1 percent tax increase). These highway and transportation funds are the State Road Fund (75 percent), and the agency fund, Fuel Tax and Bonds Non-State Fund (25 percent), which distributes its portion to cities and counties.

# Parks, Soils, and Water Sales and Use Tax

This is an additional state sales and use and motor vehicle sales tax. The tax is authorized by Article IV, Section 47, of the Constitution of Missouri. The tax rate is one-tenth of 1 percent. Disposition of the tax is 50 percent to the Parks State Sales Tax Fund and 50 percent to the Soils and Water State Sales Tax Fund.

# Vehicle Sales Tax

This is a tax on the purchase of any new or used motor vehicle or trailer. The tax is authorized by Section 144.070, RSMo. The tax rate is 3 percent. Prior to July 1, 2005, disposition of the tax was 50 percent to the General Fund and 50 percent to funds dedicated for highway and transportation use. These highway and transportation funds were the State Road Fund (74 percent), the State Transportation Fund (1 percent), and the agency fund, Fuel Local Deposit (FLOYD) (25 percent). The FLOYD Fund distributed its portion to cities and counties. Due to the passage of Constitutional Amendment 3, beginning in Fiscal Year 2006,



the portion that was deposited to the General Fund was deposited to the State Road Bond Fund in 25 percent increments. In Fiscal Year 2009, 100 percent of the proceeds that were previously deposited to the General Fund were deposited to the State Road Bond Fund. Also beginning in Fiscal Year 2006, the allocation between funds dedicated for highway and transportation use is the State Road Fund (73 percent), the State Transportation Fund (2 percent), and the agency fund, Fuel Tax and Bonds Non-State Fund (25 percent), which continues to distribute its portion to cities and counties.

# **OTHER TAXES**

# **County Private Car Tax**

This is a tax imposed on freight line companies. The tax is authorized by Chapter 137, RSMo. Disposition of the tax is 99 percent to the counties in the state based on each county's percentage of main line track mileage to the aggregate total of the state and 1 percent to the General Fund. Seventy percent of the counties share is distributed to the school districts within each county and 30 percent to the county general revenue fund. Prior to the county distribution, six-tenths of 1 percent of the county private car tax is transferred to the Blind Pension Fund.

#### **Estate Tax**

This is a tax equal to the maximum credit for state death taxes allowed by the Internal Revenue Code Section 2011 (or Section 2015), against Federal Estate Tax. The tax is authorized by Chapter 145, RSMo. There is no statutory tax rate. Disposition of the tax is to the General Fund.

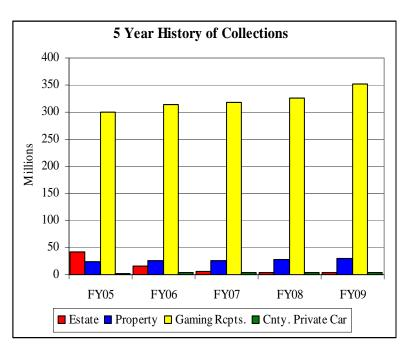
# **Gaming Gross Receipts Tax**

This is a tax imposed on gaming riverboats. The tax is authorized by Section 313.822, RSMo. The tax rate is 20 percent of the adjusted gross receipts that gaming boats receive from gambling games. Disposition of the tax is 90 percent to the Gaming Proceeds for Education Fund and 10 percent to the home dock cities and counties.

# **Property Tax**

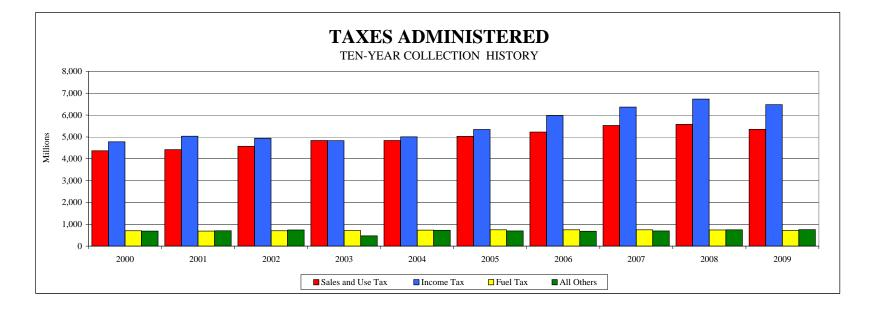
This is a tax to provide a fund for payment of pensions for the blind. The tax is authorized by Section 209.130, RSMo. The tax rate is 3 cents on each \$100 valuation of taxable property in the state of Missouri. Disposition of the tax is to the Blind Pension Fund.

		Percent
	FY09	Increase/
	Amount	Decrease
Тах Туре	Collected	from FY08
County Private Car	\$3,782,700	-8.9 %
Estate	3,068,343	-11.1
Gaming Receipts	351,191,915	7.8
Property	30,009,451	3.7
Total Collections	\$388,052,409	7.1 %



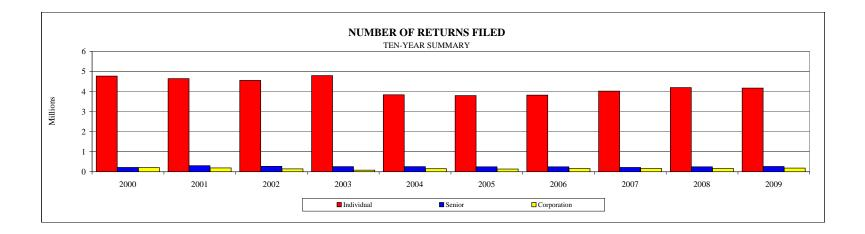
#### DEPARTMENT OF REVENUE COLLECTION HISTORY OF TAXES ADMINISTERED FOR THE LAST TEN FISCAL YEARS (2000 - 2009)

TAX	2009	2008	2007	2006	2005	2004	2003	2002	2001	2000
Cigarette Tax	\$ 113,988,090	115,661,014	115,394,219	118,205,378	117,161,445	116,753,263	115,285,370	113,827,189	115,390,098	119,608,106
Financial Institutions Tax	7,301,231	13,571,410	9,544,007	11,514,082	9,424,461	11,762,422	12,606,377	11,842,756	11,665,071	13,279,856
Fuel Tax	717,026,190	742,177,802	744,154,322	746,887,976	749,671,062	734,484,865	712,224,732	700,688,034	690,733,310	706,086,703
Income Tax	6,477,641,980	6,732,576,614	6,368,529,819	5,967,348,281	5,340,305,448	5,000,523,996	4,829,865,265	4,940,485,270	5,032,357,668	4,779,317,518
Insurance Tax	244,499,360	255,299,419	213,639,116	197,876,471	198,207,995	214,913,160	215,542,262	208,704,183	188,543,740	207,073,594
Local Sales and Use Tax	2,284,307,264	2,311,806,597	2,206,008,170	2,085,801,191	1,951,263,073	1,845,810,719	1,737,930,108	1,693,645,832	1,595,547,370	1,557,778,588
State Sales and Use Tax	3,061,095,719	3,266,917,096	3,317,153,244	3,134,827,683	3,075,820,029	2,990,126,281	2,857,287,766	2,875,985,621	2,820,905,536	2,805,480,819
Other Taxes	388,052,409	362,295,945	354,114,033	356,781,685	368,655,879	379,916,650	365,871,796	402,040,699	387,776,547	349,371,560
Total Tax Collections	\$ 13,293,912,243	13,800,305,897	13,328,536,930	12,619,242,747	11,810,509,392	11,294,291,356	10,846,613,676	10,947,219,584	10,842,919,340	10,537,996,744



#### DEPARTMENT OF REVENUE INCOME TAX SUMMARY OF ACTIVITIES FOR THE LAST TEN FISCAL YEARS (2000 - 2009)

TRANSACTION TYPE	2009	2008	2007	2006	2005	2004	2003	2002	2001	2000
INDIVIDUAL RETURNS: Number Filed (all types) Amount of Refunds	3,019,358 \$1,038,077,358	3,080,945 \$885,277,959	2,973,095 \$790,170,940	2,858,736 \$757,506,613	2,857,809 \$750,352,003	2,829,031 \$755,452,424	3,555,011 \$755,619,020	3,346,033 \$693,200,705	3,377,662 \$599,717,549	3,413,134 \$595,291,915
WITHHOLDING: Number Filed Amount of Refunds	1,100,579 \$12,500,266	1,057,508 \$8,873,329	1,000,872 \$10,761,684	924,096 \$4,393,804	911,209 \$3,486,035	960,715 \$5,047,283	1,197,834 \$13,335,560	1,154,980 \$9,305,759	1,210,791 \$5,666,488	1,302,759 \$8,299,945
FIDUCIARY: Number Filed Amount of Refunds	49,764 \$8,619,490	54,648 \$5,911,391	49,159 \$7,923,097	41,580 \$11,258,098	32,771 \$2,741,550	49,565 \$3,039,569	43,694 \$3,034,278	55,568 \$3,640,106	55,568 \$1,279,148	52,750 \$1,181,538
SENIOR CITIZENS TAX CREDITS: Number of Claims Filed Amount of Refunds	259,876 \$118,573,853	246,713 \$100,164,994	213,915 \$93,118,747	243,750 \$96,092,375	251,292 \$99,597,933	254,641 \$95,761,841	257,336 \$100,917,481	272,578 \$149,587,723	305,400 \$177,433,230	216,072 \$56,834,420
CORPORATION RETURNS: Number Filed Amount of Refunds	183,792 \$164,040,814	157,819 \$150,611,603	159,234 \$172,367,321	156,008 \$195,724,137	138,294 \$145,011,199	147,859 \$116,499,019	80,747 \$172,195,167	141,805 \$159,538,206	191,863 \$138,363,773	208,238 \$189,525,763
TOTAL (Memorandum Only): Number Filed (all types) Amount of Refunds (all types)	4,613,369 \$1,341,811,781	4,597,633 \$1,150,839,276	4,396,275 \$1,074,341,789	4,224,170 \$1,064,975,027	4,191,375 \$1,001,188,720	4,241,811 \$975,800,136	5,134,622 \$1,045,101,506	4,970,964 \$1,015,272,499	5,141,284 \$922,460,188	5,192,953 \$851,133,581



# **Missouri Department of Revenue**

# **Fees Administered**

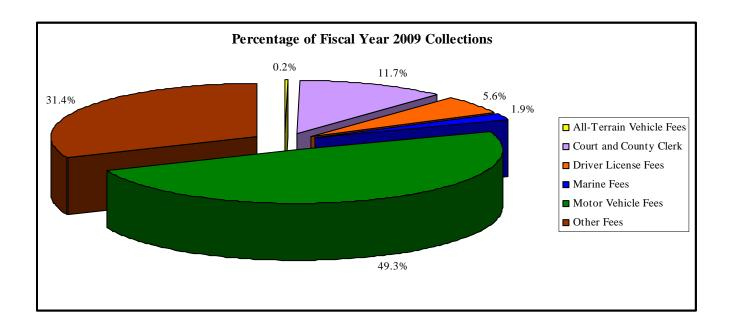
Fiscal Year Ended June 30, 2009

The Fees Administered schedules contain a brief description of the fee and the amount collected in Fiscal Year 2009 by the Department of Revenue. The schedules are grouped in the following categories: All-Terrain Vehicle Fees; County Clerk and Recorder Fees; Driver License Fees; Marine Fees; Motor Vehicle Fees; and Other Fees.



# SUMMARY OF FEES ADMINISTERED

	FY09 Amount Collected		
All-Terrain Vehicle Fees	\$945,853	\$1,341,082	-29.5 %
Court and County Clerk			
and Recorder Fees	48,741,709	47,879,900	1.8
Driver License Fees	23,262,328	19,963,967	16.5
Marine Fees	7,754,578	7,862,498	-1.4
Motor Vehicle Fees	205,382,419	204,013,726	0.7
Other Fees	130,846,007	137,946,452	-5.1
Total Collections	\$416,932,894	\$419,007,625	-0.5 %



# **ALL-TERRAIN VEHICLE FEES**

# **Certificate of Title Fee**

This is a fee imposed for the issuance of a certificate of ownership on an all-terrain vehicle. Citizens must obtain a certificate of ownership/ title prior to the registration of an all-terrain vehicle. The fee is authorized by Section 301.700, RSMo. Disposition of the fee is to the General Fund.

# **Grade Crossing Safety Fee**

This is a fee imposed on owners of all-terrain vehicles (treated as motor vehicles) upon registration or renewal of an all-terrain vehicle. The fee is authorized by Section 389.612, RSMo. Disposition of the fee is to the State Highways and Transportation Department Fund Grade Crossing Safety Account.

# **Registration/Decal Fee**

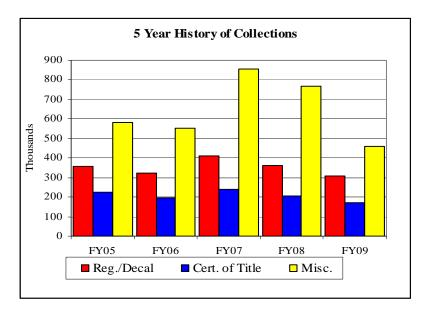
This is a fee imposed for the registration of allterrain vehicles. The registration is valid for a period of three years. The fee is authorized by Section 301.711, RSMo. Disposition of the fee is to the General Fund.

# **Miscellaneous Fees/Penalties**

These fees include title and renewal penalties. Disposition of the fees is to the General Fund.

		Percent		
		FY09	Increase/	
		Amount	Decrease	
Fee Type	Rate	Collected	from FY08	
Certificate of Title	Variable	\$170,668	-16.8 %	
Grade Crossing	\$0.25	7,261	-14.8	
Reg./Decal	10.00	308,475	-14.7	
Misc./Penalties	Variable	459,449	-40.0	
Total Collections		\$945,853	-29.5 %	

Processing fee amounts for all-terrain vehicles are included in the marine processing fee amounts on page 24 because a break-out is not available.



# COURT AND COUNTY CLERK AND RECORDER FEES

# Associate/Probate Court Fee

This is a fee charged by circuit courts for handling criminal civil cases. The fee is authorized by Section 483.580, RSMo. Disposition of the fee is to the General Fund.

# **Circuit Clerk Fee**

This is a fee charged by circuit clerks for the services provided by the circuit clerk's office. The fee is authorized by Section 483.530, RSMo. Disposition of the fee is to the General Fund.

# **Court Automation Fee**

This is a fee collected by circuit and associate circuit courts. The fee is authorized by Section 488.027, RSMo. Disposition of the fee is to the Statewide Court Automation Fund.

# **Crime Victims' Fee**

These are fees assessed as costs in each court proceeding. Disposition of the fees is to the State Forensic Laboratory Fund, Services to Victims' Fund, and Crime Victims' Compensation Fund. See Fund Descriptions, pages 86 and 92, for the respective authorizations and assessment amounts.

# **Deputy Sheriff Salary Supplementation**

This is a fee collected by sheriffs for service of any summons, writ, subpoena, or other order of the court. The fee is authorized by Section 57.280, RSMo. Disposition of the fee is to the Deputy Sheriff Salary Supplementation Fund.

# **DNA Profiling Analysis Fee**

This is an additional surcharge collected by court clerks in felony or misdemeanor cases.

The fee is authorized by Section 488.5050, RSMo. Disposition of the fee is to the DNA Profiling Analysis Fund.

# **Domestic Relations Resolution Fee**

This is a fee collected by court clerks for filings of actions for the dissolution of marriage. The fee is authorized by Section 452.552, RSMo. Disposition of the fee is to the Domestic Relations Resolution Fund.

# **Drug Test Lab Surcharge**

This is a surcharge assessed in all criminal cases for any violation of Chapter 195, RSMo, in which a crime laboratory makes analysis of a controlled substance. No surcharges are assessed when the costs are waived or are to be paid by the state or when a criminal proceeding or the defendant has been dismissed by the court. Disposition of the surcharge is to the State Forensic Laboratory Fund.

# **Head Injury Fee**

This is a \$2 surcharge collected by court clerks in all criminal cases. This fee is authorized by Section 403.028, RSMo. Disposition of the fee is to the Head Injury Fund.

# **Independent Living Center Fee**

This is a fee collected by the courts from persons convicted of or who plead guilty to a drug-related offense or an intoxication-related traffic offense. The fee is authorized by Section 488.5332, RSMo. Disposition of the fee is to the Independent Living Center Fund.

# **Merchant License Fee**

This is a fee for the issuance of a license to conduct business as a merchant. The fee is authorized by Section 150.150, RSMo. Disposition of the fee is to the General Fund.

See next two pages for descriptions of additional fee types, a table of fee collections, and a graph comparing 5 years of collections.

# **Fees Administered**

# COURT AND COUNTY CLERK AND RECORDER FEES (continued)

# Missouri CASA (Court Appointed Special Advocate) Fee

This is an additional surcharge collected by associate and circuit courts for each domestic relations petition filed. The fee is authorized by Section 488.636, RSMo. Disposition of the fee is to the Missouri CASA Fund.

# **Motorcycle Safety Fee**

This is a fee collected by the courts from violators of Missouri laws or municipal or county ordinances. The fee is authorized by Section 302.137, RSMo. Disposition of the fee is to the Motorcycle Safety Trust Fund.

# **Prosecuting Attorney Fees**

This is a \$1 surcharge assessed in each criminal court proceeding filed in the state. The fee is authorized by Section 56.765, RSMo. Disposition of the fee is 50 percent to the Missouri Office of Prosecution Services Fund and 50 percent to the county treasurers.

# **Putative Father Registry Fee**

This is a fee collected by courts for a petition for adoption. The fee is authorized by Section 453.020 RSMo. Disposition of the fee is to the Putative Father Registry Fund.

Fee Туре	Rate	FY09 Amount Collected	Percent Increase/ Decrease from FY08		
Assoc/Probate	Variable	\$3,049,594	-16.9 %		
Circuit Clerk	Variable	10,562,592	7.9		
Court Automation	\$7.00	5,867,490	3.3		
Crime Victims'	Variable	11,450,529	0.0		
Deputy Sheriff	10.00	1,878,287	100.0		
DNA Profiling	15.00/30.00	1,460,331	-1.2		
Domestic Relations	3.00	228,127	0.7		
Drug Test Lab	Variable	382,616	10.3		
Head Injury	2.00	765,206	3.4		
Indep. Living Center	0.50	383,481	3.2		
Merchant License	5.00	7,081	-3.7		
Missouri CASA	2.00	80,570	-1.5		
Motorcycle	2.75 to 20.00	382,695	3.5		
Pros. Attorney	0.50	666,682	-8.1		
Putative Father	50.00	119,494	0.0		
Recorders	Variable	9,580,904	-10.6		
School Building	Variable	1,109,761	-19.2		
Spinal Cord Injury	2.00	766,269	3.4		
Total Collections		\$48,741,709	1.8 %		

See next page for descriptions of additional fee types.

# COURT AND COUNTY CLERK AND RECORDER FEES (continued)

# **Recorders Fees**

These are fees collected from county recorders of deeds throughout the state. These fees are deposited into the following funds:

The Children's Trust Fund receives fees charged by county recorders of deeds for the issuance of marriage licenses. The fee is authorized by Section 451.151, RSMo.

The Local Records Preservation Fund receives 25 percent of a \$4 fee charged by county recorders of deeds for the recording of any document. The fee is authorized by Section 59.319, RSMo.

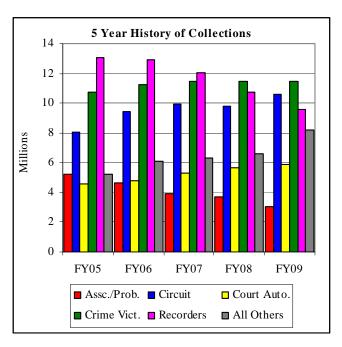
The State Land Survey Program Fund receives 25 percent of a \$4 fee charged by county recorders of deeds for the recording of any document. The fee is authorized by Section 59.319, RSMo.

The Missouri Housing Trust Fund receives an additional \$3 fee for the recording of any document. The fee is authorized by Section 59.319, RSMo.

The County and Other Miscellaneous Non-State Fund receives \$2 of an additional \$5 fee charged by county recorders of deeds for the recording of any document and disburses the funds to qualifying counties. The collecting county retains \$3 of this fee. The fee is authorized by Section 59.800, RSMo.

# **School Building Revolving Forfeitures**

As authorized by Section 166.131, RSMo, the School Building Revolving Fund receives proceeds from forfeitures of bonds posted for breach of penal laws. The county treasurers hold the forfeiture proceeds and



annually transmit them to the Missouri Department of Revenue.

# **Spinal Cord Injury Fee**

This is a \$2 surcharge assessed in all criminal cases involving violation of any county ordinance or any violation of criminal or traffic laws of this state. The fee is authorized by Section 304.027, RSMo. Disposition of the fee is to the Spinal Cord Injury Fund.

# **DRIVER LICENSE FEES**

# Commercial Driver License (CDL) Road/Written Test Fee

This is a fee imposed on applicants for a commercial driver license for administration of the road and written tests. The fee is authorized by Section 302.720, RSMo. Disposition of the fee is to the State Highways and Transportation Department Fund and the increased fee to the State Road Fund (75 percent) and the agency fund Fuel Tax and Bonds Non-State Fund (25 percent), which distributes its portion to the cities and counties.

# Driver License Issuance and Renewal Fees

This is a fee imposed every three years or six years on operators of motor vehicles in the state of Missouri for the issuance of a driver license. The fee is authorized by Sections 302.177 and 302.735, RSMo. Disposition of the fee is to the State Highways and Transportation Department Fund and the increased fee to the State Road Fund (75 percent) and the agency fund Fuel Tax and Bonds Non-State Fund (25 percent), which distributes its portion to the cities and counties.

# Identification Card (ID) Fee

This is a fee charged for the issuance of a nondriver identification card. The fee is authorized by Section 302.181, RSMo. Disposition of the fee is to the General Fund.

		EXOO	Percent Increase/	
		FY09 Amount	Decrease	
<b>D</b>				
Fee Type	Rate*	Collected	from FY08	
CDL	\$25.00	\$859,430	-7.9 %	
Driver License				
Operator	7.50/15.00	12,186,092	23.3	
Chauffeur	15.00/30.00	2,404,605	27.0	
Commercial	20.00/40.00	2,485,626	12.2	
Motorcycle	7.50/15.00	1,500	-13.3	
ID Card	3.00/6.00	1,382,427	11.1	
Instruction Permit	Variable	241,756	0.0	
Organ Donor	1.00	147,719	11.7	
Processing	Variable	28,222	27.5	
Reinstatement	Variable	3,336,756	3.8	
Miscellaneous	Variable	188,195	1.9	
Total Collections		\$23,262,328	16.5 %	

\*Effective July 1, 2000, six year driver/non-driver licenses are available for specified age groups. Six-year rates are double the three-year rates.

# DRIVER LICENSE FEES (continued)

### **Instruction Permit Fee**

This is a fee imposed for the issuance of a temporary instruction permit or a restricted instruction permit. The fee is authorized by Sections 302.130, 302.140, and 302.720, RSMo. Disposition of the fee is to the State Highways and Transportation Department Fund and Motorcycle Safety Trust Fund and the increased fee to the State Road Fund (75 percent) and the agency fund Fuel Tax and Bonds Non-State Fund (25 percent), which distributes its portion to the cities and counties.

### **Organ Donor Contribution**

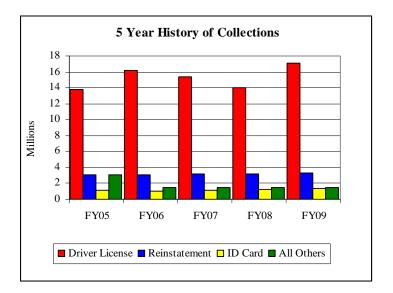
This is a voluntary contribution to promote the Organ Donor Program. Applicants for a driver license are given the opportunity to make a donation of \$1 at the time of issuance or renewal. The donation is authorized by Section 302.171, RSMo. Disposition of the contribution is to the Organ Donor Program Fund.

#### **Processing Fee**

This is a fee imposed for the issuance of licenses and other documents. This fee is authorized by Section 136.055, RSMo. Disposition of the fee is to the State Road Fund (75 percent) and the agency fund Fuel Tax and Bonds Non-State Fund (25 percent) which distributes its portion to the cities and counties.

# **Reinstatement Fee**

This is a fee imposed to have a license or privilege to operate a motor vehicle reinstated once it has been suspended or revoked. The fee is authorized by Section 302.304, RSMo. Disposition of the fee is to the State Road Fund and the increased fee to the State Road Fund (75



percent) and the agency fund Fuel Tax and Bonds Non-State Fund (25 percent), which distributes its portion to the cities and counties.

# **Miscellaneous Fees**

This includes donations to the Blindness Education, Screening, and Treatment Fund. It also includes such fees as document certification fees and fax fees. Disposition of the fees is to the State Highways and Transportation Department Fund and the increased fee to the State Road Fund (75 percent) and the agency fund Fuel Tax and Bonds Non-State Fund (25 percent), which distributes its portion to the cities and counties.

# **MARINE FEES**

# **Certificate of Title Fee**

This is a fee imposed for the issuance of a certificate of ownership on a watercraft or outboard motor. Citizens must obtain a certificate of ownership/title prior to the registration of a watercraft or outboard motor. A certificate of title application must be made within 60 days after the vessel or outboard motor is acquired or brought into the state. The fee is authorized by Sections 306.015 and 306.535, RSMo. Disposition of the fee is to the General Fund.

#### **Processing Fee**

This is a fee imposed for the issuance of licenses and other documents. This fee is authorized by Section 136.055, RSMo. Disposition of the fee is to the State Road Fund (75 percent) and the agency Fuel Tax and Bond Non-State Fund (25 percent), which distributes its portion to the cities and counties.

#### **Registration/Decal Fee**

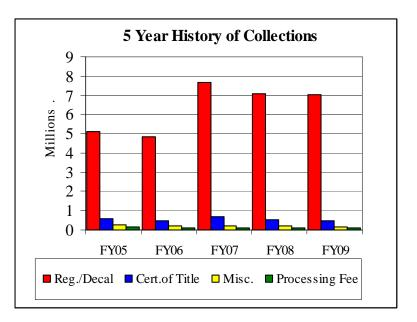
This is a fee imposed every third year on the owner of a watercraft to obtain its registration. There is a one time fee per owner of an outboard motor to obtain an outboard motor decal. The Motor Vehicle Bureau confirms the registration of a watercraft or outboard motor by issuing a decal. The fee is authorized by Sections 306.030 and 306.535, RSMo. Disposition of the first two million dollars collected annually is to the General Fund. Fees collected in excess of two million dollars are deposited to the Missouri Water Patrol Fund.

# **Miscellaneous Fees**

These are various fees, including title penalties and replacement decal fees. Disposition of the fees is to the General Fund.

		Percent		
		FY09	Increase/	
		Amount	Decrease	
Fee Type	Rate	Collected	from FY08	
Certificate of Title	Variable	\$487,019	-3.9 %	
Processing Fee*	Variable	87,961	7.2	
Reg./Decal	Variable	7,010,776	-0.9	
Miscellaneous	Variable	168,822	-16.4	
<b>Total Collections</b>		\$7,754,578	-1.4 %	

\*Processing Fee includes all-terrain vehicles and manufactured housing transactions, as a breakout is not available.



Percent

# **MOTOR VEHICLE FEES**

# **Alternative Fuel Decal Fee**

This is an annual fee imposed for the issuance of a decal, in lieu of tax, for motor vehicles that are passenger cars or commercial motor vehicles that are powered by liquefied petroleum gas, natural gas, or electricity. The fee is authorized by Section 142.869, RSMo. Disposition of the fee is to the State Road Fund (75 percent) and the agency fund, Fuel Tax and Bonds Non-State Fund (25 percent) which distributes its portion to the cities and counties.

### **Antiterrorism Contribution**

This is a fee imposed by the Missouri Office of Homeland Security to vehicle owners applying for a Fight Terrorism specialty plate. The fee is authorized by Section 301.3123, RSMo. Disposition of the fee is to the Antiterrorism Fund.

# Blindness Education, Screening, and Treatment Contribution

This is a voluntary contribution to promote a blindness education, screening, and treatment program. Applicants registering a motor vehicle or trailer, or obtaining a driver license may contribute \$1 at the time of issuance or renewal. The donation is authorized by Section 301.020 and 302.171, RSMo. Disposition of the contribution is to the Blindness Education, Screening, and Treatment Program Fund established in Section 192.935, RSMo.

# **Certificate of Title Fee**

This is a fee imposed for the issuance of a certificate of ownership on any motor vehicle or trailer. Citizens must obtain a certificate of ownership/title prior to the registration of a vehicle or trailer. The fee is authorized by Section 301.190, RSMo. Disposition of the fee is to the State Highways and Transportation Department Fund and the increased fee to the

		Percent		
		FY09	Increase/	
		Amount	Decrease	
Fee Type	Rate	Collected	from FY08	
Alt. Fuel Decal	Variable	\$96,902	-1.4 %	
Antiterrorism	\$15.00	3,507	-11.8	
Blindness Ed.	1.00	125,363	26.5	
Certificate of Title	8.50	15,279,749	-7.8	
Children's Trust	25.00	171,728	-17.6	
Duplicate Plate	8.50	245,226	26.3	
Grade Cross	0.25	1,388,299	13.0	
License Transfer	2.00	480,402	-24.4	
MV Trip Permit	Variable	1,064,003	-71.0	
Plate Reissuance	Variable	8,765,362	1,914.5	
Plate Reservation	15.00	2,399,805	-5.2	
Processing	Variable	2,131,104	-17.9	
Registration	Variable	154,153,159	1.0	
Renewal Penalty	5.00	2,219,425	-6.5	
Specialty Plate	5,000.00	15,026	-24.3	
Title Penalty	Variable	15,427,298	-13.0	
World War II	10.00	24,196	-2.3	
Misc.	Variable	1,391,865	-52.1	
Total Collections		\$205,382,419	0.7 %	

State Road Fund (75 percent) and the agency fund, Fuel Tax and Bonds Non-State Fund (25 percent) which distributes its portion to the cities and counties.

See next two pages for descriptions of additional fee types and a graph comparing 5 years of collections.

# **MOTOR VEHICLE FEES** (continued)

# **Children's Trust Contribution**

This is a fee imposed by the Children's Trust Fund Board to vehicle owners applying for a Children's Trust Fund specialty plate. The fee is authorized by Section 301.463, RSMo. Disposition of the fee is to the Children's Trust Fund.

# **Duplicate Plate Fee**

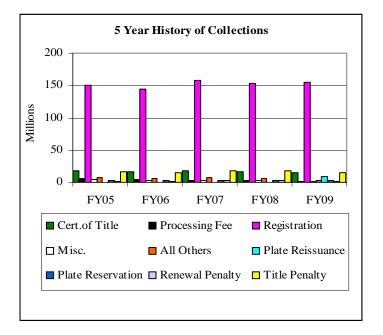
This is a fee imposed for the issuance of a duplicate number plate in the event of the loss or destruction of such a plate. The fee is authorized by Section 301.300, RSMo. Disposition of the original fee is to the State Highways and Transportation Department Fund and the increased fee to the State Road Fund (75 percent) and the agency fund, Fuel Tax and Bonds Non-State Fund (25 percent) which distributes its portion to the cities and counties.

# **Grade Crossing Safety Fee**

This is a fee imposed on owners of motor vehicles upon registration or renewal of a motor vehicle and annually upon owners of railroad rolling stock and flanged wheel equipment or private cars. The fee is authorized by Section 389.612, RSMo. Disposition of the fee is to the State Highways and Transportation Department Fund Grade Crossing Safety Account.

# License Transfer Fee

This is a \$2 fee imposed on owners of motor vehicles when transferring registration from one motor vehicle to another. This fee is authorized by 301.140, RSMo. Disposition of the fee is to the State Highways and Transportation Department Fund.



# **Motor Vehicle Trip Permit Fee**

This is a fee imposed for the issuance of a temporary permit allowing a citizen to operate a vehicle for a specific period of time or for a specific purpose. Types of temporary permits include nonresident, maintenance, driveaway, and intransit. The fee is authorized by Sections 301.170 to 301.177, RSMo. Disposition of the original fee is to the State Highways and Transportation Department Fund and the increased fee to the State Road Fund (75 percent) and the agency fund, Fuel Tax and Bonds Non-State Fund (25 percent) which distributes its portion to the cities and counties.

# **Plate Reissuance Fee**

This is a fee imposed for the replacement of license plates. The fee is authorized by Section 301.130, RSMo. Disposition of the extra fee for the new design replacement and the original fee is to the State Highways and Transportation Department Fund and the increased fee to the State Road Fund (75 percent) and the agency fund, Fuel Tax and Bonds Non-State Fund (25 percent) which distributes its portion to the cities and counties.

# **MOTOR VEHICLE FEES** (continued)

# **Plate Reservation Fee**

This is a \$15 fee for the application and issuance of personalized license plates. This fee is authorized by Section 301.144, RSMo. Disposition of the original fee is to the State Highways and Transportation Department Fund and the increased fee to the State Road Fund (75 percent) and the agency fund, Fuel Tax and Bonds Non-State Fund (25 percent) which distributes its portion to the cities and counties.

# **Processing Fee**

This is a fee imposed for the issuance of registrations, titles, and other documents. This fee is authorized by Section 136.055, RSMo. Disposition of the fee is to the State Road Fund (75 percent) and the agency fund, Fuel Tax and Bonds Non-State Fund (25 percent) which distributes its portion to the cities and counties.

# **Registration Fee**

This is a one or two year fee imposed for the registration of motor vehicles. The fee is variable based upon the gross weight of property carrying commercial vehicles, horsepower of motor vehicles other than commercial, or seating capacity for passenger-carrying commercial motor vehicles. The fee is authorized by Sections 301.040 to 301.090, RSMo. Disposition of the original fee is to the State Highways and Transportation Department Fund and the increased fee to the State Road Fund (75 percent) and the agency fund, Fuel Tax and Bonds Non-State Fund (25 percent) which distributes its portion to the cities and counties.

# **Renewal Penalty Fee**

This is a penalty fee of \$5 and is to be paid on all delinquent registrations. This fee is authorized by Section 301.050, RSMo. Disposition of the original fee is to State Highways and Transportation Department Fund and the increased fee to the State Road Fund (75 percent) and the agency fund, Fuel Tax and Bonds Non-State Fund (25 percent) which distributes its portion to the cities and counties.

# **Specialty Plate**

This is a fee the Department of Revenue collects from organizations submitting an application to establish a specialty plate. The fee is authorized by Section 301.3150, RSMo. Disposition of the fee is to the Department of Revenue Specialty Plate Fund.

# **Title Penalty Fee**

This is a penalty fee of \$25 for every 30 days in which an application for the certificate of title is not made for motor vehicles or trailers. The fee is not to exceed \$200. This fee is authorized by Section 301.190, RSMo. Disposition of the fee is to the State Highways and Transportation Department Fund.

# World War II Memorial Contribution

This is a voluntary contribution to promote the World War II Memorial Trust Fund. Applicants for a military license plate are given the opportunity to make a donation of \$10 at the time of issuance or renewal. The donation is authorized by Section 301.3031, RSMo. Disposition of the contribution is to the World War II Memorial Trust Fund.

# **Miscellaneous Fees**

These are fees imposed for various services performed by the Motor Vehicle Bureau. Disposition of the fees is to the State Highways and Transportation Department Fund and any increased fees to the State Road Fund (75 percent) and the agency fund, Fuel Tax and Bonds Non-State Fund (25 percent) which distributes its portion to the cities and counties.

# **OTHER FEES**

# **Battery Fee**

This is a fee charged on the purchase of leadacid batteries. The fee is authorized by Section 260.262, RSMo. Disposition of the fee is 96 percent to the Hazardous Waste Fund and 4 percent to the General Fund.

# Boll Weevil Suppression and Eradication Fee

This is an assessment on cotton growers by the Missouri Department of Agriculture. The fee is authorized by Section 263.537, RSMo. Disposition of the fee is 99 percent to the Missouri Cotton Growers Organization and 1 percent to the Boll Weevil Suppression and Eradication Fund.

### **Criminal Records Check Fee**

This is a fee the Department of Revenue collects on behalf of the Missouri State Highway Patrol's central repository for criminal records checks and fingerprint searches. This fee is authorized by Section 43.540, RSMo. Disposition of the fee is to the Criminal Record System Fund.

#### **Gaming Admission Fee**

This is a fee charged to excursion boat licensees for each person embarking on an excursion gambling boat. The fee is authorized by Section 313.820, RSMo. Disposition of the fee is 50 percent to the Gaming Commission Fund and 50 percent to the home dock cities and counties.

#### **Motor Vehicle Commission Fee**

This is a fee for the issuance of a license to manufacturers, motor vehicle dealers, and boat dealers. The fee is authorized by Section 301.553, RSMo. Disposition of the fee is to the Motor Vehicle Commission Fund.

		FY09	Percent Increase/	
		Amount	Decrease	
Fee Type	Rate	Collected	from FY08	
Battery	\$0.50	\$717,894	-10.5 %	
Boll Weevil	Variable	1,561,300	-67.1	
Criminal				
Record Check	Variable	93,123	-14.1	
	, and the	>5,120	1	
Gaming	2.00	104,464,700	3.5	
N // N /				
MV Commission	Variable	967,127	-5.7	
Commission	v al laule	907,127	-3.7	
Petroleum	Variable	2,421,394	-4.3	
	** • • •		<b>T</b> 0 <b>0</b>	
Publication	Variable	3,059,683	58.3	
Rural Electric	10.00	480	-2.0	
Storage Tank	100.00	15,360,359	-34.9	
Tire	0.50	2,172,737	-5.0	
Tobacco	100.00	27,210	5.0	
Total				
Collections		\$130,846,007	-5.1 %	

# **Petroleum Inspection Fee**

This is a fee imposed on all fuel imported into this state or removed from terminals in this state. The funds are used for the inspection of motor fuels. The fee is authorized by Section 414.082, RSMo. Disposition of the fee is to the Petroleum Inspection Fund.

See next page for additional fee types and a graph comparing 5 years of collections.

# **OTHER FEES** (continued)

# **Publication/Record Search Fee**

This is a fee charged for the issuance of state publications or providing access to or furnishing copies of a public record. The fee is authorized by Section 181.100, RSMo. Disposition of the fee is to the Department of Revenue Information Fund.

# **Rural Electric Cooperative Fee**

This is an annual fee imposed on rural electric cooperatives for transacting business in this state. The fee is authorized by Section 394.260, RSMo. Disposition of the fee is to the General Fund.

# **Storage Tank Fee**

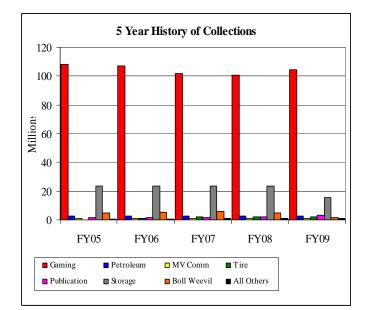
This is a surcharge on all petroleum products. The fee is authorized by Section 319.129, RSMo. Disposition of the fee is to the Petroleum Storage Tank Insurance Fund.

# **Tire Fee**

This is a fee charged for the purchase of each new tire. The fee is authorized by Section 260.273, RSMo. Disposition of the fee is 96 percent to the Solid Waste Management Fund and 4 percent to the General Fund. The tire fee expired January 1, 2004, and was reinstated by the General Assembly effective October 1, 2005.

# **Tobacco License Fee**

This is an annual license fee collected from wholesalers of cigarettes or tobacco products as a condition of operating such business. The fee is authorized by Section 149.035, RSMo. Disposition of the fee is to the State School Moneys Fund.



#### DEPARTMENT OF REVENUE DRIVER LICENSE TRANSACTIONS FOR THE LAST FIVE FISCAL YEARS (2005 - 2009)

	Fiscal Year				
	2009	2008	2007	2006	2005
Licenses Issued					
Operator	1,079,742	907,509	1,007,236	1,028,516	922,434
Chauffeur	94,145	74,560	75,002	87,906	71,936
Commercial	71,327	63,781	65,923	77,922	63,176
Motorcycle	128	138	164	159	123
Identification Cards	235,482	208,713	195,986	167,325	195,203
Instruction Permits	184,915	175,352	167,670	163,263	169,412
Organ Donor	79,909	73,895	97,998	86,659	114,252
Record Searches	906,207	873,904	857,530	801,508	850,456
Reinstatements	91,308	88,731	85,780	82,572	84,661
Miscellaneous					
License Applications	35,555	66,900	72,414	68,782	61,929
School Bus Permits (a)					6,451
Certified Records	3,959	4,957	5,702	5,454	4,487
Address Changes	27,781	25,093	24,905	22,397	28,521
Branch Processing Fees (b)	6,107	4,846	4,593	4,002	357,036
Other	220,198	206,000	221,351	216,817	265,178
Total Driver License					
Transactions	3,036,763	2,774,379	2,882,254	2,813,282	3,195,255
Percent Increase/Decrease					
from Prior Year	9.46%	-3.74%	2.45%	-11.95%	4.40%

(a) The Missouri Department of Revenue discontinued issuing school bus permits in Fiscal Year 2006.

A school bus endorsement is added to the driver license after proper testing per Section 302.272, RSMo.

(b) Branch Processing Fees decreased due to the conversion of state-run branch offices to contract agent offices.

#### DEPARTMENT OF REVENUE MOTOR VEHICLE TRANSACTIONS FOR THE LAST FIVE FISCAL YEARS (2005 - 2009)

	Fiscal Year				
	2009	2008	2007	2006	2005
Vehicle Registration					
Passenger	4,220,052	3,355,207	3,464,180	3,143,832	3,336,448
Trucks	1,424,935	1,416,886	1,485,238	1,376,292	1,446,183
Buses	13,578	12,520	13,139	11,906	12,315
Motorcycles	153,596	140,063	142,718	110,349	112,524
Trailers	333,641	326,600	359,972	329,307	333,409
Recreational Vehicles	18,264	18,202	21,301	18,449	21,674
Replacement Plates/Tabs	62,301	75,346	81,953	73,026	85,064
Miscellaneous	215	1,020	9,094	16,755	17,001
Titles					
Original	1,495,048	1,638,160	1,809,046	1,525,432	1,703,780
Lienholder	543,266	645,800	650,127	631,518	743,073
Duplicate	121,094	128,303	130,280	106,149	106,005
Salvage	49,986	48,522	67,052	60,765	67,820
Repossessed	54,352	54,435	50,105	47,546	43,904
Quick Title Fee	117,705	133,077	228,963	315,310	308,766
Miscellaneous	15,023	16,578	19,838	18,891	21,927
Temporary Permits		431,107	537,519	546,496	555,668
Miscellaneous					
License Transfers	240,788	320,247	366,488	303,844	366,689
Code L	42	57	162	450	15,025
Plate Reservations	161,338	169,869	175,630	160,794	171,059
Dealer Plates	72,288	75,197	81,414	81,500	81,743
Record Searches	63,639	73,494	12,986	19,028	45,203
Penalty Fees	660,815	723,215	744,335	623,016	633,293
Disabled Placards	108,694	271,390	235,159	206,652	555,663
Internet Record Search /Inquiry					
Fees	348,921	428,000	401,585	380,764	246,953
Branch Processing Fees (a)	827,260	982,282	982,905	922,357	2,136,564
Reissuance Fee	6,305,662				
Other		493,663	118,895	275,607	81,466
Total Motor Vehicle					
Transactions -	17,412,503	11,979,240	12,190,084	11,306,035	13,249,219
Percent Increase/Decrease					
from Prior Year	45.36%	-1.73%	7.82%	-14.67%	2.66%

(a) Branch Processing Fees decreased due to the conversion of state-run branch offices to contract agent offices.

#### DEPARTMENT OF REVENUE MARINE TRANSACTIONS FOR THE LAST FIVE FISCAL YEARS (2005 - 2009)

		Fis	cal Year		
	2009	2008	2007	2006	2005
Marine Titles					
Watercraft Original Title	67,358	62,857	60,522	41,075	51,371
Watercraft Duplicate Title	294	1,046	2,985	2,713	2,805
Outboard Motor Original Title	2,061	7,822	32,376	27,427	32,792
Outboard Motor Duplicate Title	110	488	1,400	1,278	1,388
Other	3,662	2,976	4,328	4,579	4,794
Marine Registrations					
Watercraft/Motorboat Decals	106,918	102,745	133,985	89,043	115,162
Outboard Motor Decals	19,822	21,887	30,465	22,759	27,801
Documented Vessels	2,588	6,883	4,931	5,552	5,246
Miscellaneous					
Replacement Decals	2,189	2,639	2,160	1,134	1,565
Dealer Registrations	25	2,459	3,070	3,151	3,226
Watercraft Numbers	8,045	10,650	17,783	14,294	18,512
Title Penalties	6,766	8,070	7,048	5,216	5,853
Boat Identification Plates	251	290	435	404	607
Other	1,164	1,070	246	197	203
Total Marine Transactions	221,253	231,882	301,734	218,822	271,325
Percent Increase/Decrease					
from Prior Year	-4.58%	-23.15%	37.89%	-19.35%	0.21%

#### DEPARTMENT OF REVENUE ALL-TERRAIN VEHICLE TRANSACTIONS FOR THE LAST FIVE FISCAL YEARS (2005 - 2009)

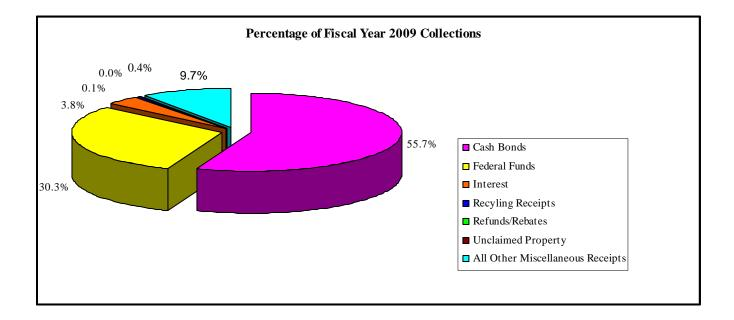
		Fi	scal Year		
	2009	2008	2007	2006	2005
Titles	20,112	23,956	28,546	23,952	27,210
Registration/Decals	30,105	35,308	39,962	31,479	34,914
Miscellaneous	4,838	7,405	8,398	6,509	7,651
Total All-Terrain Vehicle Transactions	55,055	66,669	76,906	61,940	69,775
Percent Increase/Decrease from Prior Year	-17.42%	-13.31%	24.16%	-11.23%	0.62%

### **Other Receipts**

## SUMMARY OF OTHER RECEIPTS

	FY09 Amount Collected	FY08 Amount Collected	Percent Increase/ Decrease
Cash Bonds	\$7,110,689	\$7,677,780	-7.4 %
Federal Funds	3,860,595	4,948,838	-22.0
Interest	484,862	1,238,391	-60.8
Recyling Receipts	10,910	17,361	-37.2
Refunds/Rebates	5,312	25,758	-79.4
Unclaimed Property	46,667	143,149	-67.4
All Other Miscellaneous Receipts	1,236,372	1,900,896	-35.0
Total Other Receipts	\$12,755,407	\$15,952,173	-20.0 %

All Other Miscellaneous Receipts includes cancelled checks of \$1.2 million and \$1.8 million in Fiscal Years 2009 and 2008 respectively.



**Missouri Department of Revenue** 

## Non-State Funds Schedule Fiscal Year Ended June 30, 2009

This statement provides fiscal year Department of Revenue non-state collection and distribution amounts by fund.



#### DEPARTMENT OF REVENUE NON-STATE FUNDS FINANCIAL SCHEDULE CASH BASIS FISCAL YEAR 2009

Description		Bankruptcy Clearing	Cigarette and Tobacco Tax and Bond	Compliance Clearing	County and Other Miscellaneous	Dept of Agriculture Non-State	Family Support Trust	Financial Institution Tax
Collections								
Collections	\$	1,905,131	18,382,489	32,461,913	6,342,307	16,047,539	2,305,008,160	24,588,671
Interest	_	274	4,694	69,476	114,772	4,248	19,857	339,200
Total Collections	\$	1,905,405	18,387,183	32,531,389	6,457,079	16,051,787	2,305,028,017	24,927,871
Disbursements								
Political Subdivisions	\$		6,071,896		6,226,330	15,757,340		22,931,705
General Revenue		1,419,358	61,332	11,837,028	37,802			8,259,089
Other State Funds			12,243,903		22,454	15,612		
Refunds to Taxpayers			81,319		89,811	122,963		1,325,322
Transfers to Other Non-State Funds Protested Taxes and Interest		532,352		19,703,615				
Other Entities	_						2,307,229,167	
Total Disbursements	\$	1,951,710	18,458,450	31,540,643	6,376,397	15,895,915	2,307,229,167	32,516,116
Collections Over (Under) Disbursements	\$	(46,305)	(71,267)	990,746	80,682	155,872	(2,201,150)	(7,588,245)
Beginning Balance July 1, 2008	-	63,470	843,286	9,535,907	15,199,093	837,240	13,780,918	47,927,222
Ending Total Assets	\$	17,165	772,019	10,526,653	15,279,775	993,112	11,579,768	40,338,977

#### DEPARTMENT OF REVENUE NON-STATE FUNDS FINANCIAL SCHEDULE CASH BASIS FISCAL YEAR 2009

Description		Motor Fuel Tax and Bond	Motor Vehicle Local Sales Tax	Riverboat Gaming Taxes and Fees	Sales and Use Non-State Tax	Total
Collections						
Collections	\$	240,741,362	720,940,040	455,656,615	2,269,502,430	2,404,736,210
Interest	_	56,936	14,579	41,121	877,584	552,521
Total Collections	\$	240,798,298	720,954,619	455,697,736	2,270,380,014	2,405,288,731
Disbursements						
Political Subdivisions	\$	241,142,619		87,361,177	2,270,286,707	50,987,271
General Revenue			13,826,523		22,932,190	21,614,609
Other State Funds		249,965	461,064,135	368,315,875		12,281,969
Refunds to Taxpayers		7,146	1,361,895			1,619,415
Transfers to Other Non-State Funds			231,434,233			20,235,967
Protested Taxes and Interest					386,078	0
Other Entities	_					2,307,229,167
Total Disbursements	\$	241,399,730	707,686,786	455,677,052	2,293,604,975	2,413,968,398
Collections Over (Under) Disbursements	\$	(601,432)	13,267,833	20,684	(23,224,961)	(8,679,667)
Beginning Balance July 1, 2008	_	21,078,549	3,386,793	6,651,153	235,647,204	88,187,136
Ending Total Assets	\$ _	20,477,117	16,654,626	6,671,837	212,422,243	79,507,469

The MoDOT Non-State Fund is included in the Non-Appropriated Funds Sources and Application on page 106.

**Missouri Department of Revenue** 

# Tax and Fee Distribution -Counties

Fiscal Year Ended June 30, 2009

This schedule provides fiscal year data on the various tax and fee distributions made by the Department of Revenue to counties throughout the state of Missouri.



County	Cigarette Tax (a,j)	County Private Car Tax (b,j)	County Stock Insurance Tax (c,j)	Financial Institutions Tax (d,j)	Fuel Tax and Fee (e,j)	Local Sales Tax (f,g,j)	Local Option Use Tax (f,h,j)	Statutory County Recorders Fee (i,j)	Total (Memorandum Only)
Adair County \$		9,081		124,120	581,009	2,561,154		45,070	3,320,434
Andrew County		9,240		17,474	641,571	1,604,068	118,319	- ,	2,390,672
Atchison County		21,918		22,169	537,885	1,128,185	336,658		2,046,815
Audrain County		72,275		56,586	778,605	4,281,328		41,035	5,229,829
Barry County		34,251		72,902	1,161,010	4,542,279			5,810,442
Barton County		56,957		5,250	634,100	1,018,191		49,609	1,764,107
Bates County		57,941		15,817	848,270	1,354,773	134,816	43,723	2,455,340
Benton County		18,702		2,823	711,554	2,197,535	84,948		3,015,562
Bollinger County				4,834	506,898	940,861		47,350	1,499,943
Boone County		15,991	12,016	192,111	1,520,513	30,059,385			31,800,016
Buchanan County		31,531		239,340	567,081	13,529,407		13,687	14,381,046
Butler County		40,966		47,006	1,139,276	5,705,467		32,869	6,965,584
Caldwell County		40,550		18,595	523,108	794,715	99,972	49,507	1,526,447
Callaway County		14,618		24,562	1,462,734	3,337,630		28,531	4,868,075
Camden County		3,632		16,255	2,508,467	9,573,739			12,102,093
Cape Girardeau County		51,872		163,794	873,927	12,458,681		7,060	13,555,334
Carroll County		84,714		71,567	761,719	818,246	206,447		1,942,693
Carter County				98,148	288,665	423,057		50,413	860,283
Cass County		65,755		149,126	1,279,810	12,561,584	503,577		14,559,852
Cedar County				20,271	556,309	931,555		46,216	1,554,351
Chariton County		47,230		27,223	680,530	960,689	169,157		1,884,829
Christian County		6,981		96,273	1,251,022	8,996,491			10,350,767
Clark County		27,535		38,877	470,643	794,688			1,331,743
Clay County		103,328		715,212	804,853	24,192,977	3,047,659		28,864,029
Clinton County				62,890	624,467	968,216	143,049		1,798,622
Cole County		39,495	813,279	87,430	1,030,362	10,554,872	789,527	13,189	13,328,154
Cooper County		35,119		20,682	518,782	2,716,669			3,291,252
Crawford County		54,805		19,796	632,429	3,054,041		38,917	3,799,988
Dade County		26,065		5,942	509,389	719,844	61,588	50,395	1,373,223
Dallas County				38,771	622,902	2,309,188		43,315	3,014,176

See page 39 for an explanation of footnote references.

County		Cigarette Tax (a,j)	County Private Car Tax (b,j)	County Stock Insurance Tax (c,j)	Financial Institutions Tax (d,j)	Fuel Tax and Fee (e,j)	Local Sales Tax (f,g,j)	Local Option Use Tax (f,h,j)	Statutory County Recorders Fee (i,j)	Total (Memorandum Only)
(continued from previous	s page)									
Daviess County	\$		9,285		22,003	548,852	714,103	53,575	48,169	1,395,987
DeKalb County Dent County					18,215 32,862	535,949 597,635	1,280,162 1,478,200		45,403	1,834,326 2,154,100
Douglas County					12,872	631,749	878,120		45,405	1,522,741
Dunklin County			15,300		43,282	776,615	2,757,178		39,907	3,632,282
Franklin County			108,201		143,733	2,183,663	15,833,426			18,269,023
Gasconade County			29,927		24,892	516,310	2,200,401			2,771,530
Gentry County			- ,		21,173	481,230	479,819	29,072		1,011,294
Greene County			80,134	75,120	414,241	3,220,436	55,016,763			58,806,694
Grundy County			36,333		7,953	415,860	1,361,166			1,821,312
Harrison County					172	700,487	1,340,954	52,544		2,094,157
Henry County			20,740		17,303	720,754	1,790,474	113,458	41,098	2,703,827
Hickory County					20,723	426,215	788,525			1,235,463
Holt County			41,586		21,183	432,372	843,256	107,553		1,445,950
Howard County			12,580		13,485	361,116	1,328,903			1,716,084
Howell County			37,431		58,257	1,066,959	3,431,074			4,593,721
Iron County			38,193		5,556	366,203	928,049			1,338,001
Jackson County		2,484,185	137,827	74,326	4,391,573	994,633	94,457,559			102,540,103
Jasper County			81,170		133,901	1,282,602	15,152,513			16,650,186
Jefferson County			62,557		275,564	3,670,377	32,012,703			36,021,201
Johnson County			59,748		39,793	1,268,739	6,383,690	433,135	27,358	8,212,463
Knox County			15,619		52,359	435,605	518,894		52,081	1,074,558
Laclede County			31,655		52,776	767,568	3,667,547		33,178	4,552,724
Lafayette County			68,191		267,261	820,512	3,737,789	306,195	35,911	5,235,859
Lawrence County			51,925		59,672	959,308	3,788,946	346,398	33,022	5,239,271
Lewis County			19,154		38,343	430,132	1,274,589	194,367	49,780	2,006,365
Lincoln County			18,534		67,288	1,051,458	7,263,926		17,200	8,418,406
Linn County			30,485		24,323	578,842	1,187,125	86,075	47,524	1,954,374
Livingston County			32,018		26,026	524,837	1,474,929	109,240	47,773	2,214,823
Macon County			62,211		50,224	756,604	1,773,164			2,642,203

See page 39 for an explanation of footnote references.

County		Cigarette Tax (a,j)	County Private Car Tax (b,j)	County Stock Insurance Tax (c,j)	Financial Institutions Tax (d,j)	Fuel Tax and Fee (e,j)	Local Sales Tax (f,g,j)	Local Option Use Tax (f,h,j)	Statutory County Recorders Fee (i,j)	Total (Memorandum Only)
(continued from previous	page)									
Madison County	\$				4,868	313,374	1,467,984		47,050	1,833,276
Maries County			7,513		2,587	397,004	705,550	38,124		1,150,778
Marion County			46,202		42,868	494,161	4,033,111	466,042	39,967	5,122,351
McDonald County			18,578		14,445	700,248	4,615,158		42,925	5,391,354
Mercer County			19,136		2,296	368,720	592,632			982,784
Miller County			19,057		19,122	806,984	3,175,062	169,074		4,189,299
Mississippi County					1,811	359,581	1,616,827		48,004	2,026,223
Moniteau County			34,162		2,331	486,512	1,445,297			1,968,302
Monroe County			40,426		11,902	580,344	526,624	40,426	48,481	1,248,203
Montgomery County			23,416		7,388	546,696	1,568,929		46,861	2,193,290
Morgan County			29,405		8,456	1,200,035	2,112,730			3,350,626
New Madrid County			56,807		23,428	756,986	2,886,855		45,511	3,769,587
Newton County			58,242		82,844	1,073,538	5,678,753		22,210	6,915,587
Nodaway County					64,662	1,006,837	2,123,482	140,445	45,490	3,380,916
Oregon County			12,651		58,945	459,513	829,180			1,360,289
Osage County			44,900		2,667	520,215	1,676,821			2,244,603
Ozark County					32,362	636,533	802,564			1,471,459
Pemiscot County			31,708		26,246	542,524	1,695,229		46,738	2,342,445
Perry County			31,256		39,288	544,673	3,372,039		41,722	4,028,978
Pettis County			27,252		82,544	1,053,183	5,274,768	407,434	32,932	6,878,113
Phelps County			28,067		53,663	804,434	4,233,240		33,439	5,152,843
Pike County			53,617		105,891	569,701	3,075,744		42,820	3,847,773
Platte County			34,880		187,803	1,198,854	19,750,756	4,945,715		26,118,008
Polk County					9,239	820,270	2,641,389		36,760	3,507,658
Pulaski County			29,343		56,540	721,970	2,897,472			3,705,325
Putnam County			13,289		18	468,745	729,652		51,052	1,262,756
Ralls County			24,886		39	490,746	1,749,285	260,846		2,525,802
Randolph County			54,149		63,253	677,610	2,527,487		40,597	3,363,096
Ray County			84,041		59,527	716,260	2,245,754	215,720	41,035	3,362,337
Reynolds County					24	641,879	251,416			893,319

See page 39 for an explanation of footnote references.

County		Cigarette Tax (a,j)	County Private Car Tax (b,j)	County Stock Insurance Tax (c,j)	Financial Institutions Tax (d,j)	Fuel Tax and Fee (e,j)	Local Sales Tax (f,g,j)	Local Option Use Tax (f,h,j)	Statutory County Recorders Fee (i,j)	Total (Memorandum Only)
(continued from previou	s page)									
Ripley County	\$				76,827	386,938	442,533		47,047	953,345
St. Charles County			53,547		394,654	3,991,926	72,660,409	6,437,687		83,538,223
St. Clair County			5,325		8,199	566,096	257,318		48,682	885,620
St. Francois County			34,286		78,331	741,379	8,264,296		14,230	9,132,522
St. Louis County		1,050,857	112,931	1,069,260	2,688,190	12,526,815	304,814,408			322,262,461
Ste. Genevieve County			44,979		32,145	646,539	2,396,319		41,341	3,161,323
Saline County			64,151		50,700	685,711	2,926,824		42,616	3,770,002
Schuyler County					3,710	267,136	433,798			704,644
Scotland County			9,028		25,853	420,552	513,143		51,703	1,020,279
Scott County			40,293		49,439	467,684	2,370,938		32,785	2,961,139
Shannon County					10	568,629	447,323			1,015,962
Shelby County			21,874		30,446	504,943	735,013	61,586	51,211	1,405,073
Stoddard County			58,703		28,903	987,880	2,577,720		37,627	3,690,833
Stone County			23,247		36,670	1,086,642	6,623,444	370,805		8,140,808
Sullivan County			15,947		2,855	464,090	1,027,705		51,043	1,561,640
Taney County			16,310		64,695	1,069,597	22,519,343			23,669,945
Texas County			15,575		21,090	872,462	2,822,294			3,731,421
Vernon County			84,661		39,000	888,562	1,827,458		42,415	2,882,096
Warren County			16,142		34,623	677,840	4,935,481			5,664,086
Washington County			41,356		15,841	526,544	3,498,280	201,662	39,613	4,323,296
Wayne County			28,651		11,451	510,465	883,073		46,843	1,480,483
Webster County			43,358		6,625	854,829	4,642,420		31,423	5,578,655
Worth County					13	186,461	230,292	12,467	53,674	482,907
Wright County	-		24,727		35,900	625,572	1,504,245	<u> </u>		2,190,444
TOTALS	\$	3,535,042	3,649,430	2,044,001	13,636,081	103,034,934	965,889,329	21,295,362	2,505,137	1,115,589,316

(a) "Tax Distribution Summary - Cities" schedule beginning on page 40 provides the cigarette tax distribution to cities within St. Louis County. See page 5 for a description of cigarette tax.

(b) See page 95 for a description of county private car tax.

(c) See page 96 for a description of county stock insurance.

(d) See page 96 for a description of financial institutions tax. County governments receive only part of the sums listed on this schedule.

(e) See pages 7, 22, and 25 for a description of fuel tax and fee. The fuel tax and fee amounts include motor fuel tax, vehicle sales tax, and vehicle/driver and motor fuel fees.

(f) St. Louis County receives the sales and use tax distributions for the cities and local political subdivisions within St. Louis County. The county is responsible for distributing the amounts to these entities.

(g) See page 11 for a description of local sales tax.

(h) See page 11 for a description of local option use tax.

(i) See page 95 and 96 for a description of Statutory County Recorders Fund.

(j) The total of tax distributions to counties, cities, and other political subdivisions shown on the respective summaries will not equal tax collections shown on pages 5 through 7 and 11, because of a one to 12 month lag in distributions, investment interest, a 1 to 2 percent collection fee, and vehicle/driver and motor fuel fees that are not included in the tax collections schedules. These fee collections are shown on pages 22, 23, and 25 through 27.

**Missouri Department of Revenue** 

## Tax and Fee Distribution - Cities Fiscal Year Ended June 30, 2009

This schedule provides fiscal year data on the various tax and fee distributions made by the Department of Revenue to cities throughout the state of Missouri.



City	Cigarette Tax (a,h)	County Private Car Tax (b,h)	Financial Inst. Tax (c,h)	Fuel Tax and Fee (d,h)	Local Sales Tax (e,h,i)	Local Option Use Tax (f,h,i)	Riverboat Gaming Taxes & Fees (g,h)	Total (Memorandum Only)
Adrian	\$			66,802	330,588			397,390
Advance	ψ			46,687	324,567	18,657		389,911
Agency				22,480	524,507	10,057		22,480
Airport Drive				23,343	286,279			309,622
Alba				22,067	12,898			34,965
Alba				22,007	12,090			54,705
Albany				72,694	301,359			374,053
Aldrich				2,815				2,815
Alexandria				6,230	18,376			24,606
Allendale				2,027	4,976			7,003
Allenville				3,903				3,903
Alma				14,974				14,974
Altamount				8,181				8,181
Altenburg				11,597				11,597
Alton				25,070	226,413			251,483
Amazonia				10,396				10,396
Amity				2,627				2,627
Amoret				7,919				7,919
Amsterdam				10,546	10,898			21,444
Anderson				69,655	290,121			359,776
Annada				1,801	290,121			1,801
7 miliada				1,001				1,001
Annapolis				11,634	60,046			71,680
Anniston				10,696				10,696
Appleton City				49,314	225,803			275,117
Arbela				1,501				1,501
Arbyrd				19,815	32,273			52,088
Arcadia				21,279	90,868			112,147
Archie				33,401	62,351			95,752
Arcola				1,689				1,689
Argyle				6,155	9,008			15,163
Arkoe				2,177				2,177

See page 71 for an explanation of footnote references.

Cite	Cigarette Tax	County Private Car Tax	Financial Inst. Tax	Fuel Tax and Fee	Local Sales Tax	Local Option Use Tax	Riverboat Gaming Taxes & Fees	Total (Memorandum
City (continued from previou	(a,h)	(b,h)	(c,h)	(d,h)	(e,h,i)	(f,h,i)	(g,h)	Only)
e	\$			10,771				10,771
Arnold				749,275	5,790,986			6,540,261
Arrow Point Village				4,991				4,991
Arrow Rock				2,965	17,249			20,214
Asbury				8,181	13,990			22,171
Ash Grove				53,667	164,554	10,159		228,380
Ashland				82,602	390,379			472,981
Atlanta				16,888	9,722			26,610
Augusta				8,181	57,434			65,615
Aurora				263,232	2,024,187	18,989		2,306,408
Auxvasse				33,814	97,772			131,586
Ava				113,376	1,026,498	33,240		1,173,114
Avilla				5,141	-,,	,		5,141
Avondale				19,853	27,551			47,404
Bagnell				3,227	11,889			15,116
Bakersfield				10,696	11,722			22,418
Baldwin Park				4,316	11,722			4,316
Ballwin	100,232			1,174,034	2,704,860			3,979,126
Baring	100,232			5,967	2,704,800			5,979,120
Barnard				9,645				9,645
_								_
Barnett				7,769				7,769
Bates City				9,195	94,487	14,466		118,148
Battlefield				89,508	129,764			219,272
Bell City				17,301	14,812			32,113
Bella Villa	2,201			25,783	40,043	6,498		74,525
Belle				50,440	252,149			302,589
Bellefontaine Neigh.	35,526			416,127	646,278			1,097,931
Bellerive	814			9,532	35,231			45,577
Bellflower				16,025	23,061			39,086
Bel-Nor	5,120			59,972	93,141	15,116		173,349

See page 71 for an explanation of footnote references.

City (continued from pr	Cigarette Tax (a,h) evious page)	County Private Car Tax (b,h)	Financial Inst. Tax (c,h)	Fuel Tax and Fee (d,h)	Local Sales Tax (e,h,i)	Local Option Use Tax (f,h,i)	Riverboat Gaming Taxes & Fees (g,h)	Total (Memorandum Only)
				115 666	105 200			521.040
Bel-Ridge Belton	\$ 9,875			115,666	406,308			531,849
Benton				815,515 27,471	6,948,527 41,925			7,764,042 69,396
Benton City				4,579	41,925			4,579
•				7,731	4,366			4,379
Berger				7,751	4,300			12,097
Berkeley	32,242			377,659	1,630,363			2,040,264
Bernie				66,690	167,058			233,748
Bertrand				27,772				27,772
Bethany				115,853	965,730			1,081,583
Bethel				4,541				4,541
	1 022			22 (20)	54.022			70 505
Beverly Hills	1,932			22,630	54,023			78,585
Bevier				27,134	87,077			114,211
Big Lake				4,766				4,766
Bigelow				1,426	<b>61 501</b>			1,426
Billings				40,945	61,701			102,646
Birch Tree				23,794	74,880			98,674
Birmingham				8,031	7,406			15,437
Bismarck				55,168	120,447			175,615
Blackburn				10,658	6,480			17,138
Black Jack	21,762			254,900	395,880	64,246		736,788
Blackwater				7,468	14,065			21,533
Blairstown				5,292	8,393			13,685
Bland				21,204	8,393 41,490			62,694
Blodgett				9,945	41,490			62,694 9,945
Bloomfield					127 550	14,657		
Bioomfield				73,257	137,559	14,657		225,473
Bloomsdale				15,725	79,414			95,139
Blue Eye				4,841	12,189			17,030
Blue Springs				1,804,416	9,135,510			10,939,926
Blythedale				8,744				8,744
Bogard				8,782				8,782
-								

See page 71 for an explanation of footnote references.

City	Cigarette Tax (a,h)	County Private Car Tax (b,h)	Financial Inst. Tax (c,h)	Fuel Tax and Fee (d,h)	Local Sales Tax (e,h,i)	Local Option Use Tax (f,h,i)	Riverboat Gaming Taxes & Fees (g,h)	Total (Memorandum Only)
(continued from previou		(0,11)	(0,11)	(u,i)	(0,11,1)	(1,11,1)	(5,11)	Unity)
Bolckow	\$			8,782				8,782
Bolivar				343,132	3,803,922			4,147,054
Bonne Terre				151,581	826,221			977,802
Boonville				307,817	1,487,245		4,007,130	5,802,192
Bosworth				14,336				14,336
Bourbon				50,590	241,215			291,805
Bowling Green				122,346	880,467			1,002,813
Bragg City				7,093				7,093
Brandsville				6,530				6,530
Branson				235,647	15,353,881			15,589,528
Branson West				15,312	1,633,550			1,648,862
Brashear				10,508	8,972			19,480
Braymer				34,152	51,359			85,511
Breckenridge				17,038	8,352			25,390
Breckenridge Hills	36,321			180,779	130,567	45,565		393,232
Brentwood	38,197			288,714	5,516,673			5,843,584
Bridgeton	49,823			583,583	6,079,816			6,713,222
Brimson				2,364				2,364
Bronaugh				9,195				9,195
Brookfield				178,978	1,260,933	66,130		1,506,041
Brooklyn Heights				4,691				4,691
Browning				11,897	8,301	1,224		21,422
Brownington				4,466	,	,		4,466
Brumley				3,828	3,858			7,686
Brunswick				34,715	130,548			165,263
Bucklin				19,665	32,819	2,439		54,923
Buckner				102,268	336,242	33,647		472,157
Buffalo				104,369	979,660	,		1,084,029
Bull Creek Village				8,444	10,519			18,963
Bunceton				13,060	8,641			21,701

See page 71 for an explanation of footnote references.

City	Cigarette Tax (a.h)	County Private Car Tax (b,h)	Financial Inst. Tax (c,h)	Fuel Tax and Fee (d.h)	Local Sales Tax (e,h,i)	Local Option Use Tax (f,h,i)	Riverboat Gaming Taxes & Fees (g,h)	Total (Memorandum Only)
(continued from previo	( ) )	(0,11)	(0,11)	(u,ii)	(e,11,1)	(1,11,1)	(g,1)	Olliy)
Bunker Burgess Burlington Junct.	\$			16,025 2,627 23,719	41,750			57,775 2,627 23,719
Butler Butterfield				157,961 14,899	1,328,779 3,939			1,486,740 18,838
Byrnes Mill Cabool Cainsville Cairo Caledonia				89,170 81,364 13,886 10,996 5,930	168,624 489,657 14,657			257,794 571,021 13,886 10,996 20,587
Calhoun California Callao Calverton Park Camden	4,236			18,427 150,305 10,921 49,614 7,844	29,994 694,288 4,886 77,054			48,421 844,593 15,807 130,904 7,844
Camden Point Camdenton Cameron Campbell Canalou				18,164 104,294 367,338 70,668 13,060	2,843,332 1,895,538 141,628			18,164 2,947,626 2,262,876 212,296 13,060
Canton Cape Girardeau Cardwell Carl Junction Carrollton				95,963 1,326,629 29,611 198,681 154,696	319,633 21,708,062 16,872 482,083 611,480			415,596 23,034,691 46,483 680,764 766,176
Carterville Carthage Caruthersville Carytown Cassville				69,429 475,423 253,699 8,144 108,460	132,553 4,037,803 776,494 1,668,913	7,776	1,668,175	209,758 4,513,226 2,698,368 8,144 1,777,373

See page 71 for an explanation of footnote references.

City	Cigarette Tax (a,h)	County Private Car Tax (b,h)	Financial Inst. Tax (c,h)	Fuel Tax and Fee (d,h)	Local Sales Tax (e,h,i)	Local Option Use Tax (f,h,i)	Riverboat Gaming Taxes & Fees (g,h)	Total (Memorandum Only)
(continued from previo		(0,11)	(0,11)	(u,ii)	(0,11,1)	(1,11,1)	(8,11)	Only)
Catron	\$			2,552				2,552
Cedar Hill Lakes				8,594				8,594
Center				24,169	57,382			81,551
Centertown				9,645	22,251			31,896
Centerview				9,345				9,345
Centerville				6,417	18,124			24,541
Centralia				141,636	665,900			807,536
Chaffee				114,240	256,407			370,647
Chain of Rocks				3,415				3,415
Chain-O-Lakes				4,766				4,766
Chamois				17,113	22,981			40,094
Champ	38			450				488
Charlack	4,585			53,705	83,408			141,698
Charleston				177,589	776,123			953,712
Chesterfield	149,956			1,756,453	11,211,637			13,118,046
Chilhowee				12,347	13,806			26,153
Chillicothe				336,564	3,978,274			4,314,838
Chula				7,431				7,431
Clarence				34,339	78,828			113,167
Clark				10,321				10,321
Clarksburg				14,073	5,110			19,183
Clarksdale				13,173				13,173
Clarkson Valley	8,571			100,391				108,962
Clarksville				18,389	31,181			49,570
Clarkton				49,914	57,737			107,651
Claycomo				47,550	367,861			415,411
Clayton	100,488			598,032	2,563,290			3,261,810
Clearmont				7,168				7,168
Cleveland				22,217	58,499			80,716
Clever				37,905	117,750			155,655

See page 71 for an explanation of footnote references.

City	Cigarette Tax (a,h)	County Private Car Tax (b,h)	Financial Inst. Tax (c,h)	Fuel Tax and Fee (d,h)	Local Sales Tax (e,h,i)	Local Option Use Tax (f,h,i)	Riverboat Gaming Taxes & Fees (g,h)	Total (Memorandum Only)
(continued from previ	ious page)							
Cliff Village	\$			1,238				1,238
Clifton Hill				4,654				4,654
Climax Springs				3,002	1,844			4,846
Clinton				349,437	3,772,621	176,977		4,299,035
Clyde				2,777				2,777
Cobalt				7,093				7,093
Coffey				5,254				5,254
Cole Camp				38,580	200,749	9,743		249,072
Collins				6,605	47,489	3,233		57,327
Columbia				3,172,402	38,224,706			41,397,108
Commerce				4,128				4,128
Conception Junct.				7,581				7,581
Concordia				88,569	670,003			758,572
Coney Island				3,528				3,528
Conway				27,884	102,658			130,542
Cool Valley	3,464			40,569	86,842			130,875
Cooter				16,513				16,513
Corder				16,025	8,934	4,054		29,013
Corning				788				788
Cosby				5,367				5,367
Cottleville				72,357	1,084,278			1,156,635
Country Club Village				69,279	45,453			114,732
Country Club Hills	4,425			51,828	83,297			139,550
Country Life Acres	259			3,040				3,299
Cowgill				9,270				9,270
Craig				11,597	11,928			23,525
Crane				52,166	189,406	15,851		257,423
Creighton				12,084	12,914			24,998
Crestwood	38,121			445,212	3,520,444			4,003,777
Creve Coeur	52,867			619,236	1,836,089			2,508,192

See page 71 for an explanation of footnote references.

City	Cigarette Tax (a,h)	County Private Car Tax (b,h)	Financial Inst. Tax (c,h)	Fuel Tax and Fee (d,h)	Local Sales Tax (e,h,i)	Local Option Use Tax (f,h,i)	Riverboat Gaming Taxes & Fees (g,h)	Total (Memorandum Only)
(continued from previ	ous page)							
Crocker Cross Timbers	\$			38,768 6,943	150,842			189,610 6,943
Crystal City Crystal Lake Park Crystal Lakes	1,464			159,388 17,151 14,374	1,222,270 26,637 3,917			1,381,658 45,252 18,291
Crystal Lakes				14,574	5,717			10,271
Cuba				121,220 9,420	941,355			1,062,575 28,394
Curryville Dadeville				8,407	18,974			8,407
Dalton Dardene Prairie				1,013 164,529	1,491,194			1,013 1,655,723
Darlington				4,241				4,241
Dearborn Deepwater				19,853 19,027	47,327 9,338			67,180 28,365
Deerfield DeKalb				2,815 9,645				2,815 9,645
Dellwood	16,837			197,217	472,495			686,549
Delta Dennis Acres				19,403 2,552	36,684			56,087 2,552
Denver Des Arc				1,501 7,018				1,501 7,018
Desloge				180,216	2,558,670			2,738,886
De Soto Des Peres	27,529			239,250 322,453	1,794,847 6,556,845	391,401		2,034,097 7,298,228
De Witt Dexter	21,025			4,503 276,067	2,766,383	0,1,101		4,503 3,042,450
Dexiei				270,007	2,700,585			5,042,450
Diamond Diehlstadt				30,286 6,117	92,427			122,713 6,117
Diggins Dixon				11,184 58,921	17,888 247,143			29,072 306,064
Doniphan				72,507	715,978			788,485

See page 71 for an explanation of footnote references.

City	Cigarette Tax (a,h)	County Private Car Tax (b,h)	Financial Inst. Tax (c,h)	Fuel Tax and Fee (d,h)	Local Sales Tax (e,h,i)	Local Option Use Tax (f,h,i)	Riverboat Gaming Taxes & Fees (g,h)	Total (Memorandum Only)
(continued from prev		(0,11)	(0,11)	(d,ii)	(e,11,1)	(1,11,1)	(g,11)	Olly)
Doolittle	\$			24,169	48,590			72,759
Dover				4,053				4,053
Downing				14,862				14,862
Drexel				40,907	148,608			189,515
Dudley				10,846	46,481			57,327
Duenweg				38,805	138,808			177,613
Duquesne				61,548	440,111			501,659
Dutchtown				3,715	7,196			10,911
Eagleville				12,047	247,228			259,275
East Lynne				11,259	15,102			26,361
Easton				9,683	7,888			17,571
East Prairie				121,107	550,650			671,757
Edgar Springs				7,131	23,343			30,474
Edgerton				20,003	20,324			40,327
Edina				46,274	138,099			184,373
Edmundson	2,691			31,525	584,524	21,962		640,702
Eldon				183,707	1,900,546			2,084,253
El Dorado Springs				141,674	804,023			945,697
Ellington				39,218	432,165			471,383
Ellisville	29,170			341,668	1,365,462			1,736,300
Ellsinore				13,623	86,420			100,043
Elmer				3,678				3,678
Elmira				3,077				3,077
Elmo				6,230				6,230
Elsberry				76,823	216,236	16,933		309,992
Emerald Beach				9,382				9,382
Eminence				20,566	154,353			174,919
Emma				9,120	9,228			18,348
Eolia				16,325	29,062			45,387
Essex				19,665	13,854	1,700		35,219

See page 71 for an explanation of footnote references.

City	Cigarette Tax (a,h)	County Private Car Tax (b,h)	Financial Inst. Tax (c,h)	Fuel Tax and Fee (d,h)	Local Sales Tax (e,h,i)	Local Option Use Tax (f,h,i)	Riverboat Gaming Taxes & Fees (g,h)	Total (Memorandum Only)
(continued from prev		(0,11)	(0,11)	(u,ii)	(e,11,1)	(1,11,1)	(g,ii)	Olly)
Ethel	\$			3,753				3,753
Eureka	24,594			288,076	2,143,207			2,455,877
Everton				12,084	26,570			38,654
Ewing				17,414	23,874			41,288
Excelsior Estates				9,870				9,870
Excelsior Springs				407,082	3,704,271	226,897		4,338,250
Exeter				26,533	22,215			48,748
Fairfax				24,206	33,047			57,253
Fair Grove				41,545	303,710			345,255
Fair Play				15,687	50,324			66,011
Fairview				14,824	11,223			26,047
Farber				15,425	6,521			21,946
Farley				8,482				8,482
Farmington				522,560	6,512,716			7,035,276
Fayette				104,820	242,991			347,811
Fenton	13,970			163,628	3,817,673			3,995,271
Ferguson	71,790			840,885	3,553,270			4,465,945
Ferrelview				22,255	15,188			37,443
Festus				362,534	6,016,077			6,378,611
Fidelity				9,457				9,457
Fillmore				7,919				7,919
Fisk				13,623	66,526			80,149
Fleming				4,579				4,579
Flemington				4,654				4,654
Flint Hill				14,224	109,757			123,981
Flordell Hills	2,983			34,940	54,264	8,806		100,993
Florissant	163,676			1,895,125	6,539,845			8,598,646
Foley				6,680	10,661			17,341
Fordland				25,670	29,459			55,129
Forest City				12,685	6,580			19,265

See page 71 for an explanation of footnote references.

City	Cigarette Tax	County Private Car Tax	Financial Inst. Tax	Fuel Tax and Fee	Local Sales Tax	Local Option Use Tax	Riverboat Gaming Taxes & Fees	Total (Memorandum
(continued from prev	(a,h) vious page)	(b,h)	(c,h)	(d,h)	(e,h,i)	(f,h,i)	(g,h)	Only)
Foristell	\$			12,422	304,654	37,641		354,717
Forsyth	φ			63,275	668,044	57,041		731,319
Fortescue				1,914	000,044			1,914
Foster				4,879				4,879
Fountain N' Lakes				4,841				4,841
Fountain IV Lakes				4,041				4,041
Four Seasons				56,031	271,733			327,764
Frankford				13,173	8,704			21,877
Franklin				4,203	2,772			6,975
Fredericktown				147,416	973,233			1,120,649
Freeburg				15,875	116,376			132,251
Freeman				19,553	32,059			51,612
Freistatt				6,905	52,007			6,905
Fremont Hills				22,405	20,967	5,154		48,526
Frohna				7,206	20,707	0,101		7,206
Frontenac	11,160			130,715	1,970,721			2,112,596
	,				_,, ,,			_,,_,
Fulton				455,157	3,014,168			3,469,325
Gainesville				23,719	199,911			223,630
Galena				16,926	21,749			38,675
Gallatin				67,140	203,258	22,034		292,432
Galt				10,321				10,321
Garden City				56,294	174,774			231,068
Gasconade				10,020	3,178			13,198
Gentry				3,790	5,170			3,790
Gerald				43,947	189,424			233,371
Gerster				1,313	168			1,481
Genster				1,515	100			1,101
Gibbs				3,753				3,753
Gideon				41,770	38,402			80,172
Gilliam				8,594	4,347			12,941
Gilman City				14,261	15,754			30,015
Ginger Blue					12,343			12,343

See page 71 for an explanation of footnote references.

City	Cigarette Tax (a,h)	County Private Car Tax (b,h)	Financial Inst. Tax (c,h)	Fuel Tax and Fee (d,h)	Local Sales Tax (e,h,i)	Local Option Use Tax (f,h,i)	Riverboat Gaming Taxes & Fees (g,h)	Total (Memorandum Only)
(continued from previou		(0,1)	(0,11)	(4,11)	(0,11,1)	(1,11,1)	(5,11)	Olly)
Gladstone Glasgow Glenaire Glenallen	\$			989,464 47,400 20,754 5,442	6,440,244 183,955	440,514		7,870,222 231,355 20,754 5,442
Glendale	18,478			216,432	458,279	54,551		747,740
Glen Echo Park Glenwood Golden City Goodman Gordonville	532			6,230 7,618 33,176 44,397 15,950	65,444 57,305			6,762 7,618 98,620 101,702 15,950
Gower Graham Grain Valley Granby Grand Falls Plaza				52,504 7,168 193,652 79,600 3,903	90,142 1,345,153 242,867	9,408		152,054 7,168 1,538,805 322,467 3,903
Grandin Grand Pass Grandview Granger Grant City				8,857 1,989 933,770 1,651 34,752	10,724 6,651,029 157,843			19,581 1,989 7,584,799 1,651 192,595
Grantwood Gravois Mills Green Castle Green City Greendale	2,829 2,313			33,138 7,806 11,559 25,820 27,096	84,452 32,823 80,549 48,635	8,352		128,771 40,629 11,559 106,369 78,044
Greenfield Green Park Green Ridge Greentop Greenville	8,542			50,965 100,053 16,701 16,025 16,926	145,921 402,868 31,943 25,026 84,735			196,886 511,463 48,644 41,051 101,661

See page 71 for an explanation of footnote references.

City (continued from pr	Cigarette Tax (a,h) evious page)	County Private Car Tax (b,h)	Financial Inst. Tax (c,h)	Fuel Tax and Fee (d,h)	Local Sales Tax (e,h,i)	Local Option Use Tax (f,h,i)	Riverboat Gaming Taxes & Fees (g,h)	Total (Memorandum Only)
Greenwood	\$			148,316	431,059			579,375
Guilford	ф			3,265	431,039			3,265
Gunn City				3,190				3,190
Hale				17,751	50,621			68,372
Half Way				6,605	12,129			18,734
Than Way				0,005	12,129			10,754
Hallsville				36,704	69,116			105,820
Halltown				7,093				7,093
Hamilton				68,041	180,465			248,506
Hanley Hills	6,805			79,712	123,800			210,317
Hannibal				666,410	6,484,526			7,150,936
Hardin				23,043	18,482			41,525
Harris				3,941	10,102			3,941
Harrisburg				6,905	17,497			24,402
Harrisonville				335,738	2,950,483			3,286,221
Hartsburg				4,053	3,696			7,749
Ũ								
Hartville				22,780	100,125			122,905
Harwood				3,378				3,378
Hawk Point				17,226	53,226			70,452
Hayti				120,357	739,554			859,911
Hayti Heights				28,935	10,840			39,775
Haywood City				8,969				8,969
Hazelwood	83,965			983,497	6,385,670	1,787,768		9,240,900
Henrietta	,			17,151	64,740	-,,		81,891
Herculaneum				105,270	973,959			1,079,229
Hermann				100,354	805,374			905,728
Hammitaaa				19 615	100 427	6.017		215.000
Hermitage				18,615 23,381	190,437 28,745	6,917		215,969 52,126
Higbee								
Higginsville				175,713	1,240,519			1,416,232
High Hill Highlandvilla				8,669 22,726	9,186			17,855
Highlandville				32,726	29,924			62,650

See page 71 for an explanation of footnote references.

City	Cigarette Tax (a,h)	County Private Car Tax (b,h)	Financial Inst. Tax (c,h)	Fuel Tax and Fee (d,h)	Local Sales Tax (e,h,i)	Local Option Use Tax (f,h,i)	Riverboat Gaming Taxes & Fees (g,h)	Total (Memorandum Only)
(continued from previo	bus page)							
Hillsboro	\$			62,862	344,935			407,797
Hillsdale	4,732			55,431	86,089			146,252
Hoberg				2,252				2,252
Holcomb				26,120	27,038			53,158
Holden				94,199	372,595	24,711		491,505
Holland				9,232				9,232
Holliday				4,841				4,841
Hollister				145,126	1,918,036			2,063,162
Holt				15,199	131,946			147,145
Holts Summit				110,149	854,742	107,298		1,072,189
Homestead				6,793				6,793
Homestown				6,793	1,318			8,111
Hopkins				21,729				21,729
Hornersville				25,745	39,814			65,559
Houston				74,759	1,043,027			1,117,786
Houston Lake				10,658				10,658
Houstonia				10,321				10,321
Howardville				12,835	2,648	404		15,887
Hughesville				6,530				6,530
Humansville				35,503	103,214			138,717
Hume				12,647	15,854			28,501
Humphreys				6,155				6,155
Hunnewell				8,519	4,297			12,816
Huntleigh	1,035			12,122				13,157
Huntsdale				2,589	217			2,806
Huntsville				58,283	92,769			151,052
Hurdland				8,969				8,969
Hurley				5,892	3,359			9,251
Iatan				2,027				2,027
Iberia				24,432	143,055			167,487

See page 71 for an explanation of footnote references.

a:	Cigarette Tax	County Private Car Tax	Financial Inst. Tax	Fuel Tax and Fee	Local Sales Tax	Local Option Use Tax	Riverboat Gaming Taxes & Fees	Total (Memorandum
City (continued from pro-	(a,h) evious page)	(b,h)	(c,h)	(d,h)	(e,h,i)	(f,h,i)	(g,h)	Only)
					20 500 244			12 020 050
Independence	\$			4,251,637	38,588,241			42,839,878
Indian Point				22,067	263,751			285,818
Innsbrook				17,601	29,321			46,922
Ionia				4,053	11.005			4,053
Irondale				16,400	11,987			28,387
Iron Mtn. Lake				26,008	11,155			37,163
Ironton				55,206	473,641			528,847
Jackson				448,364	3,089,798			3,538,162
Jacksonville				6,117				6,117
Jameson				4,503				4,503
• .				10.050	60.0 <b>7</b> .6			00.000
Jamesport				18,952	69,976			88,928
Jamestown				14,336				14,336
Jane					8,736			8,736
Jasper				37,942	175,753			213,695
Jefferson City				1,487,517	18,287,832			19,775,349
Jennings	49,563			580,543	1,745,446			2,375,552
Jerico Springs				9,720				9,720
Jonesburg				26,083	97,708			123,791
Joplin				1,707,740	31,847,175			33,554,915
Josephville				10,133	4,790			14,923
In action City				11.072				11.072
Junction City				11,972	246.040			11,972
Kahoka				84,103	246,840	20 152 122	15 005 150	330,943
Kansas City				16,570,943	157,241,710	29,172,422	17,237,470	220,222,545
Kearney				205,361	1,912,328			2,117,689
Kelso				19,778	86,726			106,504
Kennett				422,582	1,645,425			2,068,007
Keytesville				20,003				20,003
Kidder				10,170	24,153			34,323
Kimberling City				84,554	642,697	67,221		794,472
Kimmswick				3,528	71,109	~		74,637
				5,520	, 1,109			, 1,007

See page 71 for an explanation of footnote references.

City	Cigarette Tax (a,h)	County Private Car Tax (b,h)	Financial Inst. Tax (c,h)	Fuel Tax and Fee (d,h)	Local Sales Tax (e,h,i)	Local Option Use Tax (f,h,i)	Riverboat Gaming Taxes & Fees (g,h)	Total (Memorandum Only)
(continued from pre-		(0,1)	(0,11)	(u,ii)	(0,11,1)	(1,11,1)	(5,11)	Olly)
King City Kingdom City Kingston Kingsville	\$			37,980 4,541 10,771 9,645	99,417 535,730			137,397 540,271 10,771 9,645
Kinloch	1,439			16,851	30,031			48,321
Kirbyville Kirksville Kirkwood Knob Noster Knox City	87,547			4,128 649,410 1,025,455 92,397 8,369	11,919 5,530,450 4,336,954 308,873	258,461 49,204		16,047 6,179,860 5,708,417 450,474 8,369
Koshkonong La Belle Laclede Laddonia Ladue	27,699			7,693 25,107 15,575 23,268 324,442	33,780 37,900 10,095 38,020 1,605,987			41,473 63,007 25,670 61,288 1,958,128
La Grange Lake Annette Lake Lafayette Lake Lotawana Lake Mykee				37,529 6,117 12,985 70,255 12,235	44,047 190,236		1,864,422	1,945,998 6,117 12,985 260,491 12,235
Lake Ozark Lake St. Louis Lakeshire Lakeside Lake Tapawingo	4,406			55,881 381,637 51,603 1,389 31,637	1,331,917 3,141,746 80,144			1,387,798 3,523,383 136,153 1,389 31,637
Lake Waukomis Lake Winnebago Lamar Lamar Heights La Monte				34,414 33,852 166,068 8,106 39,931	16,823 1,285,076 99,060 82,659			34,414 50,675 1,451,144 107,166 122,590

See page 71 for an explanation of footnote references.

Ci	Cigar Ta:	x Ta	te Car I	Financial Inst. Tax	Fuel Tax and Fee	Local Sales Tax	Local Option Use Tax	Riverboat Gaming Taxes & Fees	Total (Memorandum
City (continued from pr	(a,t evious page)	n) (b.	.h)	(c,h)	(d,h)	(e,h,i)	(f,h,i)	(g,h)	Only)
Lanagan	\$				15,425	15,250			30,675
Lancaster	¢				27,659	70,784			98,443
La Plata					55,769	128,178			183,947
Laredo					9,382	120,170			9,382
La Russell					5,179				5,179
La Russen					5,177				5,175
Lathrop					78,512	175,312			253,824
LaTour					2,029				2,029
Laurie					24,882	835,863			860,745
Lawson					87,669	353,215			440,884
Leadington					7,731	374,665	35,724		418,120
Leadwood					43,534	49,534			93,068
Leasburg					12,122	19,001			12,122
Leawood					33,927				33,927
Lebanon					456,170	6,000,976			6,457,146
Lee's Summit					2,653,332	27,271,436			29,924,768
T i					22.221	11 21 6			64 F 47
Leeton					23,231	41,316			64,547
Leonard					2,477				2,477
Leslie					3,265 4,053	2,326			3,265
Levasy Lewis & Clark					4,055 5,817	2,320			6,379 5,817
Lewis & Clark					5,817				5,817
Lewistown					22,330	46,064			68,394
Lexington					167,119	775,842			942,961
Liberal					29,235	34,809			64,044
Liberty					984,473	7,601,240			8,585,713
Licking					55,206	359,053			414,259
Lilbourn					48,901	51,630	2,323		102,854
Lincoln					38,505	139,463	15,007		192,975
Linn					50,815	230,948			281,763
Linn Creek					10,508	148,248	27,660		186,416
Linneus					13,848	·			13,848

See page 71 for an explanation of footnote references.

City (continued from pr	Cigarette Tax (a,h)	County Private Car Tax (b,h)	Financial Inst. Tax (c,h)	Fuel Tax and Fee (d,h)	Local Sales Tax (e,h,i)	Local Option Use Tax (f,h,i)	Riverboat Gaming Taxes & Fees (g,h)	Total (Memorandum Only)
Livonia	\$			4,278				4,278
Lock Springs				2,589	00.025	6.000		2,589
Lockwood				37,117	80,835	6,889		124,841
Lohman				6,305				6,305
Loma Linda				19,027	21,865			40,892
Lone Jack				19,815	92,804			112,619
Longtown				2,852				2,852
Louisburg				5,517				5,517
Louisiana				144,976	786,358	63,338		994,672
Lowry City				27,321	123,814	9,710		160,845
<b>x</b>				2,452				2,452
Lucerne				3,453				3,453
Ludlow				7,656				7,656
Lupus				1,088				1,088
Luray				3,828				3,828
MacKenzie	439			5,141				5,580
Macks Creek				10,020	9,669			19,689
Macon				207,838	1,052,731			1,260,569
Madison				21,992	23,557			45,549
Maitland				12,835	7,997			20,832
Malden				179,466	876,901			1,056,367
Malta Bend				9,345	15,602			24,947
Manchester	61,393			719,102	1,936,454			2,716,949
Mansfield	01,575			50,627	198,368			248,995
Maplewood	66,599			346,322	3,200,884	78,390		3,692,195
Marble Hill	00,577			56,369	365,755	70,590		422,124
Warble IIII				50,507	565,755			422,124
Marceline				96,000	275,919			371,919
Marionville				79,300	359,748			439,048
Marlborough	10,036			83,878	263,443			357,357
Marquand				9,420	9,505			18,925
Marshall				466,604	2,267,997			2,734,601

See page 71 for an explanation of footnote references.

City	Cigarette Tax (a,h)	County Private Car Tax (b,h)	Financial Inst. Tax (c,h)	Fuel Tax and Fee (d,h)	Local Sales Tax (e,h,i)	Local Option Use Tax (f,h,i)	Riverboat Gaming Taxes & Fees (g,h)	Total (Memorandum Only)
(continued from pre-		(-,-,	(-,/	(-)/	(-,-,-)	(-,-,-)	(8,/	
Marshfield	\$			214,668	2,234,339			2,449,007
Marston	Ψ			22,893	154,410	123,492		300,795
Marthasville				31,412	113,569	16,700		161,681
Martinsburg				12,235	38,467	10,700		50,702
Maryland Hgts.	82,524			966,609	3,718,529		13,943,405	18,711,067
	,			,	-,,/			
Maryville				397,099	3,342,773			3,739,872
Matthews				22,705	337,785			360,490
Maysville				45,486	108,898			154,384
Mayview				11,034				11,034
McBaine				638				638
McCord Bend				10,959				10,959
McFall				5,066				5,066
McKittrick				2,702				2,702
Meadville				17,151				17,151
Memphis				77,348	320,195			397,543
Mandan				7.906				7.907
Mendon Mercer				7,806				7,806
Mercer Merriam Woods				12,835 42,859	31,562			12,835 74,421
Merwin				3,115	51,502			3,115
Meta				9,345	23,732			33,077
Wieta				7,545	23,732			55,077
Metz				2,514				2,514
Mexico				424,833	2,385,494			2,810,327
Miami				6,005	, , -			6,005
Middletown				7,468	15,397			22,865
Milan				73,483	195,064			268,547
				, -				
Milford				1,951				1,951
Millard				2,815				2,815
Miller				28,297	99,162			127,459
Mill Spring				8,219				8,219
Milo				3,152				3,152

See page 71 for an explanation of footnote references.

City	Cigarette Tax (a,h)	County Private Car Tax (b,h)	Financial Inst. Tax (c,h)	Fuel Tax and Fee (d,h)	Local Sales Tax (e,h,i)	Local Option Use Tax (f,h,i)	Riverboat Gaming Taxes & Fees (g,h)	Total (Memorandum Only)
(continued from prev						() //	(6) /	- 5/
Mindenmines Miner Mineral Point	\$			15,349 39,631 13,623	1,010,081	18,860		15,349 1,068,572 13,623
Minerai Point Miramiquoa Park Missouri City				4,766 11,071				4,766 11,071
Moberly Mokane				515,692 7,055	5,234,465 10,141			5,750,157 17,196
Moline Acres Monett	8,894			99,903 277,568	189,737 3,057,098			298,534 3,334,666
Monroe City				97,126	469,734			566,860
Montgomery City Monticello				91,647 4,729	432,196			523,843 4,729
Montrose Mooresville				15,650 3,340	44,669			60,319 3,340
Morehouse				38,092	23,011			61,103
Morley				29,723	7,151			36,874
Morrison Morrisville				4,616 12,910	5,688 12,932			10,304 25,842
Mosby Moscow Mills				9,082 65,376	69,561 365,509			78,643 430,885
Mound City Mountain Grove				44,773 171,660	239,311 1,866,020			284,084 2,037,680
Mountain View Moundville				91,197 3,865	983,301			1,074,498 3,865
Mount Leonard				4,616				4,616
Mount Moriah Mount Vernon Napoleon				5,367 150,756 7,806	1,019,715			5,367 1,170,471 7,806
Naylor Neck City				22,893 4,466	34,437	6,773		64,103 4,466

See page 71 for an explanation of footnote references.

City	Cigarette Tax (a,h)	County Private Car Tax (b,h)	Financial Inst. Tax (c,h)	Fuel Tax and Fee (d,h)	Local Sales Tax (e,h,i)	Local Option Use Tax (f,h,i)	Riverboat Gaming Taxes & Fees (g,h)	Total (Memorandum Only)
(continued from previo	us page)			,				• /
Neelyville	\$			18,277	16,579			34,856
Nelson				7,956	5 254 207			7,956
Neosho				394,247	5,254,387			5,648,634
Nevada				323,016	3,619,539			3,942,555
Newark				3,753				3,753
New Bloomfield				22,480	38,246			60,726
Newburg				18,164	30,566			48,730
New Cambria				8,332	7,051			15,383
New Florence				28,672	183,467			212,139
New Franklin				42,971	81,355			124,326
New Hampton				13,098				13,098
New Haven				70,067	418,401			488,468
New London				37,567	110,607			148,174
New Madrid				125,123	321,377	78,414		524,914
New Melle				10,771	81,422	8,544		100,737
Newtonia				8,669				8,669
Newtown				7,844	10.050			7,844
Niangua				16,701	18,273			34,974
Nixa				455,007	2,947,348			3,402,355
Noel				55,544	313,005			368,549
Norborne				30,211	56,111			86,322
Normandy	38,197			193,389	227,162	49,632		508,380
North Kansas City				176,914	4,659,914		9,541,582	14,378,410
North Lilbourn				3,565				3,565
Northmoor				14,974	131,423			146,397
Northwoods	14,876			174,249	391,007			580,132
Norwood	1,,570			20,716	39,026			59,742
Norwood Court	3,399			39,819	57,620			43,218
Novelty	5,577			4,466				4,466
Novinger				20,041				20,041
1.0000000				20,0 11				20,041

See page 71 for an explanation of footnote references.

City	Cigarette Tax (a,h)	County Private Car Tax (b,h)	Financial Inst. Tax (c,h)	Fuel Tax and Fee (d,h)	Local Sales Tax (e,h,i)	Local Option Use Tax (f,h,i)	Riverboat Gaming Taxes & Fees (g,h)	Total (Memorandum Only)
(continued from previou	is page)	,						
Oak Grove Village	\$			207,725 14,336	1,857,312 130,763			2,065,037 145,099
Oakland Oak Ridge Oaks	4,934			57,795 7,581 5,104	128,983 1,922			191,712 7,581 7,026
ouns				0,101	1,722			7,020
Oakview Oakwood Oakwood Park				14,486 7,393 6,868	100,629	6,598		121,713 7,393 6,868
Odessa O'Fallon				180,817 1,732,697	1,325,176 16,544,144			1,505,993 18,276,841
Old Appleton Old Monroe				3,077 9,382	52,244			3,077 61,626
Olean Olivette Olympian Village	24,530			5,892 279,144 25,107	1,200,179	220,658		5,892 1,724,511 25,107
Oran Oregon				47,437 35,090	84,378			131,815 35,090
Oronogo				36,629	89,223			125,852
Orrick Osage Beach				33,364 137,433	56,279 8,850,449			89,643 8,987,882
Osborn Osceola				17,076 31,337	128,601			17,076 159,938
Osgood				1,914	128,001			1,914
Otterville Overland	62,016			17,864 631,921	32,463 879,785			50,327 1,573,722
Owensville Ozark				93,824 362,722	1,429,302 4,825,295			1,523,126 5,188,017
Pacific Pagedale	21,182 11,586			248,107 135,706	1,135,480 338,727			1,404,769 486,019
Palmyra	11,380			130,115	653,617			783,732

See page 71 for an explanation of footnote references.

City (continued from previo	Cigarette Tax (a,h)	County Private Car Tax (b,h)	Financial Inst. Tax (c,h)	Fuel Tax and Fee (d,h)	Local Sales Tax (e,h,i)	Local Option Use Tax (f,h,i)	Riverboat Gaming Taxes & Fees (g,h)	Total (Memorandum Only)
(continued from previo	ous page)							
Paris	\$			57,382	243,903			301,285
Park Hills				295,019	1,663,293			1,958,312
Parkdale				7,693				7,693
Parkville				152,332	1,504,598			1,656,930
Parkway				10,508	41,544			52,052
Parma				31,975	40,864	4,603		77,442
Parnell				7,393				7,393
Pasadena Hills	3,675			43,046	66,854	10,850		124,425
Pasadena Park	1,567			18,352	28,502			48,421
Pascola				5,179				5,179
Passaic				1,501				1,501
Pattonsburg				9,795	16,661	2,074		28,530
Paynesville				3,415				3,415
Peculiar				97,727	771,350	143,417		1,012,494
Penermon				2,815				2,815
Perry				24,995	127,870			152,865
Perryville				287,738	2,874,227			3,161,965
Pevely				141,411	1,080,672			1,222,083
Phillipsburg				7,543	9,290			16,833
Pickering				5,779				5,779
Piedmont				74,759	1,005,940			1,080,699
Pierce City				51,978	153,385			205,363
Pierpont Village					1,515			1,515
Pilot Grove				27,134	71,512	28,344		126,990
Pilot Knob				26,158	145,164			171,322
Pine Lawn	30,151			157,774	291,706			479,631
Pineville				28,823	226,921	961,578		1,217,322
Plato					5,989			5,989
Platte City				145,089	1,902,703			2,047,792
Platte Woods				17,789	109,041			126,830

See page 71 for an explanation of footnote references.

$\begin{tabular}{ c c c c c c c c c c c c c c c c c c c$		Cigarette Tax	County Private Car Tax	Financial Inst. Tax	Fuel Tax and Fee	Local Sales Tax	Local Option Use Tax	Riverboat Gaming Taxes & Fees	Total (Memorandum
Plattsburg         S         88,344         335,387         23,815         447,546           Plesamt Hill         209,489         1448,990         1,658,479         1,658,479           Plesamt Hope         20,566         64,773         4,355         89,714           Plesamt Mope         124,635         622,982         747,617           Pocahontas         4,766         4,916         4,916           Polo         21,842         79,714         101,556           Polap Bluff         624,903         9,497,823         10,122,726           Portage Des Stoux         13,137         17,354         30,527           Portage Des Stoux         13,237         73,54         30,527           Portage Des Stoux         13,237         3,227         3,227           Praine Home         8,256         8,256         8,256           Pathersville         4,166         4,166         4,166           Preston         39,293         99,222         13,319           Purcell         13,398         13,398         13,398           Purdy         4,2971         127,384         170,355           Queen City         23,944         73,455         97,399           Qu			(b,h)	(c,h)	(d,h)	(e,h,i)	(f,h,i)	(g,h)	Only)
Pleasan Enil         209,489         1,448,90         1,658,479           Pleasant Mope         20,566         64,793         4,355         89,714           Pleasant Valley         124,635         622,982         747,617           Pocahontas         4,766         4,766           Pollock         4,916         4,916           Polo         21,842         79,714         101,556           Polapiar Blaff         624,903         9,497,823         10,122,726           Portago Des Sioux         13,173         17,354         30,527           Portago Des Sioux         13,173         17,354         30,527           Portago Des Sioux         3,227         3,227         3,227           Portago Des Sioux         3,227         3,227         3,227           Prainte Home         8,256         8,256         8,256           Prathersville         4,166         4,166         4,166           Preston         4,241         15,455         19,696           Pinceton         3,329         3,398         13,398           Purdin         3,329         3,399         13,398           Purdin         1,256         38,784         170,355           Quc	(continued from previ	ous page)							
$\begin{array}{c c c c c c c c c c c c c c c c c c c $	Plattsburg	\$			88,344	335,387	23,815		447,546
Pleasant Valley Pocahontas         124,635 4,766         622,982 4,766         747,617 4,766           Pollock         4,916         4,916           Polo         21,842         79,714         101,556           Poplar Bluff         624,903         9,497,823         10,122,726           Portage Des Sioux         13,173         17,354         30,527           Portageville         23,659         467,863         591,523           Potos         3,227         3,227         3,227           Praine Home         8,256         8,256         8,256           Prathersville         4,166         4,166         4,166           Preston         4,241         15,455         19,696           Princeton         39,293         99,222         138,515           Purcell         13,398         13,398         13,398           Purdy         41,395         110,466         151,861           Purcel         13,398         13,398         13,398           Purdy         41,395         110,466         151,861           Purdy         1,276         1,276         1,276           Quiman         1,726         38,714         56,510           Quindi	Pleasant Hill				209,489	1,448,990			1,658,479
Pocahontas         4,766         4,766           Pollock         4,916         4,916           Polo         21,842         79,714         101,556           Polas         21,842         79,714         101,257           Portage Des Sioux         13,173         17,354         30,527           Portage ville         123,659         467,863         591,522           Potosi         99,903         81,5413         915,316           Potosi         3,227         3,227         3,227           Pratirei Home         8,256         8,256         8,256           Prathersville         4,166         4,166         4,166           Preston         39,293         99,222         138,515         13,096           Purcell         13,398         133,98         133,98         133,98           Purcell         13,398         133,98         133,98         133,98         133,98         133,98         133,98         133,98         133,98         133,98         133,98         13,99         110,466         151,861         13,98         13,98         13,98         13,98         13,98         13,98         13,98         13,98         13,98         13,98         13,98         <	Pleasant Hope				20,566	64,793	4,355		89,714
Pollock         4,916         4,916         4,916           Pola         21,842         79,714         101,556           Polar Bhrf         624,903         9,497,823         10,122,726           Portage Des Sioux         13,173         17,354         30,627           Portage Des Sioux         123,659         467,863         591,522           Potsi         99,903         815,413         915,316           Powersville         3,227         3,227           Prairie Home         8,256         8,256           Preston         4,166         4,166           Preston         4,241         15,455         19,696           Princetion         39,293         99,222         138,515           Purcell         13,398         13,398         13,398           Purcell         13,398         13,398         13,398           Purdy         41,395         110,466         151,861           Purdy         1,726         97,399         97,399           Queen City         23,944         73,455         97,399           Quiman         1,726         1,726         1,726           Quin         17,526         38,784         56,310	Pleasant Valley				124,635	622,982			747,617
Polo         21,842         79,714         101,556           Poptag Bluff         624,903         9,497,823         10,122,726           Portage Des Sioux         13,173         17,354         302,727           Potageville         123,659         467,863         591,522           Potosi         99,903         815,413         915,316           Powersville         3,227         3,227         3,227           Praire Home         8,255         8,555         8,255           Prathersville         4,166         4,166         4,166           Preston         4,241         15,455         19,696           Pinceton         39,293         99,222         138,515           Purcell         13,398         13,398         13,398           Purcell         13,398         13,398         13,398           Purdy         41,395         110,466         151,861           Purdy         41,395         110,466         151,861           Purdy         1,726         1,726         1,726           Quiman         1,726         38,784         56,310           Randolph         16,813         16,813         16,813           Raymondville	Pocahontas				4,766				4,766
Poplar Bluff         624,903         9,497,823         10,122,726           Portage Des Sioux         13,173         17,354         30,527           Portage Ville         123,659         467,863         591,522           Potosi         99,903         815,413         915,316           Powersville         3,227         3,227           Prairie Home         8,256         8,256           Preston         4,166         4,166           Preston         4,241         15,455         19,695           Purceln         3,398         13,398         13,398           Purceln         3,369         8,369         8,369           Purko         42,971         127,384         151,861           Queen City         23,944         73,455         97,399           Quitman         1,726         1,726         1,726           Quin         17,726         3,101         3,53,10           Ravenwood         16,813         16,813         16,813           Raymore         418,303         4,857,774         5,276,077           Raytown         1,4045         5,676,694         6,817,409	Pollock				4,916				4,916
Portage Des Sioux         13,173         17,354         30,527           Portageville         123,659         467,863         591,522           Potosi         99,903         815,413         915,316           Powersville         3,227         3,227           Prairie Home         8,255         8,255           Pratire Home         4,166         4,166           Preston         4,241         15,455         19,696           Princeton         39,293         99,222         138,515           Purcell         13,398         13,398         13,398           Purdin         8,369         8,369           Purdy         41,395         110,466         151,861           Puxico         42,971         127,384         170,355           Queen City         23,944         73,455         97,399           Quitman         1,726         1,726         1,726           Quitina         17,526         38,784         56,310           Raymondville         16,813         16,813         16,813           Raymore         418,303         4,857,774         52,76,077           Rayville         7,656         7,656         7,656	Polo				21,842	79,714			101,556
Portageville         123,659         467,863         591,522           Potosi         99,903         815,413         915,316           Powersville         3,227         3,227           Praine Home         8,256         8,256           Prathersville         4,166         4,166           Preston         4,241         15,455         19,696           Princeton         39,293         9,222         138,515           Purcell         13,398         13,398         13,398           Purdin         8,369         8,369         8,369           Puxico         42,971         127,384         170,355           Queen City         23,944         73,455         97,399           Quitman         17,256         38,784         56,310           Randolph         17,64         52,107         53,871           Ravenwood         16,813         16,813         16,813           Raymore         418,303         4,857,774         5,276,077           Rayiown         1,04,445         5,676,964         6,817,409	Poplar Bluff				624,903	9,497,823			10,122,726
Potosi         99,903         815,413         915,312           Powersville         3,227         3,227           Pratine Home         8,256         3,227           Prathersville         4,166         4,166           Preston         4,241         15,455         19,696           Pinceton         39,293         99,222         138,515           Purcell         13,398         13,398         13,398           Purdy         41,395         110,466         151,861           Puxico         23,944         73,455         97,399           Quitman         17,256         38,784         56,310           Quitman         17,526         38,784         56,310           Ramoloph         16,813         16,813         16,813           Raymore         418,303         4,857,774         5,276,077           Raytown         1,140,445         5,676,964         6,817,409	Portage Des Sioux								
Powersville         3,227         3,227           Prairie Home         8,256         8,256           Prathersville         4,166         4,166           Preston         4,241         15,455         19,696           Princeton         39,293         99,222         138,515           Purcell         13,398         13,398         13,398           Purdin         8,369         8,369         8,369           Purdy         41,395         110,466         151,861           Puxico         42,971         127,384         170,355           Queen City         23,944         73,455         97,399           Quitman         1,726         7,296         0,3871           Quitman         1,756         38,784         56,310           Randolph         1,764         52,107         53,871           Ravenwood         16,813         16,813         16,813           Raymore         418,303         4,857,774         5,276,077           Raymore         418,303         4,857,774         5,276,077           Raymore         41,8303         4,857,774         5,276,077           Raymore         41,40,445         5,676,964         6,817,409 <td>Portageville</td> <td></td> <td></td> <td></td> <td>123,659</td> <td>467,863</td> <td></td> <td></td> <td>591,522</td>	Portageville				123,659	467,863			591,522
Prairie Home         8,256         8,256           Prathersville         4,166         4,166           Preston         4,241         15,455         19,696           Princeton         39,293         99,222         138,515           Purcell         13,398         13,398           Purdin         8,369         8,369           Purdy         41,395         110,466         151,861           Puxico         42,971         127,384         170,355           Queen City         23,944         73,455         97,399           Quiman         1,726         1,726           Qulin         17,526         38,784         56,310           Rawenwood         16,813         16,813         16,813           Raymore         418,303         4,857,774         5,276,074           Rayuto	Potosi				99,903	815,413			915,316
Prathersville         4,166         4,166         4,166           Preston         4,241         15,455         19,696           Princeton         39,293         99,222         138,515           Purcell         13,398         13,398           Purdin         8,369         8,369           Purdy         41,395         110,466         151,861           Puxico         42,971         127,384         170,355           Queen City         23,944         73,455         97,399           Quiman         1,726         1,726         1,726           Qulin         17,526         38,784         56,310           Ravenwood         16,813         16,813         16,813           Raymore         418,303         4,857,774         5,276,077           Raytown         1,140,445         5,676,964         6,817,409	Powersville				3,227				
Preson         4,241         15,455         19,696           Princeton         39,293         39,222         13,398           Purcell         13,398         13,398           Purdin         8,369         8,369           Purdy         41,395         110,466         151,861           Puxico         23,944         73,455         97,399           Quiman         1,726         1,726           Qulin         17,526         38,784         56,310           Ravenwood         16,813         16,813         16,813           Raymondville         16,588         16,588         16,588           Raymore         418,303         4,857,774         5,276,077           Raytown         1,140,445         5,676,964         6,817,409           Rayville         7,656         7,656         7,656	Prairie Home				8,256				8,256
Princeton         39,293         99,222         138,515           Purcell         13,398         13,398           Purdin         8,369         8,369           Purdy         41,395         110,466           Puxico         42,971         127,384           Queen City         23,944         73,455         97,399           Quitman         1,726         1,726         1,726           Quin         17,526         38,784         53,871           Ravenwood         16,813         16,813         16,813           Raymondville         16,588         16,588         16,588           Raymondville         11,140,445         5,676,964         6,817,409           Rayville         7,656         7,656         7,656	Prathersville				4,166				4,166
Purcell       13,398       13,398         Purdin       8,369       8,369         Purdy       41,395       110,466       151,861         Puxico       42,971       127,384       170,355         Queen City       23,944       73,455       97,399         Quitman       1,726       1,726         Qulin       17,526       38,784       56,310         Randolph       1,764       52,107       53,871         Ravenwood       16,588       16,588       16,588         Raymondville       16,588       16,588       16,588         Raymondville       11,140,445       5,676,964       6,817,409         Rayville       7,656       7,656       7,656	Preston				4,241	15,455			19,696
Purdin $8,369$ $8,369$ Purdy $41,395$ $110,466$ $151,861$ Puxico $42,971$ $127,384$ $170,355$ Queen City $23,944$ $73,455$ $97,399$ Quitman $1,726$ $1,726$ $1,726$ Qulin $17,526$ $38,784$ $56,310$ Randolph $1,764$ $52,107$ $53,871$ Ravenwood $16,588$ $16,588$ $16,588$ Raymondville $16,588$ $16,588$ Raymone $418,303$ $4,857,774$ $5,276,077$ Raytown $1,140,445$ $5,676,964$ $6,817,409$ Rayville $7,656$ $7,656$ $7,656$	Princeton				39,293	99,222			138,515
Purdy Puxico         41,395 42,971         110,466 127,384         151,861 170,355           Queen City Quitman         23,944         73,455         97,399           Quitman         1,726         1,726           Qulin         17,526         38,784         56,310           Randolph         1,764         52,107         53,871           Ravenwood         16,813         16,813         16,518           Raymondville         16,588         16,588         16,588           Raymondville         11,140,445         5,676,964         6,817,409           Rayville         7,656         7,656         7,656	Purcell				13,398				13,398
Puxico         42,971         127,384         170,355           Queen City         23,944         73,455         97,399           Quitman         1,726         1,726           Qulin         17,526         38,784         56,310           Randolph         1,764         52,107         53,871           Ravenwood         16,813         16,813         16,588           Raymondville         16,588         16,588         16,588           Raymondville         11,140,445         5,676,964         6,817,409           Rayville         7,656         7,656         7,656	Purdin				8,369				8,369
Queen City $23,944$ $73,455$ $97,399$ Quitman $1,726$ $1,726$ Qulin $17,526$ $38,784$ $56,310$ Randolph $1,764$ $52,107$ $53,871$ Ravenwood $16,813$ $16,813$ $16,813$ Raymondville $16,588$ $16,588$ $16,588$ Raymore $418,303$ $4,857,774$ $5,276,077$ Raytown $1,140,445$ $5,676,964$ $6,817,409$ Rayville $7,656$ $7,656$ $7,656$	Purdy				41,395	110,466			151,861
Quitman       1,726       1,726         Qulin       17,526       38,784       56,310         Randolph       1,764       52,107       53,871         Ravenwood       16,813       16,813       16,813         Raymondville       16,588       16,588       16,588         Raymore       418,303       4,857,774       5,276,077         Raytown       1,140,445       5,676,964       6,817,409         Rayville       7,656       7,656       7,656	Puxico				42,971	127,384			170,355
Qulin         17,526         38,784         56,310           Randolph         1,764         52,107         53,871           Ravenwood         16,813         16,813         16,813           Raymondville         16,588         16,588         16,588           Raymore         418,303         4,857,774         5,276,077           Raytown         1,140,445         5,676,964         6,817,409           Rayville         7,656         7,656         7,656	Queen City				23,944	73,455			97,399
Randolph       1,764       52,107       53,871         Ravenwood       16,813       16,813       16,813         Raymondville       16,588       16,588       16,588         Raymore       418,303       4,857,774       5,276,077         Raytown       1,140,445       5,676,964       6,817,409         Rayville       7,656       7,656	Quitman				1,726				1,726
Ravenwood         16,813         16,813           Raymondville         16,588         16,588           Raymore         418,303         4,857,774         5,276,077           Raytown         1,140,445         5,676,964         6,817,409           Rayville         7,656         7,656	Qulin				17,526	38,784			56,310
Raymondville16,58816,588Raymore418,3034,857,7745,276,077Raytown1,140,4455,676,9646,817,409Rayville7,6567,656	Randolph				1,764	52,107			53,871
Raymore418,3034,857,7745,276,077Raytown1,140,4455,676,9646,817,409Rayville7,6567,656	Ravenwood				16,813				16,813
Raytown1,140,4455,676,9646,817,409Rayville7,6567,656	Raymondville				16,588				16,588
Rayville 7,656 7,656	Raymore				418,303	4,857,774			5,276,077
Rayville 7,656 7,656	Raytown				1,140,445	5,676,964			6,817,409
Rea 2.102 2.102									
Ku 2,102 2,102	Rea				2,102				2,102

See page 71 for an explanation of footnote references.

City	Cigarette Tax (a,h)	County Private Car Tax (b,h)	Financial Inst. Tax (c,h)	Fuel Tax and Fee (d,h)	Local Sales Tax (e,h,i)	Local Option Use Tax (f,h,i)	Riverboat Gaming Taxes & Fees (g,h)	Total (Memorandum Only)
(continued from previo		(0,11)	(0,11)	(d,ii)	(e,11,1)	(1,11,1)	(g,11)	Olly)
Redings Mill	\$			5,967	1,529			7,496
Reeds				3,865				3,865
Reeds Spring				17,451	84,072			101,523
Renick				8,294				8,294
Rensselaer				5,442				5,442
Republic				328,908	3,941,806			4,270,714
Revere				4,541				4,541
Rhineland				6,605				6,605
Richards				3,565				3,565
Rich Hill				54,830	150,431			205,261
Richland				67,741	339,241			406,982
Richmond				229,530	1,805,939			2,035,469
Richmond Heights	75,957			360,358	4,708,898			5,145,213
Ridgely				2,402				2,402
Ridgeway				19,891	16,734			36,625
Risco				14,711	12,827			27,538
Ritchey				2,852				2,852
River Bend				375	19,085			19,460
Riverside				111,800	995,917	181,476	9,682,740	10,971,933
Riverview	10,080			118,068	183,369	29,758		341,275
Rives				3,303				3,303
Rocheport				7,806	26,522			34,328
Rockaway Beach				21,654	78,570			100,224
Rock Hill	22,705			178,828	895,936			1,097,469
Rock Port				52,354	386,374	42,177		480,905
Rockville				6,080	8,805			14,885
Rogersville				56,594	548,221			604,815
Rolla				614,245	9,245,644			9,859,889
Roscoe				4,203				4,203
Rosebud				13,661	64,227			77,888

See page 71 for an explanation of footnote references.

City (continued from pre	Cigarette Tax (a,h) evious page)	County Private Car Tax (b,h)	Financial Inst. Tax (c,h)	Fuel Tax and Fee (d,h)	Local Sales Tax (e,h,i)	Local Option Use Tax (f,h,i)	Riverboat Gaming Taxes & Fees (g,h)	Total (Memorandum Only)
Rosendale	\$			6,755				6,755
Rothville	¢			6,733 3,490				6,755 3,490
Rush Hill				4,879				4,879
Rushville				10,508				10,508
Russellville				28,447	40,851			69,298
Russenvine				20,447	40,051			07,270
Rutledge				3,865	14,020			17,885
St. Ann	45,475			510,663	2,107,847			2,663,985
St. Charles				2,263,814	15,930,515		15,076,120	33,270,449
St. Clair				164,754	929,698			1,094,452
St. Elizabeth				11,146	23,903			35,049
St. George	4,127			48,338	75,073			127,538
St. James	,			139,009	665,444			804,453
St. John	23,032			257,865	858,934			1,139,831
St. Joseph				2,776,804	27,454,893		1,988,714	32,220,411
St. Louis		71,762	3,071,337	13,665,332	141,096,220	31,275,917	12,351,419	201,531,987
St. Martins				38,393	44,008			82,401
St. Mary				14,149	32,558			46,707
St. Paul				61,323	52,550			61,323
St. Peters				1,928,301	19,265,099			21,193,400
St. Robert				103,581	4,239,841			4,343,422
				10.771	11.212			22.112
St. Thomas				10,771	11,342	100.005		22,113
Ste. Genevieve				167,982	1,177,118	132,297		1,477,397
Saginaw				10,358	18,515			28,873
Salem				182,168	1,604,671			1,786,839
Salisbury				64,776	177,908			242,684
Sarcoxie				50,815	197,668			248,483
Savannah				178,715	767,567			946,282
Schell City				10,733				10,733
Scotsdale				7,919	6,258			14,177
Scott City				172,298	646,158			818,456
•								

See page 71 for an explanation of footnote references.

City	Cigarette Tax (a,h)	County Private Car Tax (b,h)	Financial Inst. Tax (c,h)	Fuel Tax and Fee (d,h)	Local Sales Tax (e,h,i)	Local Option Use Tax (f,h,i)	Riverboat Gaming Taxes & Fees (g,h)	Total (Memorandum Only)
(continued from previ	ous page)							
Sedalia	\$			763,312	10,674,215			11,437,527
Sedgewickville				7,393				7,393
Seligman				32,913	163,016			195,929
Senath				61,924	46,740			108,664
Seneca				80,125	381,695			461,820
Seymour				68,829	279,745			348,574
Shelbina				72,920	284,611			357,531
Shelbyville				25,595	35,032			60,627
Sheldon				19,853	37,843			57,696
Sheridan				6,943				6,943
Shoal Creek Drive				12,985				12,985
Shoal Creek Estates				1,914				1,914
Shrewsbury	96,985			249,346	1,367,986			1,714,317
Sibley				13,023				13,023
Sikeston				637,700	7,295,462			7,933,162
Silex				7,731	33,082	8,070		48,883
Silver Creek				22,818	53,645			76,463
Skidmore				12,835	11,426			24,261
Slater				78,174	194,522			272,696
Smithton				19,140	14,202			33,342
Smithville				206,937	1,057,558	97,576		1,362,071
South Gifford				2,702				2,702
South Gorin				5,367				5,367
South Greenfield				5,104				5,104
South Lineville				1,389				1,389
South West City				32,088	165,605	44,019		241,712
Sparta				42,934	136,124			179,058
Spickard				11,822	3,964			15,786
Springfield				5,688,715	52,306,462	4,440,085		62,435,262
Stanberry				46,649	115,332			161,981

See page 71 for an explanation of footnote references.

Cite	Cigarette Tax	County Private Car Tax	Financial Inst. Tax	Fuel Tax and Fee	Local Sales Tax	Local Option Use Tax	Riverboat Gaming Taxes & Fees	Total (Memorandum
City (continued from pre	(a,h) evious page)	(b,h)	(c,h)	(d,h)	(e,h,i)	(f,h,i)	(g,h)	Only)
Stark City	\$			5,855				5,855
Steele				84,929	248,250			333,179
Steelville				53,630	462,659			516,289
Stella				6,680	3,664			10,344
Stewartsville				28,485	101,023			129,508
Stockton				73,558	522,613	28,581		624,752
Stotesbury				1,614				1,614
Stotts City				9,382				9,382
Stoutland				6,643	5,459			12,102
Stoutsville				1,651	,			1,651
Stover				36,328	146,363			182,691
Strafford				69,242	490,728			559,970
Strasburg				5,104	., .,,			5,104
Sturgeon				35,428	87,407			122,835
Sugar Creek				144,076	660,260	65,316		869,652
Sullivan				238,349	2,846,874			3,085,223
Summersville				20,416	84,038			104,454
Sumner				5,329	,			5,329
Sunrise Beach				13,811	329,156	57,658		400,625
Sunset Hills	26,488			310,256	2,426,074	- ,,		2,762,818
Sweet Springs				61,098	242,349			303,447
Sycamore Hills	2,313			27,096	,			29,409
Syracuse	_,			6,455				6,455
Tallapoosa				7,656				7,656
Taneyville				13,473	14,029			27,502
Taos				32,651	16,990			49,641
Tarkio				72,619	283,131			355,750
Thayer				82,602	457,685			540,287
Theodosia				9,007	83,018			92,025
Tightwad				2,364	00,010			2,364

See page 71 for an explanation of footnote references.

City	Cigarette Tax (a,h)	County Private Car Tax	Financial Inst. Tax	Fuel Tax and Fee	Local Sales Tax	Local Option Use Tax	Riverboat Gaming Taxes & Fees	Total (Memorandum
(continued from previo		(b,h)	(c,h)	(d,h)	(e,h,i)	(f,h,i)	(g,h)	Only)
Tina	\$			7,243				7,243
Tindall	φ			2,439				2,439
Tipton				122,384	188,741			311,125
Town and Country	34,955			408,846	3,163,010			3,606,811
Tracy	51,955			7,994	26,069			34,063
				.,	,			,
Trenton				233,283	1,454,198			1,687,481
Trimble				16,926	38,653			55,579
Triplett				2,402				2,402
Troy				252,836	3,255,479			3,508,315
Truesdale				14,899	163,980			178,879
_								
Truxton				3,603				3,603
Turney				5,817	10.000			5,817
Tuscumbia				8,181	12,238			20,419
Twin Bridges	1.1.00			1,576	55 <b>7 3</b> 50			1,576
Twin Oaks	1,160			13,586	557,258			572,004
Umber View Heights				1,951				1,951
Union				291,116	3,223,776			3,514,892
Union Star				16,250	-, -, -, -			16,250
Unionville				76,598	214,256			290,854
Unity Village				5,254	5,452			10,706
University City	124,475			1,404,652	4,577,658	356,079		6,462,864
Uplands Park	1,474			17,263	26,812	4,351		49,900
Urbana				15,274	64,631			79,905
Urich				18,727	86,675			105,402
Utica				10,283				10,283
Valley Park	20,884			244,617	771,303			1,036,804
Van Buren	20,004			31,712	229,812			261,524
Vandalia				144,976	408,476			553,452
Vandiver				3,115	78,221			81,336
Vanduser				8,144	70,221			8,144
				0,111				3,111

See page 71 for an explanation of footnote references.

Cite	Cigarette Tax	County Private Car Tax	Financial Inst. Tax	Fuel Tax and Fee	Local Sales Tax	Local Option Use Tax	Riverboat Gaming Taxes & Fees	Total (Memorandum
City (continued from previous	(a,h) page)	(b,h)	(c,h)	(d,h)	(e,h,i)	(f,h,i)	(g,h)	Only)
	Pu60)							
Velda City \$	5 170			40.007	94,191			94,191
Velda Village	5,178			40,907	(2,522)			46,085
Velda Village Hills	3,492			60,648 26,796	63,532			127,672 96,488
Verona Versailles				26,796 96,263	69,692 1,131,270			· · · · · · · · · · · · · · · · · · ·
versames				90,203	1,131,270			1,227,533
Viburnum				30,962	56,014			86,976
Vienna				23,568	155,094	14,674		193,336
Village of Aullville				3,227				3,227
Village of Bradleyville				3,190				3,190
Village of Loch Lloyd				13,811				13,811
Village of Pinhook				1,801				1,801
Village of Plato				2,702				2,702
Vinita Park	6,165			72,207	314,664	15,953		408,989
Vinita Terrace	936			10,959	17,020			28,915
Vista				2,064				2,064
Waco				3,227				3,227
Walker				10,321				10,321
Walnut Grove				23,644	38,654	4,294		66,592
Wardell				16,813	16,113	, -		32,926
Wardsville				36,629	36,490			73,119
Warrensburg				613,231	5,241,867	252,308		6,107,406
Warrenton				198,193	2,517,038			2,715,231
Warsaw				77,686	1,491,674	62,172		1,631,532
Warson Woods	6,354			74,421	191,422			272,197
Washburn				16,813	46,748			63,561
Washington				497,003	7,296,657	506,070		8,299,730
Watson				497,003	1,290,037	500,070		8,299,730 4,541
Watson Waverly				30,249	96,944			127,193
Wayland				30,249 15,950	63,349			79,299
Waynesville				131,616	884,394			1,016,010
waynesvine				151,010	004,394			1,010,010

See page 71 for an explanation of footnote references.

City	Cigarette Tax	County Private Car Tax	Financial Inst. Tax	Fuel Tax and Fee	Local Sales Tax	Local Option Use Tax	Riverboat Gaming Taxes & Fees	Total (Memorandum
City (continued from previous	(a,h) s page)	(b,h)	(c,h)	(d,h)	(e,h,i)	(f,h,i)	(g,h)	Only)
· •				4.616				4.616
Weatherby S Weatherby Lake	\$			4,616 70,293				4,616 70,293
Weaubleau				19,440	57,238			76,678
Webb City				368,239	3,575,647			3,943,886
Webster Groves	74,430			871,809	2,727,408			3,673,647
	,			,,	_,,			-,,
Weldon Spring				197,780	285,282			483,062
Weldon Spring Hgts.				2,965				2,965
Wellington				29,423				29,423
Wellston	7,882			92,322	143,384			243,588
Wellsville				53,404	81,454			134,858
W/ and man with				5 202				5 202
Wentworth Wentzville				5,292 258,803	8,346,383	491,914		5,292 9,097,100
Westboro				6,117	8,540,585	491,914		6,117
West Alton				21,504				21,504
West Line				3,565				3,565
				-,				-,
Weston				61,210	332,918	317,884		712,012
Westphalia				12,009	40,953	11,708		64,670
West Plains				407,795	5,742,208			6,150,003
West Sullivan				3,603	105,492			109,095
Westwood	910			10,658				11,568
Wheatland				14,561	65,882			80,443
Wheaton				27.059	68,447			95,506
Wheeling				10,058	00,447			10,058
Whiteside				2,514				2,514
Whitewater				4,241				4,241
				,				,
Wilbur Park	1,522			17,826	27,686			47,034
Wildwood	105,362			1,234,119	1,920,998			3,260,479
Willard				119,831	710,051	33,037		862,919
Williamsville				14,224	37,049			51,273
Willow Springs				80,576	499,163			579,739

See page 71 for an explanation of footnote references.

	Cigarette Tax	County Private Car Tax	Financial Inst. Tax	Fuel Tax and Fee	Local Sales Tax	Local Option Use Tax	Riverboat Gaming Taxes & Fees	Total (Memorandum
City	(a,h)	(b,h)	(c,h)	(d,h)	(e,h,i)	(f,h,i)	(g,h)	Only)
(continued from prev	ious page)							
Wilson City	\$			6,192				6,192
Winchester	5,290			61,961	96,231			163,482
Windsor				115,853	333,069			448,922
Windsor Place					37,780			37,780
Winfield				27,134	238,660			265,794
Winona				48,413	209,654			258,067
Winston				9,270				9,270
Woods Heights				27,847	26,100	388		54,335
Woodson Terrace	13,422			157,211	1,227,857	39,624		1,438,114
Wooldridge				1,764				1,764
Worth				3,528				3,528
Worthington				3,340				3,340
Wright City				57,495	430,927			488,422
Wyaconda				11,634	7,197			18,831
Wyatt				13,661	10,589			24,250
Zalma				3,490				3,490
TOTALS	\$ 2,533,855	71,762	3,071,337	138,107,689	1,140,578,473	73,743,560	87,361,177	1,445,467,853

(a) See page 5 for a description of cigarette tax. The cigarette tax distribution to Jackson County is distributed to cities within Jackson County by Jackson County and thus are not included on this schedule. The Missouri Department of Revenue distributes St. Louis County cigarette tax to cities within St. Louis County. These distributions are included on this schedule. The total cigarette tax distribution to St. Louis County is included on the "Tax Distribution Summary - Counties" schedule beginning on page 36.

(b) See page 95 for a description of county private car tax.

(c) See page 96 for a description of financial institutions tax. Cities are possible recipients of the tax.

(d) See pages 7, 22, and 25 for a description of fuel tax and fee. The fuel tax and fee amounts include motor fuel tax, vehicle sales tax, and vehicle/driver and motor fuel fees.

(e) See page 11 for a description of local sales tax.

(f) See page 11 for a description of local option use tax.

(g) See page 14 and 28 for a description of riverboat gaming gross receipt tax and admission fees.

(h) The total of tax distributions to cities, counties, and other political subdivisions shown on the respective summaries will not equal tax collections shown on pages 5 through 7 and 11 because of a one to 12 month lag in distributions, investment interest, a 1 to 2 percent collection fee, and vehicle/driver and motor fuel fees that are not included in the tax collections schedules. These fee collections are shown on pages 22, 23, and 25 through 27.

(i) St. Louis County is responsible for distributing the amounts to the cities within St. Louis County. The amounts distributed to St. Louis County are included on the "Tax and Fee Distribution Summary - Counties" schedule beginning on page 36.

# Tax and Fee Distribution Other Political Subdivisions

Fiscal Year Ended June 30, 2009

This schedule provides fiscal year data on the various tax and fee distributions made by the Department of Revenue to other political subdivisions throughout the state of Missouri.



#### DEPARTMENT OF REVENUE TAX AND FEE DISTRIBUTION SUMMARY OTHER POLITICAL SUBDIVISONS FOR YEAR ENDED JUNE 30, 2009

District		Local Sales Tax (b,c,e)	Local Option Use Tax (b,d,e)	Total (Memorandum Only)	District		Local Sales Tax (b,c,e)	Local Option Use Tax (b,d,e)	County Stock (a,e)	Total (Memorandum Only)
And also a District					E's Destado D'stride					
Ambulance Districts Adair County Ambulance District	\$	1,006,676		1,006,676	Fire Protection Districts Bourbon County Fire Protection District	s	8.223			8.223
Andrew County Ambulance District	3	112,090		112,090	Central Jackson County Fire Protection District	э	815,205			815,205
Ava Ambulance District		391,804		391,804	High Ridge Fire Protection District		1,264,251			1,264,251
Barton County Ambulance District		490,758		490,758	Inter City Fire Protection District		77,933			77,933
Big River Ambulance District		555,814		555,814	Orrick Fire Protection District		67,146			67,146
Caldwell County Ambulnace District		180,709		180,709	Prairie Township Fire District		93,501			93,501
Callaway County Ambulance District		1,665,555		1,665,555	Rock Comm Fire Protection District		2,742,361			2,742,361
Cam-MO Ambulance District		590,311		590,311	Saint Clair Fire Protection District		213,690			213,690
Cedar County Ambulance District		442,904		442,904	Smithville Area Fire Protection District		373,193			373,193
Cole Camp Ambulance District		90,416		90,416	SNI Valley Fire Protection District		534,862			534,862
Dade County Ambulance District		184,466		184,466	South Metropolitan Fire Protection District		995,913			995,913
Herman Area Ambulance District		349,959		349,959	Southern Stone Fire District		1,582,844			1,582,844
Iron County Ambulance District		371,808		371,808	Sullivan Fire Protection District		915,062			915,062
Joachim Plattin Ambulance District		773,421		773,421						
Lincoln County Ambulance District		1,786,304		1,786,304						
		F22.011		522.071	School Districts	\$			36.822	26.022
Linn County Ambulance District		533,861		533,861	Brentwood School District	\$				36,822
Maries Osage Ambulance District		153,879		153,879	Cameron R-1 School District				136,194	136,194
Marion County Ambulance District		1,795,230		1,795,230	Center School District				39,523	39,523
Meramec Ambulance District Mid-Missouri Ambulance District		637,865 985,223		637,865 985,223	Columbia Board of Education Jefferson City School District				202,872 1,492,105	202,872 1,492,105
Miller County Ambulance District		1,298,948		1,298,948	Parkway School District				1,258,950	1,258,950
Monroe City Ambulance District		180,513		180,513	Pattonville School District				210,383	210,383
New Haven Ambulance District		74,136		74,136	Springfield R-12 School District				116,170	116,170
New Madrid County Ambulance District		681,188		681,188	Kansas City School District				653,407	653,407
Nodaway County Ambulance District		918,064		918,064	University City School District				33,862	33,862
Noel T. Adams Ambulance District		440,037		440,037						
North Crawford County Ambulance District		37,645		37,645						
Oregon County Ambulance District Osage Ambulance District		30,355 273,460		30,355 273,460	Community Development Districts Branson Hills CDD	s	595.082			595.082
Osage Ambulance District Owensville Area Ambulance District		273,460 370,730		273,460 370,730	Brookside CDD	\$	378,263	2.037		595,082 380,300
					Bryan Road CDD		8,481	718		9,199
Pulaski County Ambulance District		1,605,975		1,605,975	Caledonia CDD		58,725	20,314		79,039
Randolph County Ambulance District		1,253,525		1,253,525	Crossings CDD		60,623	4,505		65,128
Ray County Ambulance District		624,359		624,359						
Rock Township Ambulance District		1,668,577		1,668,577	Grandview Crossing CDD		38,625	41,156		79,781
Salt River Ambulance District		189,280		189,280	KC International Airport CDD Lake Lotawana CDD		438,025 17,612	54,198 6,525		492,223 24,137
St Clair Ambulance District		324,681		324,681	Martin City CDD		247,796	4,120		251,916
St James Ambulance District		253,606		253,606	Performing Arts CDD		217,066	19,581		236,647
St. Francois County Ambulance District		3,217,288		3,217,288						
Ste. Genevieve County Ambulance District		711,149		711,149	Res Inn Downtown/St. Louis CDD		46,423			46,423
Steelville Ambulance District		164,856		164,856	Springdale CDD		26,782	6,704		33,486
					St Charles Riverfront CDD		328,955	23,197		352,152
Taney County Ambulance District		3,107,219		3,107,219	Thirty-ninth Street CDD		104,885	1,145		106,030
Warsaw Lincoln Ambulance District		599,740		599,740	Three Trails Village CDD		83,198	2,148		85,346
Washington Area Ambulance District		1,437,993 641,937		1,437,993 641,937	Westport CDD		365,272	2,204		367,476
Washington County Ambulance District		641,937		641,937	westport CDD		305,272	2,204		367,476
Regional Jail Districts										
Daviess/Dekalb RJD	\$	874,836		874,836						
Tourism Community Districts										
Branson/Lake Area TCED	\$	7,262,564		7,262,564						
Transporation Development Districts										
US Hwy 36 Int 72 corr TDD	\$	2,861,227		2,861,227						

See page 73 for an explanation of footnote references.

# DEPARTMENT OF REVENUE TAX AND FEE DISTRIBUTION SUMMARY OTHER POLITICAL SUBDIVISONS FOR YEAR ENDED JUNE 30, 2009

District	Local Sales Tax (b,c,e)	Local Option Use Tax (b,d,e)	Total (Memorandum Only)	District	Local Sales Tax (b,c,e)	Local Option Use Tax (b,d,e)	County Stock (a,e)	Total (Memorandum Only)
(continued from previous page)	 							
Community Improvement Districts				Community Improvement Districts (Continued)				
1201 Washington CID	\$ 48	1,909	1,957	Miner Gateway CID	22,891	1,634		24,525
2017 Chouteau CID	34,719	3,319	38,038	Mountain Farm CID	7,314	134		7,448
58 Highway Regional Market CID 620 Market CID	69,693 56,587	3,278 4,558	72,971 61,145	North Oak Village CID North Oaks Plaza Shopping Center CID	164,507	21,893 809		186,400 97,473
63 Bypass CID	37,384	2,785	40,169	Northwest Area CID	96,664 32,262	1,535		33,797
8750 Manchester Road CID	44,249	3,792	48,041	Osage Commercial Area CID	41,871	149		42,020
Airport Plaza CID	51,864		51,864	PC I CID	333,339	17,850		351,189
American Center CID	2,752		2,752	Paddock Forest CID	16,422	3,408		19,830
Antioch Center CID	281,902		281,902	Parkville Old Towne Market CID	76,088	289		76,377
Belleau CID	3,515	4,777	8,292	Peachtree CID	6,148	4,513		10,661
Big Spring Plaza CID	51,580	6,048	57,628	Platte City Market CID	59,560	167		59,727
Branson Hills Inf Fac CID	(f)		0	Plaza at Noahs Ark CID	38,773	1,900		40,673
Bridgewood Plaza CID	(f)		0	Plaza on Blvd Jennings CID	207,069	290		207,359
Broadway Hotel CID	271,145	5,913	277,058	Phoenix Center II CID	248,920			248,920
Chambers W. Florissant CID	46,185	408	46,593	Raintree 150 Center CID	49,306			49,306
College Station CID	(f)		0	Raytown Square CID	1,255			1,255
Cozens MLK Grand CID	25,849	4,163	30,012	Red Bridge CID	5,773			5,773
Crestwood Square CID	56,411	2,658	59,069	Richardson Crossing CID	35,221	8,149		43,370
Downtown Springfield CID	119,632	2,913	122,545	Rogers Plaza CID	(f)	(f)		0
East Highway 60 CID	78,714		78,714	Sappington Square CID	22,859	208		23,067
East Hills CID	359,156	8,588	367,744	Shops on Blue Parkway CID	97,009	10,376		107,385
East Main & Highway 47 CID	66,335	2,565	68,900	Simon Square CID	(f)	(f)		0
Elm and 370 CID	29,441	14,699	44,140	Soda Fountain Square CID	3,793	3,879		7,672
Eureka Pointe CID Eureka South I-44 CID	(f) 526	3,749	0 4,275	South 160 CID South Grand CID	104,610 91,873	4,088		104,610 95,961
Fountains CID	(f)		0	Southtowne CID	137.773	3,333		141.106
Grove CID	39,914	672	40,586	Stoneybrooke CID	170,395	1,654		172,049
Hazelwood Community Center CID	197	7,585	7,782	SueMandy Mid Rivers CID	520,181	6,096		526,277
Heers Tower CID	(f)	7,585	0	Surrise Farms CID	520,181	0,090 (f)		520,277
Highway 350 CID	30,090	5,540	35,630	Toad Cove Complex CID	(f)	()		0
Highway 100 CID	7,799	4,599	12,398	Tori Pines Commons CID	810	13,726		14,536
Hilltop CID	397,047		397,047	Town Plaza CID	101,786	11,765		113,551
Historic Downtown Branson CID	306,124		306,124	Truman Road CID	7,699			7,699
I-470 CID	(f)		0	Truman Village CID	1,620	2,165		3,785
Imperial Main CID	983	5,436	6,419	Viaduct Commercial Area CID	72,300	893		73,193
Independence Event Center CID	2,695,241		2,695,241	Victoria Crossings CID	12,329	5,933		18,262
James River Commons CID	69	17,463	17,532	Union CID	26,972	1,561		28,533
Jeter Farm CID		(f)	0	Watson-Laclede Station Road CID	30,685	406		31,091
Kearney West Side CID	58,830		58,830	Wentzville Bluffs CID	203,794	6,936		210,730
Lacledes Landing CID	10,291	119	10,410	Windsor Place CID	2,283			2,283
Langsford Plaza CID	6,498	999	7,497 0	Zumbehl Road/Hwy 94 CID	60,006	1,248		61,254
Lebanon Marketplace CID Liberty Triangle CID	(f) 107,034	3,713	110,747					
Liberty Tri Shop Center CID	63,106	3,713	64,004					
Lincoln Crossings CID	68,197	5,326	73,523					
Logan Estates CID	977	771	1,748					
Loughborough Commons CID	620,090	. / 1	620,090	Totals	\$ 67,897,728	466,237	4,180,288	72,544,253
Manchster Ballas CID	1,666,298	8,702	1,675,000				, ,	1. 1.2
Mayfair Plaza CID	116,158	2,753	118,911					
Midwest Plaza CID	(f)		0					

(a) See page 96 for a description of county stock insurance.
 (b) St. Louis County receives the sales and use tax distributions for the cities and other local political subdivisions within St. Louis County. The county is responsible for distributing the amounts to these entities.

(c) See page 11 for a description of local sales tax.

(d) See page 11 for a description of local option use tax.

(e) The total of tax distributions to counties, cities, and other local political subdivisions shown on the respective summaries will not equal tax collections shown on pages 5 through 7 and 11, because of a one to 12 month lag in distributions, investment interest, a 1 to 2 percent collection fee, and vehicle/driver and motor fuel fees that are not included in the tax collections schedules. These fee collections are shown on pages 22, 23, and 25 through 27.

(f) To preserve confidentiality, amounts not reported because less than six taxpayers in district.

# **Missouri Department of Revenue**

# **Budgetary and Expenditure Comparison Schedules**

Fiscal Year Ended June 30, 2009

The following schedules provide original and final appropriations and a comparison to actual expenditures. Also included are comparative Department expenditures by fund, budget subclass, division, and program specific distributions.



	(in thousands of dollars)										
	_			2009					2008		
	_	Original Appropriation	Final Appropriation	Governor's Reserve	Actual Expenditure	Lapsed Balances	Original Appropriation	Final Appropriation	Governor's Reserve	Actual Expenditure	Lapsed Balances
GENERAL FUND											
Personal Service	\$	37,093	35,768	4,290	30,461	1,017	36,203	31,342	1,086	29,182	1,074
Expense and Equipment		6,712	7,548	572	6,348	628	6,354	11,165	191	10,203	771
Postage		4,385	4,885	470	4,415	0	4,130	4,449	124	4,295	30
County Stock Insurance		500 E	1,508 E		1,508	0	500 E	835 E		835	0
Debt Offset Tax Credits		200 E	275 E		238	37	200 E	250 E		227	23
Emblem Use Fee Distribution		1 E	1 E	1		0	1 E	1 E			1
Fees to Counties & Collection Agency Fees		2,580 E	4,080 E	86	3,928	66	2,580 E	3,880 E		3,380	500
Homestead Preservation Credit		91	91		91	0	1,085	1,085		1,056	29
Payment of Dues to the Multistate Tax Commission		163	163	5	158	0	163	163		163	0
Payment of Fees to Counties for Liens		200	225		186	39	200	200		192	8
Refunds for Overpayment of Tax	-	1,356,000 E	1,440,700 E		1,440,487	213	1,300,000 E	1,300,000 E		1,257,997	42,003
General Fund Total	\$ _	1,407,925	1,495,244	5,424	1,487,820	2,000	1,351,416	1,353,370	1,401	1,307,530	44,439
CHILD ENFORCEMENT COLLECTIONS FUND	1										
Personal Service	\$	24	24		17	7	24	24		19	5
Expense and Equipment	_	2,600	2,600		1,911	689	2,600	2,600		1,960	640
Child Enforcement Collections Fund Total	\$_	2,624	2,624	0	1,928	696	2,624	2,624	0	1,979	645
CONSERVATION COMMISSION FUND											
Personal Service	\$	539	539		539	0	524	524		516	8
Expense and Equipment		16	16		13	3	16	16		10	6
Postage	_	1	1		1	0	1	1		1	0
Conservation Commission Fund Total	\$	556	556	0	553	3	541	541	0	527	14
DEBT OFFSET ESCROW											
Debt Offset Refunds	\$	250 E	270 E		262	8	250 E	300 E		286	14
Debt Offset Escrow Fund Total	\$	250	270	0	262	8	250	300	0	286	14

Appropriations designated with an "E" represent open-ended appropriations.

	(in thousands of dollars)										
				2009					2008		
		Original propriation	Final Appropriation	Governor's Reserve	Actual Expenditure	Lapsed Balances	Original Appropriation	Final Appropriation	Governor's Reserve	Actual Expenditure	Lapsed Balances
(continued from previous page) DEPARTMENT OF REVENUE FEDERAL FUND											
Personal Service Expense and Equipment	\$	249 E 6,170 E	250 E 6,420 E		34 3,641	216 2,779	242 E 6,170 E			29 4,051	213 3,119
Department of Revenue Federal Fund Total	\$	6,419	6,670	0	3,675	2,995	6,412	7,412	0	4,080	3,332
DEPARTMENT OF REVENUE INFORMATION	FUND										
Personal Service	\$	290	290		266	24	281	281		281	0
Expense and Equipment		319	319		314	5	319	319		208	111
Postage		193	193		193	0	185	193		193	0
Department of Revenue Information Fund Total	\$	802	802	0	773	29	785	793	0	682	111
DEPARTMENT OF REVENUE SPECIALTY PLA	TE FUN	D									
Personal Service	\$	2	2		1	1	2 E	2 E			2
Expense and Equipment	φ	3	3		3	0	3 E				3
Refunds of Specialty Plates		5 E	5 E			5	5 E	15 E		15	0
Department of Revenue Specialty Plate Fund Tota	s	10	10	0	4	6	10	20	0	15	5
DIVISION OF AGING-ELDERLY HOME DELIVERED MEALS TRUST FUND											
Personal Service Division of Aging-Elderly Home	\$	13	13		12	1	12	12		12	0
Delivered Meals Trust Fund Total	\$	13	13	0	12	1	12	12	0	12	0
FAIR SHARE FUND											
Refunds of Tobacco and Cigarette Tax	\$	11 E	11 E			11	11 E	L 11 E		9	2
Fair Share Fund Total	\$	11	11	0	0	11	11	11	0	9	2

Appropriations designated with an "E" represent open-ended appropriations.

	(in thousands of dollars)										
				2009					2008		
		Original Appropriation	Final Appropriation	Governor's Reserve	Actual Expenditure	Lapsed Balances	Original Appropriation	Final Appropriation	Governor's Reserve	Actual Expenditure	Lapsed Balances
(continued from previous page) FEDERAL AND OTHER FUNDS											
Refunds of Taxes and Fees Credited to Federal and Other Funds	\$	25 E	25 E		10	15	50 E	50 E		11	39
Federal and Other Funds Total	\$	25	25	0	10	15	50	50	0	11	39
HEALTH INITIATIVES FUND											
Personal Service Expense and Equipment Postage Refunds of Tobacco and Cigarette Tax	\$	49 4 5 25 E	49 4 5 25 E	1	44 3 5 4	4 1 0 20	48 4 5 25 E	48 4 5 25 E		40 2 5 14	8 2 0 11
Health Initiatives Fund Total	\$	83	83	2	56	25	82	82	0	61	21
INCOME TAX DESIGNATIONS											
Income Tax Designations Distributions	\$	32 E	49 E		30	19	32 E	36 E		28	8
Income Tax Designations Fund Total	\$	32	49	0	30	19	32	36	0	28	8
MOTOR FUEL TAX FUND											
Refunds for Aviation Trust Fund Distributions of Funds Accruing	\$	50 E	75 E		58	17	158 E	158 E		16	142
to the Motor Fuel Tax Fund		188,000 E	188,000 E		181,390	6,610	188,000 E	189,736 E		189,735	1
Motor Fuel Tax Fund Total	\$	188,050	188,075	0	181,448	6,627	188,158	189,894	0	189,751	143
MOTOR VEHICLE COMMISSION FUND											
Personal Service Expense and Equipment Postage Refunds of Fees Credited to Motor Vehicle	\$	730 381 43	702 409 43		701 368 43	1 41 0	709 381 41	709 381 43		706 348 43	3 33 0
Commission Fund		5 E	5 E		1	4	12 E	12 E		3	9
Motor Vehicle Commission Fund Total	\$	1,159	1,159	0	1,113	46	1,143	1,145	0	1,100	45

Appropriations designated with an "E" represent open-ended appropriations.

	(in thousands of dollars)											
	_			2009					2008			
	_	Original Appropriation	Final Appropriation	Governor's Reserve	Actual Expenditure	Lapsed Balances	Original Appropriation	Final Appropriation	Governor's Reserve	Actual Expenditure	Lapsed Balances	
(continued from previous page) PETROLEUM INSPECTION FUND												
Personal Service Expense and Equipment	\$	33 3	33 3		33 3	0 0	32	32 3		31	1 3	
Petroleum Inspection Fund Total	\$	36	36	0	36	0	35	35	0	31	4	
PETROLEUM STORAGE TANK INSURANCE FUND												
Personal Service Expense and Equipment	\$	26 1	26 1		24 1	2 0	26 1	26 1		24	2 1	
Petroleum Storage Tank Insurance Fund Total	\$	27	27	0	25	2	27	27	0	24	3	
STATE HIGHWAYS AND TRANSPORTATION DEPARTMENT FUND												
Personal Service Expense and Equipment Postage Refunds of Any Tax or Fee Credited to State Highways	\$	6,773 3,267 1,790	6,707 3,333 1,960	203 98 54	6,491 3,190 1,906	13 45 0	6,576 3,267 1,719	6,576 3,267 1,790	197 98 52	6,378 3,154 1,738	1 15 0	
and Transportation Department Fund Refunds of Motor Fuel Tax		2,290 E 10,414 E	2,290 E 11,414 E		1,321 11,297	969 117	1,791 E 10,414 E	, · · ·		1,599 9,325	192 1,089	
State Highways and Transportation Department Fund Total	\$ _	24,534	25,704	355	24,205	1,144	23,767	23,838	347	22,194	1,297	
STATE SCHOOL MONEY FUND												
Refunds of Tobacco and Cigarette Tax	\$	25 E	25 E		0	25	50	E 50 E	3	21	29	
State School Money Fund Total	\$	25	25	0	0	25	50	50	0	21	29	

Appropriations designated with an "E" represent open-ended appropriations.

		(in thousands of dollars)											
	_			2009					2008				
	_	Original Appropriation	Final Appropriation	Governor's Reserve	Actual Expenditure	Lapsed Balances	Original Appropriation	Final Appropriation	Governor's Reserve	Actual Expenditure	Lapsed Balances		
(continued from previous page) WORKERS' COMPENSATION FUND													
Refunds - Overpayment and Errors of the Workers' Compensation Fund Refunds - Overpayment and Errors of the	\$	450 E	2,058 E		2,058	0	450 E	1,272 E		1,271	1		
Workers' Compensation-Second Injury Fund						0	249 E	249 E			249		
Workers' Compensation Fund Total	\$	450	2,058	0	2,058	0	699	1,521	0	1,271	250		
TOTAL BUDGETED GOVERNMENTAL FUNDS	\$	1,633,031	1,723,441	5,781	1,704,008	13,652	1,576,104	1,581,761	1,748	1,529,612	50,401		

Appropriations designated with an "E" represent open-ended appropriations.

#### DEPARTMENT OF REVENUE EXPENSE AND EQUIPMENT EXPENDITURES BY SUBCLASS FOR THE LAST TEN FISCAL YEARS (2000 - 2009)

	-	(in thousands of dollars)									
	-	2009	2008	2007 (b)	2006 (a)	2005	2004	2003	2002	2001	2000
Travel	\$	261	289	303	429	606	640	603	700	888	1,067
Fuel and Utilities					83	115	122	141	92	97	41
Supplies		9,542	10,392	9,699	5,205	9,639	11,773	12,016	10,661	11,933	11,186
Professional Development		287	287	314	291	309	364	330	453	676	659
Communication Services and Supplies		714	648	632	1,353	1,542	1,584	1,708	1,858	2,210	2,329
Professional Services		14,953	15,650	11,933	23,111	29,032	24,377	13,873	13,814	12,647	13,311
Maintenance and Repair Services		568	317	361	1,773	2,297	2,118	1,890	1,910	1,406	1,529
Janitorial Services			1	1	54	93	93	96	77	75	48
Computer Equipment		98	1,155	1,182	2,847	1,774	999	650	987	3,198	2,135
Office Equipment		141	508	601	75	334	259	94	86	323	523
Other Equipment		41	598	280	71	44	221	59	120	503	668
Property\Lease\Rental		18	74	35	142	250	459	631	622	737	567
Other Expenses		7	26	43	40	59	80	64	80	101	170
Total	\$	26,630	29,945	25,384	35,474	46,094	43,089	32,155	31,460	34,794	34,233

(a) In Fiscal Year 2006, the Department of Public Safety, Highway Patrol was appropriated \$10,003,876 and incurred \$9,846,037 in Department of Revenue related expenditures.

(b) In Fiscal Year 2007, the Department's information technology staff was consolidated with the Office of Administration. Personal service and expense and equipment were transferred to the Office of Administration.

#### DEPARTMENT OF REVENUE GENERAL GOVERNMENTAL EXPENDITURES BY DIVISION FOR FISCAL YEARS (2006-2009)

	(in thousands of dollars)								
		2009	2008	2007 (c)	2006				
(a) Customer Services Division									
Personal Service									
Taxation	\$	13,713	13,523	13,404	19,826				
Motor Vehicle, Driver License, Customer Assistance		10,708	10,213	11,034	10,577				
Expense and Equipment (b)									
Taxation		1,991	2,547	8,207	8,360				
Motor Vehicle, Driver License, Customer Assistance		7,251	9,747	6,889	5,516				
Fees to Counties & Collection Agency Fees		3,928	3,380	2,717	2.435				
Payment of Fees to Counties for Liens		186	192	173	146				
Contingency Payments					3,241				
Tax Data Matching Payment of Dues to the					5,400				
Multistate Tax Commission		158	163	163	163				
Total	\$	37,935	39,765	42,587	55,664				
Fiscal Services Division									
Personal Service	\$	9,750	9,026	9,671	10,136				
Expense and Equipment (d)		12,827	13,619	6,894	9,875				
Total	\$	22,577	22,645	16,565	20,011				
Legal Services Division									
Personal Service	\$	4,453	4,456	4,299	4,195				
Expense and Equipment		289	297	341	338				
Total	\$	4,742	4,753	4,640	4,533				
	Ψ	.,,2		1,010	1,000				
Total Personal Service	\$	38,624	37,218	38,408	44,734				
Total Expense and Equipment	φ	26.630	29,945	25,384	35,474				
roun Expense und Equipment		20,000	27,745	25,504	55,474				
TOTAL EXPENDITURES	\$	65,254	67,163	63,792	80,208				

(a) Effective July 1, 2005 (beginning of Fiscal Year 2006), the Department of Revenue (Department) underwent a major reorganization. The prior divisiona organization's expenditures are shown on page 81 for informational purposes.

(b) In Fiscal Year 2006, the Department of Public Safety, Highway Patrol was appropriated \$10,003,876 and incurred \$9,846,037 in actual expenditures for Department related expenditures.

(c) In Fiscal Year 2007, the Department's information technology staff was consolidated with the Office of Administration. Personal service and expense and equipment funds were transferred to the Office of Administration.

(d) In Fiscal Year 2008, the Division of Fiscal Services incurred the Child Support Enforcement expenses that were previously reported by the Taxation Bure

#### DEPARTMENT OF REVENUE GENERAL GOVERNMENTAL EXPENDITURES BY DIVISION FOR FISCAL YEARS 2000 - 2005

	(in thousands of dollars)										
	(a)	2005	2004	2003	2002	2001	2000				
Division of Administration Personal Service	\$	8,845	8,265	8,234	8,808	9,002	8,620				
Expense and Equipment	÷	7,164	7,381	8,783	7,770	9,477	10,604				
Total	\$	16,009	15,646	17,017	16,578	18,479	19,224				
Division of Motor Vehicle and Driver Licensing Including Branch Offices											
Personal Service Expense and Equipment Commercial Driver License	\$	18,535 14,312	17,975 15,984	17,797 14,909	18,493 13,818	18,399 15,379	17,725 12,094				
Information System Fees Problem Driver Point System	-	267 39	267 58	253 86	275 59	264 84	267 137				
Total	\$	33,153	34,284	33,045	32,645	34,126	30,223				
Division of Taxation and Collection Personal Service Expense and Equipment Fees to Counties & Collection Agency Fees Payment of Fees to Counties for Liens Contingency Payments Contract Auditors Tax Data Matching	\$	25,568 15,034 2,897 160 5,970 3 85	24,909 14,534 2,580 173 1,950	24,436 5,503 2,292 172	25,399 7,040 2,097 169	26,242 7,085 2,155 142	25,535 8,389 2,352 196				
Payment of Dues to the Multistate Tax Commission	-	163	162	157	232	208	194				
Total	\$	49,880	44,308	32,560	34,937	35,832	36,666				
Total Personal Service Total Expense and Equipment	\$	52,948 46,094	51,149 43,089	50,467 32,155	52,700 31,460	53,643 34,794	51,880 34,233				
TOTAL EXPENDITURES	\$	99,042	94,238	82,622	84,160	88,437	86,113				

(a) Effective July 1, 2005 (beginning of Fiscal Year 2006), the Department underwent a major reorganization. The organizational expenditures are shown on page 80.

#### DEPARTMENT OF REVENUE GENERAL GOVERNMENTAL EXPENDITURES BY FUND (PERSONAL SERVICE AND EXPENSE AND EQUIPMENT) FOR THE LAST TEN FISCAL YEARS (2000 - 2009)

		(in thousands of dollars)											
	2	2009	2008	2007 (b)	2006 (a)	2005	2004	2003	2002	2001	2000		
General Fund	\$ 4	45,497	47,416	45,571	56,188	43,660	40,595	36,106	36,280	40,003	42,579		
Child Support Enforcement Collections Fund		1,929	1,979	2,058	2,622	2,622	2,398						
Conservation Commission Fund		553	527	517	490	711	546	505	505	493	474		
Department of Revenue Federal Fund		3,675	4,081	3,578	5,012	6,322	5,771	836	495	173	37		
Department of Revenue Information Fund		773	682	699	723	882	957	849	892	920	905		
Department of Revenue Specialty Plate		4		3	5								
Division of Aging-Elderly Home Delivered Meals Trust Fund		12	12	11	11	15	14		11	21	21		
Health Initiatives Fund		52	46	50	50	51	49	48	48	46	47		
Motor Vehicle Commission Fund		1,112	1,096	804	612	940	730	636	665	653	648		
Petroleum Inspection Fund		35	30	30	32	32	31	31	30	31	29		
Petroleum Storage Tank Insurance Fund		25	24	37	25	25	23	23	23	23	22		
State Highways and Transportation Department Fund	1	11,587	11,270	10,434	14,438	43,782	43,124	43,588	45,211	46,074	41,351		
Total	\$_6	55,254	67,163	63,792	80,208	99,042	94,238	82,622	84,160	88,437	86,113		

(a) In Fiscal Year 2006, the Department of Public Safety, Highway Patrol was appropriated \$10,003,876 and incurred \$9,846,037 in actual expenditures for Department of Revenue related expenditures.

(b) In Fiscal Year 2007, the Department's information technology staff was consolidated with the Office of Administration. Personal service and expense and equipment fun were transferred to the Office of Administration.

#### DEPARTMENT OF REVENUE PROGRAM SPECIFIC DISTRIBUTIONS FOR THE LAST TEN FISCAL YEARS (2000 - 2009)

	(in thousands of dollars)											
	2009	2008	2007	2006	2005	2004	2003	2002	2001	2000		
Refunds for Overpayment of Tax	\$ 1,440,487	1,257,997	1,207,944	1,127,563	1,071,059	1,075,035	1,160,194	1,116,641	1,001,178	999,421		
Refunds Required by Article X							5,950		98,856	178,843		
County Stock Insurance Tax	1,508	835	2,615	780	150		150	150	150	5,226		
Refunds for Aviation Trust Fund	58	16	26	25	68	53	58	158	15	12		
Distribution of Funds Accruing to the Motor Fuel Tax Fund	181,390	189,735	188,864	186,970	190,669	188,472	181,562	175,915	175,550	158,125		
Distribution of Income Tax Check-offs	30	28	30	18	32							
Distribution of Homestead Preservation Tax Credit	91	1,056	2,953									
Refunds of Any Tax or Fee Credited to the State Highways and Transportation Department Fund	1,321	1,599	2,210	1,991	1,791	1,493	1,264	2,256	2,148	2,011		
Refunds of Tobacco and Cigarette Tax	4	44	31	49	84	150	40	363	40	66		
Refunds of Motor Fuel Tax (a)	11,297	9,325	8,908	9,552	9,766	9,612	9,622	33,510	44,219	42,063		
Refunds of Fees Credited to Motor Vehicle Commission Fund	1	3	3	2	1	1	6	7	8	5		
Refunds-Overpayment and Errors of the Workers' Compensation Fund	2,058	1,271	78	148	314	668	340	526	1,670	1,171		
Refunds-Overpayment and Errors of the Workers' Compensation-Second Injury Fund					10	10	505	701	149	499		
Receipts from Gasoline Taxes for Distribution to Counties										28,895		
Refunds-Federal and Other Funds	9	11	15	12	292	6	232	405	22	175		
Refunds-Debt Offset	262	286	250	206	251	288	277	313	163	123		
Debt Offset Tax Credits	238	227	658	192								
Refunds of Specialty Plates		15		5								
Total Program Specific Distributions	\$ 1,638,754	1,462,448	1,414,585	1,327,513	1,274,487	1,275,788	1,360,200	1,330,945	1,324,168	1,416,635		

(a) Fiscal Years 2000-2002 include the Highway Reciprocity Commission's special fuel tax refunds. Starting in Fiscal Year 2003, the special fuel tax refunds are paid from the Missouri Department of Transportation's appropriations as part of the Motor Carrier Unit consolidation.

**Missouri Department of Revenue** 

# **Fund Descriptions** Fiscal Year Ended June 30, 2009

The Fund Descriptions provide detail information about the state and non-state funds and the collections the Department of Revenue deposits to these funds.



# **State Fund Descriptions**

#### **GENERAL FUND**

The General Fund is the state of Missouri's primary operating fund. In Fiscal Year 2009, the Missouri Department of Revenue received approximately 70 percent of its operational funding from the General Fund.

#### AFTER-SCHOOL READING AND ASSESSMENT GRANT PROGRAM FUND

The After-School Reading and Assessment Grant Program Fund, as authorized by Sections 167.680 and 143.1004, RSMo, receives contributions that individuals or corporations designate on income tax returns, gifts, donations, appropriations, transfers, and bequests. The Department of Secondary and Elementary Education uses the money to award grants to school districts for the development and implementation of after-school retreat programs.

#### ANTITERRORISM FUND

The Antiterrorism Fund, as authorized by Sections 41.033 and 301.3123, RSMo, receives monetary donations from individuals conducting motor vehicle transactions. The Missouri Office of Homeland Security uses money from the fund for antiterrorism activities.

#### **AVIATION TRUST FUND**

The Aviation Trust Fund, as authorized by Section 155.090, RSMo, receives collections from a use tax imposed on each gallon of aviation fuel used in propelling aircraft with reciprocating engines. It also receives sales and use tax imposed on aviation fuel, as authorized by Section 144.805, RSMo.

#### **BLIND PENSION FUND**

The Blind Pension Fund, as authorized by Section 209.130, RSMo, receives collections of a 3 cent tax on each \$100 valuation of taxable property in the state of Missouri. Also, as authorized by Section 137.1021, RSMo, this fund receives six-tenths of 1 percent of the County Private Car Tax Trust Fund balance.

# **BLINDNESS EDUCATION, SCREENING, AND TREATMENT PROGRAM FUND**

The Blindness Education, Screening, and Treatment Program Fund, as authorized by Sections 301.020 and 302.171, RSMo, receives monetary donations from motor vehicle registrants and drivers' license applicants. The Department of Health and Senior Services receives funds collected for the purpose of blindness education, screening, and treatment.

#### BOLL WEEVIL SUPPRESSION AND ERADICATION FUND

The Boll Weevil Suppression and Eradication Fund, as authorized by Section 263.537, RSMo, receives a 1 percent collection fee from assessments levied on cotton growers by the Department of Agriculture. The Department of Agriculture uses these funds to administer the Boll Weevil Suppression and Eradication Program.

#### BREAST CANCER AWARENESS TRUST FUND

The Breast Cancer Awareness Trust Fund, as authorized by Section 143.1009, RSMo, receives contributions designated on income tax returns, gifts, bequests, other contributions, grants, and federal funds. The Friends of the Missouri Women's Council uses these funds to provide breast cancer services.

#### CHILD SUPPORT ENFORCEMENT FUND

The Child Support Enforcement Fund, as authorized by Section 208.170, RSMo, receives moneys collected pursuant to Sections 454.405 and 454.420, RSMo. The fund consists of moneys from various sources including federal receipts and moneys collected from individuals with child support obligations on behalf of recipients of public assistance. The Department of Revenue receives appropriations from the fund.

#### CHILDHOOD LEAD TESTING FUND

The Childhood Lead Testing Fund, as authorized by Section 143.1006, RSMo, receives contributions that individuals or corporations designate on income tax returns and appropriations, gifts, other contributions, grants, bequests, and other aid received from federal, private, or other sources related to lead testing, education, and screenings. The state uses the money for the administration of childhood lead programs, the administration of blood tests to uninsured children, educational materials, and analysis of lead blood test reports and case management.

#### **CHILDREN'S TRUST FUND**

The Children's Trust Fund, as authorized by Section 451.151, RSMo, receives a \$15 portion of fees that county recorders of deeds charge for the issuance of marriage licenses and a \$7 portion of fees charged for a certified copy of a marriage license. The fund also receives contributions from individuals conducting motor vehicle transactions, as authorized by Section 301.463, RSMo, and contributions of \$2 or more that taxpayers designate on their income tax return, as authorized by Section 143.1000, RSMo.

## CIRCUIT COURTS ESCROW FUND

The Circuit Courts Escrow Fund, as authorized by Section 488.5028, RSMo, receives income tax refunds that the Department of Revenue offsets as instructed by the Office of State Courts Administrator (OSCA). If a person fails to pay court costs, fines, fees, or other sums ordered by a court, the court may report such delinquencies in excess \$25 to OSCA and request a setoff of an income tax.

# **Fund Descriptions**

#### **CONSERVATION COMMISSION FUND**

The Conservation Commission Fund, as authorized by Article IV, Section 43(a), Constitution of Missouri, receives one-eighth of 1 percent of sales/use tax collections. The Department of Revenue receives appropriations from this fund.

#### **CRIME VICTIMS' COMPENSATION FUND**

The Crime Victims' Compensation Fund, as authorized by Section 595.045, RSMo, receives 50 percent or 75 percent of the remaining money from the \$7.50 surcharge assessed as court costs in each court proceeding filed in any court in the state for violation of any criminal or traffic law of the state, including an infraction and violation of a municipal ordinance after the Department deposits the maximum amount into the State Forensic Laboratory Fund. The fund receives 50 percent if the balance of the money exceeds \$1 million plus the previous 12 months expenditures paid pursuant to Sections 595.010 to 595.075, RSMo, excluding Section 595.050 and 595.055, RSMo. The fund receives 75 percent if the balance of the money is less than \$1 million plus the previous 12 months expenditures paid pursuant to Sections 595.010 to 595.050 and 595.055, RSMo. The fund receives 100 percent of the judgment amounts entered by the courts for various convictions. These judgment amounts are as follows:

- A. Sixty-eight dollars for the conviction of a Class A or B felony;
- B. Forty-six dollars for the conviction of a Class C or D felony; and
- C. Ten dollars for the conviction of various misdemeanors.

#### **CRIMINAL RECORD SYSTEM FUND**

The Criminal Record System Fund, as authorized by Section 43.530, RSMo, receives fees the Department of Revenue collects on behalf of the state highway patrol's central repository. These fees are for criminal record checks and fingerprint searches.

#### **DEBT OFFSET ESCROW FUND**

The Debt Offset Escrow Fund, as authorized by Section 143.784, RSMo, receives income tax refunds that the Department offsets from a debtor identified by a state agency.

#### DEPARTMENT OF REVENUE FEDERAL FUND

The Motor Vehicle, Driver License, and Criminal Investigation Bureaus, and the General Counsel's Office enter into contracts for federal grants from the Federal Highway Administration and the National Highway Traffic Safety Administration. These grants are for various driver licensing programs and highway use tax compliance. All Department of Revenue appropriations pertaining to grant expenditures are charged to this fund. The Department of Revenue transmits all reimbursement receipts to this fund. The Department of Social Services also deposits federal receipts to the fund that are appropriated to the Department to perform oversight of and payment to the vendor that collects and disburses child support funds.

#### DEPARTMENT OF REVENUE (DOR) INFORMATION FUND

The Department of Revenue (DOR) Information Fund, as authorized by Section 32.067, RSMo, receives fees that the Department of Revenue charges for information sold to individuals, businesses, federal, state, and local governments. The Department receives appropriations from the fund.

#### DEPARTMENT OF REVENUE SPECIALTY PLATE FUND

The Department of Revenue Specialty Plate Fund, as authorized by Section 301.3150, RSMo, receives applications fees to defray the Department of Revenue's (Department) cost for issuing, developing, and programming specialty plates. The Department receives appropriations from the fund.

#### DEPUTY SHERIFF SALARY SUPPLEMENTATION FUND

The Deputy Sheriff Salary Supplementation Fund, as authorized by Section 57.278, RSMo, receives monies collected by county sheriffs for services rendered. The funds are used to supplement the salaries and employee benefits of county deputy sheriffs.

#### DIVISION OF AGING-ELDERLY HOME DELIVERED MEALS TRUST FUND

The Division of Aging-Elderly Home Delivered Meals Trust Fund, as authorized by Section 143.1002, RSMo, receives contributions of \$2 or more that taxpayers designate on income tax returns. An individual or corporation entitled to a tax refund may designate a portion of the refund due for credit to this fund. The Department of Revenue receives appropriations from this fund.

## DNA PROFILING ANALYSIS FUND

The DNA Profiling Analysis Fund, as authorized by Section 488.5050, RSMo, receives collections of a \$30 surcharge assessed in each felony circuit court proceeding and a \$15 surcharge assessed in each misdemeanor court proceeding.

#### DOMESTIC RELATIONS RESOLUTION FUND

The Domestic Relations Resolution Fund, as authorized by Section 452.552, RSMo, receives collections of a \$3 surcharge that is charged by courts for filing an action for the dissolution of marriage.

## FAIR SHARE FUND

The Fair Share Fund, as authorized by Section 149.015, RSMo, receives collections of an additional 2 mills per cigarette tax (4 cents per pack of 20 cigarettes).

# **Fund Descriptions**

#### FEDERAL SURPLUS PROPERTY

The Federal Surplus Property Fund, as authorized by Section 34.032, RSMo, receives proceeds from the Department of Revenue's (Department) vendor for recycling the Department's confidential records.

#### GAMING COMMISSION FUND

The Gaming Commission Fund, as authorized by Sections 313.820 and 313.835, RSMo, receives 50 percent of the \$2 admission fee that the Missouri Department of Revenue collects from gaming boats for each person embarking on an excursion gambling boat.

#### GAMING PROCEEDS FOR EDUCATION FUND

The Gaming Proceeds for Education Fund, as authorized by Section 313.822, RSMo, receives 90 percent of the collections of a 20 percent tax on the adjusted gross gaming receipts of gambling boats.

# HAZARDOUS WASTE FUND

The Hazardous Waste Fund, as authorized by Section 260.262, RSMo, receives 96 percent of the collections from fees imposed on the sale of lead-acid batteries.

#### **HEAD INJURY FUND**

The Head Injury Fund, as authorized by Section 304.028, RSMo, receives a \$2 surcharge collected by court clerks in all criminal cases.

#### HEALTH INITIATIVES FUND

The Health Initiatives Fund, as authorized by Sections 149.015 and 149.160, RSMo, receives collections of an additional 2 mills per cigarette tax (4 cents per pack of 20 cigarettes) and a 10 percent tax on tobacco products other than cigarettes. The Department of Revenue receives appropriations from the fund.

#### INCOME TAX IRREVOCABLE DESIGNATION FUNDS

As authorized by Section 143.1005, RSMo, various funds receive contributions that taxpayers designate on income tax returns. An individual or corporation entitled to a tax refund may designate a portion of the refund, not to exceed \$200, due for credit to the following funds: the American Cancer Society Fund, Heartland Division Inc. Fund, the ALS Lou Gehrig's Disease Fund, the American Lung Association of Missouri Fund, the Muscular Dystrophy Association Fund, the Arthritis Foundation Fund, the American Diabetes Association Gateway Area Fund, the American Heart Association Fund, the March of Dimes Fund, or the National Multiple Sclerosis Society Fund. Organizations applying for the first time must meet eligibility requirements and submit a \$1,000 application fee to be included on the income tax return which is deposited in that organization's fund. The Missouri Department of Revenue distributes the collections and accrued interest to the applicable organizations semiannually.

#### INDEPENDENT LIVING CENTER FUND

The Independent Living Center Fund, as authorized by Sections 178.653 and 488.5332, RSMo, receives a \$1 surcharge from all criminal cases including violations of any county ordinance or any violation of criminal or traffic laws of this state, including infractions except when the court dismisses the proceeding or when the defendant or the state, county, or municipality must pay the costs.

#### LOCAL RECORDS PRESERVATION FUND

The Local Records Preservation Fund, as authorized by Section 59.319, RSMo, receives 25 percent of a \$4 user fee that county recorders of deeds charge for the recording of any instrument. The Secretary of State uses the money for preservation of local records.

#### MISSOURI CASA FUND

The Missouri CASA (Court-Appointed Special Advocate) Fund, as authorized by Section 488.636, RSMo, receives collections of a \$2 surcharge collected by associate and circuit courts for each domestic relations petition filed.

#### MISSOURI COMMUNITY COLLEGE JOB TRAINING PROGRAM FUND

The Missouri Community College Job Training Program Fund, as authorized by Section 178.896, RSMo, receives a portion of withholding taxes remitted by an employer who has entered into a project agreement with a junior college district to provide education and training for the creation of jobs. The Department of Economic Development must approve the project agreement.

#### MISSOURI COMMUNITY COLLEGE JOB RETENTION TRAINING PROGRAM FUND

The Missouri Community College Job Retention Training Program Fund, as authorized by Section 178.764, RSMo, receives a portion of withholding taxes remitted by an employer who has entered into a project agreement with a junior college district to provide education and training for the retention of jobs. The Department of Economic Development must approve the project agreement.

#### MISSOURI HOUSING TRUST FUND

The Missouri Housing Trust Fund, as authorized by Section 59.319, RSMo, receives fees that county recorders of deeds charge for the recording of any instrument.

#### MISSOURI MILITARY FAMILY RELIEF FUND

The Missouri Military Family Relief Fund, as authorized by Sections 41.218 and 143.1004, RSMo, receives contributions that individuals or corporations designate on income tax returns, gifts, donations, appropriations, transfers, and bequests. The Adjutant General makes grants to families of persons who are members of the Missouri National Guard or Missouri residents who are members of the reserves of the armed forces of the United States and who have been called to active duty as a result of the September 11, 2001, terrorist attacks.

# **Fund Descriptions**

#### MISSOURI OFFICE OF PROSECUTION SERVICES FUND

The Missouri Office of Prosecution Services Fund, as authorized by Section 56.765, RSMo, receives one-half of a \$1 surcharge assessed in each criminal court proceeding filed in the state except when the court dismisses a proceeding or defendant or when the state, county, or municipality must pay the costs.

#### MISSOURI PUBLIC HEALTH SERVICES

The Missouri Public Health Services Fund, as authorized by Sections 192.900 and 143.1007, RSMo, receives contributions that individuals or corporations designate on income tax returns. The Department of Health and Senior Services administers the fund and uses the money to educate the public, collect statistics, and provide services to detect, test, and prevent cervical cancer.

#### MISSOURI STATE WATER PATROL FUND

The Missouri State Water Patrol Fund, as authorized by Section 306.030, receives marine registration fees in excess of \$2 million annually. The Department of Revenue deposits the first \$2 million into the General Revenue Fund.

#### MOTOR FUEL TAX FUND

The Motor Fuel Tax Fund, as authorized by Section 142.345, RSMo, accounts for motor fuel tax collections and its distributions to the State Highways and Transportation Department Fund and the agency fund, Fuel Tax and Bonds Non-State Fund.

#### MOTOR VEHICLE COMMISSION FUND

The Motor Vehicle Commission Fund, as authorized by Section 301.560, RSMo, receives fees that the Department of Revenue (Department) collects from manufacturers, motor vehicle dealers, and boat dealers. The Department receives appropriations from the fund.

#### MOTORCYCLE SAFETY TRUST FUND

The Motorcycle Safety Trust Fund, as authorized by Section 302.137, RSMo, receives a \$1 surcharge from all criminal cases including violations of any county ordinance or any violation of criminal or traffic laws of this state, including infractions except when the court dismisses the proceeding or when the defendant or the state, county, or municipality must pay the costs.

#### NATIONAL GUARD TRUST FUND

The National Guard Trust Fund, as authorized by Section 143.1003, RSMo, receives contributions designated on income tax returns, gifts, bequests, other contributions, grants, and federal funds. The Adjutant General uses the money to provide the appropriate uniformed honor detail to attend and render the appropriate services and coordinate the appropriate detail with a recognized veteran's organization for any deceased person who served in the armed forces of the United States during a time of war or is otherwise entitled to military honors at the person's burial, interment, or memorial service.

#### **ORGAN DONOR PROGRAM FUND**

The Organ Donor Program Fund, as authorized by Section 194.297, RSMo, receives monetary donations from drivers' license applicants. The Department of Health and Senior Services uses money from the fund for implementation of organ donation awareness programs.

#### PARKS SALES TAX FUND

The Parks Sales Tax Fund, as authorized by Article IV, Sections 47(a) and 47(b) of the Constitution of Missouri, receives 50 percent of the one-tenth of 1 percent sales and use and motor vehicle sales tax collections.

#### PETROLEUM INSPECTION FUND

The Petroleum Inspection Fund, as authorized by Section 414.082, RSMo, receives fees for the inspection of motor fuel. The Department of Revenue receives appropriations from the fund.

#### PETROLEUM STORAGE TANK INSURANCE FUND

The Petroleum Storage Tank Insurance Fund, as authorized by Section 319.129, RSMo, receives fees that the Department of Revenue (Department) collects from owners and operators of underground and aboveground storage tanks. This fund supercedes the Underground Storage Tank Insurance Fund. The Department receives appropriations from this fund.

#### PUTATIVE FATHER REGISTRY FUND

The Putative Father Registry Fund, as authorized by Section 453.020, RSMo, receives fees imposed on individuals petitioning for adoption.

#### SCHOOL BUILDING REVOLVING FUND

The School Building Revolving Fund, as authorized by Sections 166.131 and 166.300, RSMo, receives collections of forfeitures for any breach of penal law collected by county treasurers.

# **Fund Descriptions**

#### SCHOOL DISTRICT TRUST FUND

The School District Trust Fund, as authorized by Section 144.701, RSMo, receives the education "Proposition C" sales and use tax collections.

#### SERVICES TO VICTIMS FUND

The Services to Victims Fund, as authorized by Section 595.100, RSMo, receives 50 percent or 25 percent of the remaining funds from the \$7.50 surcharge assessed as court costs in each court proceeding filed in any court in the state for violation of any criminal or traffic law of the state, including an infraction and violation of municipal ordinance after the Department of Revenue deposits the maximum amount into the State Forensic Laboratory Fund. The fund receives 50 percent if the balance of the funds exceeds \$1 million plus the previous 12 months expenditures, paid pursuant to Sections 595.010 to 595.075, RSMo, excluding Sections 595.050 and 595.075, RSMo, excluding Sections 595.010 to 595.050 and 595.050, RSMo, excluding Sections 595.050 and 595.050 and 595.050, RSMO, excluding Sections 595.050 and 595

#### SOIL AND WATER SALES TAX FUND

The Soil and Water Sales Tax Fund, as authorized by Article IV, Sections 47(a) and 47(b), of the Constitution of Missouri, receives 50 percent of the one-tenth of 1 percent sales and use and motor vehicle sales tax collections.

#### SOLID WASTE MANAGEMENT FUND

The Solid Waste Management Fund, as authorized by Section 260.273, RSMo, receives 96 percent of collections from fees imposed on the purchase of tires.

#### SPINAL CORD INJURY FUND

The Spinal Cord Injury Fund, as authorized by Section 304.027, RSMo, receives a \$2 surcharge assessed as costs in all criminal cases involving violations of any county ordinance or any violation of criminal or traffic laws of this state.

#### STATE FORENSIC LABORATORY FUND

The State Forensic Laboratory Fund, as authorized by Section 595.045, RSMo, receives the \$7.50 surcharge assessed as costs in each court proceeding filed in any court in the state for violation of any criminal or traffic law of the state, including an infraction and violation of municipal ordinance. The fund may receive a maximum of \$250,000 annually. Also, this fund, as authorized by Section 488.029, RSMo, receives \$150 surcharges collected by court clerks. The surcharges are assessed in all criminal cases for any violation of Chapter 195, RSMo, in which a crime laboratory makes analysis of a controlled substance. No surcharges are assessed when the costs are waived, to be paid by the state, there is a criminal proceeding, or the defendant has been dismissed by the court.

#### STATE HIGHWAYS AND TRANSPORTATION DEPARTMENT FUND

The State Highways and Transportation Department Fund, as authorized by Section 226.200, RSMo, receives collections derived from highway users as an incident to their use or right to use the highways of the state. The Department of Revenue receives appropriations from this fund.

#### STATE HIGHWAYS AND TRANSPORTATION DEPARTMENT GRADE CROSSING SAFETY ACCOUNT FUND

The State Highways and Transportation Department Grade Crossing Safety Account Fund, as authorized by Section 389.612, RSMo, receives collections of a grade crossing safety fee that is charged to owners of motor vehicles and owners of railroad rolling stock and flanged wheel equipment or private cars. The state uses money from the fund for the installation, construction, or reconstruction of automatic signals or other safety devices or improvements at railroad crossings, public roads, streets, or highways.

#### STATE LAND SURVEY PROGRAM FUND

The State Land Survey Program Fund, as authorized by Section 59.319, RSMo, receives 25 percent of a \$4 user fee that county recorders of deeds charge for the recording of any instrument.

#### STATE ROAD BOND FUND

The State Road Bond Fund, as authorized by Article IV, Section 30(b), of the Constitution of Missouri, receives motor vehicle sales taxes formerly deposited to the General Fund. Prior to July 1, 2005, disposition of the motor vehicle sales tax was 50 percent to the General Fund and 50 percent to funds dedicated for highway and transportation use. Due to the passage of Constitutional Amendment 3, the portion that was deposited to the General Fund is now deposited in the State Road Bond Fund.

#### STATE ROAD FUND

The State Road Fund, as authorized by Article IV, Section 30(b), of the Constitution of Missouri, receives state revenue derived from highway users including state license fees and taxes upon motor vehicles, trailers, and motor fuel.

#### STATE SCHOOL MONEY FUND

The State School Money Fund, as authorized by Section 149.065, RSMo, receives the collections of the 4 1/2 mills per cigarette tax (9 cents per pack of 20 cigarettes).

#### STATE SUPPLEMENTAL DOWNTOWN DEVELOPMENT FUND

The State Supplemental Downtown Development Fund, as authorized by Section 99.963, RSMo, receives the first \$150 million of other net new revenues generated annually by development projects, gifts, contributions, grants, or bequests received from federal, private or other sources. The development projects are administered by the Department of Economic Development.

# **Fund Descriptions**

#### STATE TRANSPORTATION FUND

The State Transportation Fund, as authorized by Article IV, Section 30(b) of the Constitution of Missouri, receives a portion of motor vehicle sales taxes.

#### STATEWIDE COURT AUTOMATION FUND

The Statewide Court Automation Fund, as authorized by Section 488.027, RSMo, receives fees that are assessed as costs in each circuit and associate circuit court proceeding. Also, this fund, as authorized by Section 488.5025 RSMo, receives fees that are assessed by courts on each person who pays a court ordered judgment, penalty, fine, sanction, or court costs on a time payment basis, including restitution, and juvenile monetary assessments.

#### **VETERANS TRUST FUND**

The Veterans Trust Fund, as authorized by Section 143.1001, receives contributions that individuals or corporations designate on income tax returns, grants, gifts, bequests, and federal funds provided for the benefit of the state's veterans.

#### WORKERS' COMPENSATION FUND AND WORKERS' COMPENSATION SECOND INJURY FUND

The Workers' Compensation Fund and Workers' Compensation Second Injury Fund, as authorized by Sections 287.660 through 287.720, RSMo, receive insurance tax receipts. During an abatement year, the Second Injury Fund receives 100 percent of both the collected workers' compensation tax and workers' compensation-second injury tax. During a non-abatement year, the Workers' Compensation Fund receives 100 percent of workers' compensation tax and the Second Injury Fund receives 100 percent of the workers' compensation second injury tax. The Department of Insurance, Financial Institutions, and Professional Registration determines when an abatement year occurs. The Department of Labor and Industrial Relations began collecting workers compensation receipts in Fiscal Year 2006.

#### WORKERS MEMORIAL FUND

The Workers Memorial Fund, as authorized by Sections 8.900 and 143.1025, RSMo, receives contributions that individuals or corporations designate on income tax returns, gifts, donations, appropriations, transfers, and bequests. The Workers Memorial Committee will use the money for a permanent memorial for workers who were killed on the job in Missouri or who suffered an on-the-job injury that resulted in a permanent disability.

#### WORLD WAR II MEMORIAL TRUST FUND

The World War II Memorial Trust Fund, as authorized by Section 301.3031, RSMo, receives monetary donations from drivers' license applicants. The Missouri Veterans' Commission uses money from the fund to participate in the funding of the National World War II Memorial in Washington, D.C.

# **Non-State Fund Descriptions**

# BANKRUPTCY CLEARING FUND

The Bankruptcy Clearing Fund receives delinquent tax and fee payments from bankrupt entities. Once the Department of Revenue (Department) identifies the money to a particular tax type, the Department transfers to the appropriate fund.

# CIGARETTE AND TOBACCO TAX AND BOND FUND

The Cigarette and Tobacco Tax and Bond Fund receives cigarette tax money the Department of Revenue (Department) collects for Jackson County and St. Louis County as authorized by Sections 66.340, 66.350, and 210.320, RSMo. Both counties impose a 2 <sup>1/2</sup> mills per cigarette tax (5 cents per pack of 20 cigarettes) on cigarette sales. The Department disburses the tax collections back to Jackson County and the political subdivisions within St. Louis County. The fund also receives cash bonds that are posted by tobacco product wholesaler licensees as authorized by Section 149.035, RSMo. The Department refunds the bonds to the licensee when the licensee discontinues operations. The licensee forfeits the bond to the state if he or she becomes delinquent in paying his or her taxes.

# **COMPLIANCE CLEARING FUND**

The Department of Revenue (Department) audits business tax returns for compliance with sales, use, corporate, and withholding tax statutes. Field compliance personnel collect tax payments for any discrepancies, and the Department holds the payments in this fund pending the final audit review and identification of fund types. Upon fund identification the Department transfers the tax payment to the appropriate funds.

# COUNTY AND OTHER MISCELLANEOUS NON-STATE FUNDS

The County and Other Miscellaneous Non-State Funds is a combination of the following taxes and fees:

## • County Private Car Tax

As authorized by Section 137.1021, RSMo, the Department of Revenue collects taxes imposed on freight line companies. Six-tenths of 1 percent is transferred to the Blind Pension Fund and a 1 percent collection fee is transferred to the General Fund. The remaining proceeds are distributed to counties. This distribution is based on each county's percentage of main track line to the aggregate total of the state.

## • Statutory County Recorder's Fees

As authorized by Section 59.800, RSMo, the Department of Revenue (Department) receives \$2 of a \$5 fee collected by the county recorder of deeds for each instrument recorded. Annually, the Department distributes the amount collected, less \$55,000, to qualified counties. A qualified county is a county that has elected to separate the offices of clerk of the circuit court and recorder. Also,

# **Fund Descriptions**

the office of the recorder of deeds has to collect less than \$55,000 from the \$3 of the \$5 fee.

#### • Safety Responsibility Custody Deposits

As authorized by Section 303.030, RSMo, the Department of Revenue (Department) receives deposits from uninsured motorists involved in motor vehicle accidents. The Department makes disbursements from this fund to pay claims by other parties involved in the accident or refunds deposits to depositors one year or more after the accident date if the uninsured motorist has fulfilled all legal requirements.

#### DEPARTMENT OF AGRICULTURE NON-STATE FUNDS

The Department of Agriculture Non-State Funds is a combination of the following taxes and fees:

#### • Department of Agriculture Check-Off Fees

As authorized by Section 275.350, RSMo, the Department of Agriculture receives commodity merchandising program fees. The Department of Agriculture distributes these fees to individual commodity councils or transfers them to the state's commodity council merchandising fund. The Missouri Department of Revenue exercises administrative control over the fund.

#### Missouri Cotton Growers Organization Assessments

As authorized by Section 263.527, RSMo, the Department of Agriculture receives assessments levied on cotton growers. Ninety-nine percent of these collections are distributed to the Missouri Cotton Growers Organization. The remaining 1 percent is deposited into the state's Boll Weevil Suppression and Eradication Fund as an administrative fee for use by the Department of Agriculture. The Department of Revenue exercises administrative control over the fund.

## FAMILY SUPPORT TRUST FUND

The Family Support Trust Fund receives funds collected from individuals with child support obligations and transfers the funds to a third party contractor for distribution to the custodial parent.

#### FINANCIAL INSTITUTIONS TAX FUND

The Financial Institutions Tax Fund receives franchise taxes (a state tax) and financial institutions taxes (a local tax) that banks may file on one return. When the Department of Revenue (Department) identifies the franchise tax portion, the Department transfers the tax to the General Fund. The financial institution tax, as authorized by Chapter 148, RSMo, is a tax on the net income of financial institutions. The Department disburses it back to the counties. The fund also receives premium taxes from domestic stock insurance companies, as authorized by Section 148.330, RSMo. The Department distributes the insurance tax to the State Treasurer, counties, and school districts.

## MoDOT NON-STATE FUND

The Missouri Department of Transportation (MoDOT) Non-State Fund is a combination of the following taxes and fees. The Department of Revenue exercise administrative control over the fund.

#### • Base State Registration

The MoDOT receives registration, administration, and license fees on behalf of other jurisdictions as authorized by Section 390.021, RSMo. MoDOT directs the payment of the fees collected to the appropriate jurisdictions.

#### • International Fuel Tax Agreement

The MoDOT holds and disburses fuel tax revenue due to other jurisdictions or carriers generated under the International Fuel Tax Agreement. Missouri became a member of this agreement on January 1, 1990, under authority granted by Section 142.617, RSMo.

#### • International Fuel Tax Agreement Bond

The MoDOT holds fuel tax cash bonds to cover revenue generated under the International Fuel Tax Agreement. MoDOT refunds the bond to the taxpayer when the taxpayer discontinues business operations or deposits the bond proceeds in the Motor Fuel Tax Fund if the taxpayer forfeits the bond.

#### • International Registration Plan

The MoDOT collects license plate fees due to other jurisdictions as authorized by Section 301.277, RSMo.

## MOTOR FUEL TAX AND BOND FUND

The Motor Fuel Tax and Bond Fund receives state and local highway use taxes and fees. The Department of Revenue (Department) transfers the state taxes and fees to the State Treasurer. The Department distributes the local taxes and fees to political subdivisions monthly. The Motor Fuel Tax and Bond Fund also receives cash bonds from taxpayers as authorized by Sections 142.851 and 142.884, RSMo, or payments from fuel distributors eligible to participate in a pool bond as authorized by Section 142.896, RSMo. The Department refunds the bond to the taxpayer when the taxpayer discontinues business operations or deposits the bond proceeds in the Motor Fuel Tax Fund if the taxpayer forfeits the bond due to motor fuel tax delinquencies.

# MOTOR VEHICLE LOCAL SALES TAX FUND

The Motor Vehicle Local Sales Tax Fund is a depository collection account for the sales taxes and fees collected by the Department of Revenue (Department) at the contracted agent offices. The Department transfers this money to the Sales and Use Non-State Tax Fund and Motor Fuel Tax and Bond Fund for distribution to the political subdivisions and to the appropriate state funds.

# **RIVERBOAT GAMING TAXES AND FEES FUND**

The Riverboat Gaming Fund is a combination of the following taxes and fees:

• Riverboat Gaming Admission Fees

As authorized by Section 313.820 and 313.835, RSMo, the Department of Revenue (Department) collects a \$2 admission fee from gaming boats for each person embarking on a boat. The Department transfers 50 percent of these fees to the Gaming Commission Fund and distributes 50 percent to the home dock cities and counties.

#### • Riverboat Gaming Gross Receipts Tax

As authorized by Section 313.822, RSMo, the Department of Revenue (Department) collects gaming gross receipts tax from boats conducting gaming activities. The Department transfers 90 percent of these taxes to the Gaming Proceeds for Education Fund and distributes 10 percent to home dock cities and counties.

# SALES AND USE NON-STATE TAX FUND

The Sales and Use Non-State Tax Fund is a combination of the following taxes:

#### • Local Option Use Tax

The Department of Revenue (Department) receives collections generated by a local use tax with a rate equal to the rate of the local sales tax in effect as authorized by Section 144.757, RSMo. The tax is imposed on all transaction, which are subject to taxes under Sections 144.600 to 144.745, RSMo. The Department distributes this money to the taxing jurisdictions.

#### Local Sales Tax

The Department of Revenue (Department) receives types of local political subdivision sales tax collections and subsequently distributes the collections to the local political subdivisions. Numerous Missouri Revised Statute Sections authorize the local political subdivisions to enact local sales taxes if approved by a percent of the voters. One of the main statutes providing authorization is Chapter 94, RSMo.

#### • Local Use Tax Fund

The Department of Revenue (Department) received collections from a 1 ½ percent use tax imposed by political subdivisions on the value of tangible personal property not subject to sales tax as authorized by Section 144.748, RSMo. The Department distributed the money to political subdivisions. During Fiscal Year 1996, the Missouri Supreme Court determined the tax was unconstitutional and, therefore, the Department ceased collecting the tax.

#### • Suspense Holding

The Department of Revenue (Department) receives sales and use tax collections that cannot immediately be identified to a particular sales and use tax type (local sales tax, local use tax, protested tax, and state sales and use tax). The Department transfers the collections to the appropriate fund(s) after it processes the returns and identifies the tax type.

# **Missouri Department of Revenue**

# **Non-Appropriated Funds Sources and Applications**

Fiscal Year Ended June 30, 2009

This schedule provides fiscal year data on receipts, expenditures, balances, and asset valuation of other state agencies' funds not deposited in the State Treasury.



Name of Fund or Source		Balance June 30, 2008	Receipts	Expenditures	Balance June 30, 2009 (a)	Type of Asset (b)	Asset Value
DEPARTMENT OF AGRICULTURE:			<b>i</b>				
Value-Added Program Fund	\$	128,635	469,769	266,518	331,886	Cash	331,886
Animal Waste Treatment System Loan Program		265,624	7,528,597	7,454,697	339,524	Cash	339,524
Beginning Farmer Loan Program		72,078	25,590	21,983	75,685	Cash	75,685
Agricultural Product Utilization Contributor Tax Credit Pro	ogram	232,252	5,790,051	5,848,106	174,197	Cash	174,197
Family Farm Breeding Livestock Loan Program		35,186	10,977	1,430	44,733	Cash	44,733
Qualified Beef Tax Credit Program		0	675	180	495	Cash	495
Mo. State Fair Escrow Account		708,329	1,435,260	1,360,274	783,315	Cash	783,315
Mo. State Fair Foundation		160,849	84,767	85,125	160,491	Cash	160,491
Mo. State Fair Agricultural Youth Fund		128,683	143,217	141,525	130,375	Cash	130,375
Mo. State Fair Sheep Producers Fund		24,514	135		24,649	Cash	24,649
Mo. State Fair Endowment Fund		517	5		522	Cash	522
ATTORNEY GENERAL'S OFFICE:							
Merchandising Practices Restitution Fund	\$	422,502	1,437,447	1,446,795	413,154	Cash	413,154
TriCor Multistate Litigatin Cost Share		271,977	228,149	1,318	498,808	Cash	498,808
DEPARTMENT OF CORRECTIONS AND HUMAN I	RESOUR	CES:					
Inmate Account Fund	\$	3,106,709	36,601,689	36,345,602	3,362,796	Cash	3,362,796
Inmate Canteen Fund		15,273,162	32,718,923	32,159,118	15,832,967	Cash	15,832,967
DEPARTMENT OF ECONOMIC DEVELOPMENT:							
Missouri Housing Development MHDC Fund	\$	2,633,321	2,055,754	80,001	4,609,074	Cash, TI, Rec, Other	4,609,074
Missouri Development Finance Board		66,574,901	8,350,607	10,571,687	64,353,821	Cash, TI, Rec, Eq, Pre Exp	112,803,579
DEPARTMENT OF ELEMENTARY AND SECONDA	ARY EDU	CATION:					
Missouri School for the Deaf:							
Trust Fund	\$	410,195	15,926	6,884	419,237	Cash, CS	419,237
Student and Activities Fund		178,842	200,025	272,129	106,738	Cash	106,738
Missouri School for the Blind:							
Trust Fund		6,633,046	182,698	315,542	6,500,202	Cash, CS	6,500,202
Activities Fund		71,167	69,960	77,876	63,251	Cash	63,251
Student Fund		1,889	100	272	1,717	Cash	1,717
Handicapped Children's Trust Fund		462,488	19,052	126,447	355,093	Cash, CS	355,093

Name of Fund or Source		Balance June 30, 2008	Receipts	Expenditures	Balance June 30, 2009 (a)	Type of Asset (b)	Asset Value
(continued from previous page)							
DEPARTMENT OF HIGHER EDUCATION:							
Missouri Student Loan Program Atom Account	\$	31,156	201,492,714	201,463,796	60,074	Cash	60,074
University of Central Missouri:							
Current General Fund	\$	25,642,039	75,883,011	71,234,064	30,290,986	TI, FA, CD	30,290,986
Current Restricted Fund	ψ	395,597	13,662,147	12,753,647	1,304,097	TI, FA, CD	1,304,097
Auxiliary Services Designated		5,213,337	31,722,399	29,895,640	7,040,096	TI, FA, CD	7,040,096
Loan Funds - Restricted Fund		8,381,585	170,483	29,895,040	8,266,364	Rec	8,266,364
Unexpended Plant Restricted Fund		12,604,428	10,095,773	11,787,719	10,912,482	FA	10,912,482
Harris-Stowe State University:							
Current Funds - Unrestricted:							
Tuition and Student Fees	\$	1,302,731	8,323,274	7,962,750	1,663,255	Cash, Rec	1,663,255
Other Revenues		(414,225)	312,199	192,092	(294,118)	Cash, Rec	(294,118)
Current Funds - Restricted:							
Federal Grants		689,718	7,974,955	8,109,083	555,590	Cash, Rec	555,590
Other Gifts, Grants, and Contracts		502,971	740,026	796,823	446,174	Cash, Rec	446,174
Auxiliary Enterprises		261,720	2,191,577	2,145,725	307,572	Cash, TI	307,572
Loan Fund		59,292	351	0	59,643	Cash, Rec	59,643
Endowment		859,318	1,991	0	861,309	Cash, Rec	861,309
Plant		21,370,227	82,773	1,429,932	20,023,068	Cash, TI	20,023,068
Lincoln University:							
Current Funds	\$	7,586,008	37,706,542	38,639,336	6,653,214	Cash, TI, Rec, Pre Exp	6,653,214
Missouri Southern State University:							
Current Funds	\$	55,663,583	48,111,561	33,654,154	70,120,990	Cash, Rec, Inv, Pre Exp, Eq	108,007,163
Missouri Western State University:							
Education and General:	<i>.</i>		22 002 000	22 002 000	0		
Student Fees	\$		22,902,089	22,902,089	0		
Interest Income			162,221	162,221	0		
State Vocational Reimbursements			23,360	23,360	0		
Reimbursement from Auxiliary			169,020	169,020	0		
Miscellaneous Income			170,318	170,318	0		
Auxiliary Services:			1 (11 574	1 644 574	0		
Student Fees Sales and Services			1,644,574	1,644,574	0		
			8,006,218	8,006,218	0		
Interest Income Other Income:			170,640	170,640	0		
Revenue Bond Proceeds		1,963,875	6,352,580	186,790	8,129,665	Cash, TI	8,129,665
Local Government Funding		1,705,675	6,352,580 250,000	250,000	8,129,665	Casii, II	0,129,003
Private Funding		69,244	230,000 720,886	133,887	656,243	Cash	656,243
Titvate r'ununig		07,244	120,000	155,087	030,243	Casii	050,245

See page 106 for explanation of footnotes.

Name of Fund or Source		Balance June 30, 2008	Receipts	Expenditures	Balance June 30, 2009 (a)	Type of Asset (b)	Asset Value
(continued from previous page)							
DEPARTMENT OF HIGHER EDUCATION (continued):							
Northwest Missouri State University:							
Current Fund: General Operating and Designated	\$	7,268,757	59,185,938	56,028,461	10,426,234	Cash, Inv, Rec	14,908,410
Auxiliary Enterprises	φ	1,208,757	23,402,849	23,402,849	10,420,234	Cash, Inv, Rec	5,161,105
Restricted		658,693	12,794,317	12,218,457	1,234,553	Cash, Rec	1,795,664
Loan Fund		2,721,400	62,934	43,325	2,741,009	Cash, Rec	2,736,413
Plant Fund:		2,721,400	02,754	+5,525	2,741,009	Cash, Rec	2,750,415
Renewals and Replacements		(4,626,678)	9,010,546	3,836,592	547,276	Cash. Rec	562.850
Debt Service		3,255,505	5,645,718	6,780,573	2,120,650	Cash	4,479,676
Investment in Plant		74,273,494	4,923,731	190,926	79,006,299	Eq	166,103,552
		,,	.,, _0,.01		,,	-1	
Southeast Missouri State University:							
Current Fund	\$	31,382,592	119,345,921	127,590,452	23,138,061	Cash, Inv. Rec	43,846,218
Loan Fund		665,088	426,798	37,584	1.054.302	Cash, Rec	5,125,701
Endowment and Similar Funds		4,376,071	137,449	0	4,513,520	TI	4,513,520
Plant Fund		223,958,493	61,403,994	85,982,475	199,380,012	Cash, Inv, Rec	316,710,240
Agency Fund		103,175	639,101	627,387	114,889	Cash, Rec	126,428
Missouri State University:							
General Operating Fund:							
Undesignated Fund	\$	52,708,340	100,973,032	98,164,310	55,517,062		
Designated Fund		2,771,317	9,925,811	10,167,425	2,529,703		
Endowment		744,762	23,225	12,604	755,383		
Total General Operating Fund		56,224,419	110,922,068	108,344,339	58,802,148	Cash, Rec, Inv, Other	87,348,708
Other Funds:		<u> </u>	<u> </u>		· · · · · ·		
Designated Fund		5,721,385	15,873,839	15,525,838	6,069,386	Cash, Rec, Inv, Bldg, Eq, Other	9,011,775
Auxiliary Fund		63,420,996	44,973,544	44,016,616	64,377,924	Cash, Rec, Inv, Bldg, Eq, Other	97,170,600
Restricted and Loan Fund		3,905,554	20,411,633	20,531,830	3,785,357	Cash, Rec	4,931,130
Plant Fund		139,419,708	6,042,563	14,369,974	131,092,297	Cash, Rec, Inv, Bldg, Eq, Other	214,768,162
West Plains Fund		15,248,038	5,145,923	4,150,676	16,243,285	Cash, Rec, Inv, Bldg, Eq, Other	17,698,203
Truman State University							
Current Funds - Unrestricted	\$	59,728,603	66,775,365	58,328,860	68,175,108	Cash, TI, Rec, Inv	74,832,049
Current Funds - Restricted	φ	10,184,542	6,983,575	58,528,800 7,467,098	9,701,019	Cash, II, Rec, IIV Cash, Rec	9,459,547
Plant Fund		15,797,694	2,129,217	11,435,897	6,491,014	TI, Eq	9,439,347
r fant r'und		13,797,094	2,129,217	11,455,097	0,491,014	11, Eq	134,009,075
University of Missouri:							
Unrestricted Current Funds	\$	(2,198,700,000)	1,630,697,000	2,056,449,000	(2,624,452,000)	Cash, TI, Rec, Inv	897,726,000
Restricted Funds		57,841,000	296,601,000	305,960,000	48,482,000	Cash, TI, Rec, Inv	141,076,000

See page 106 for explanation of footnotes.

Name of Fund or Source		Balance June 30, 2008	Receipts	Expenditures	Balance June 30, 2009 (a)	Type of Asset (b)	Asset Value
(continued from previous page)							
DEPARTMENT OF LABOR AND INDUSTRIAL RE	LATIONS:						
Division of Employment Security:							
Unemployment Compensation Fund	\$	213,294,221	1,124,786,274	1,285,483,077	52,597,418	Cash	52,597,418
DEPARTMENT OF MENTAL HEALTH:							
Albany Regional Center	\$	194,220	2,440,831	2,444,004	191,047	Cash	191,047
Bellefontaine Habilitation Center		391,718	1,545,741	1,701,451	236,008	Cash	236,008
Central Missouri Regional Center		364,249	5,496,455	5,552,167	308,537	Cash	308,537
Cottonwood Residential Treatment Center		947	5,861	5,866	942	Cash	942
Fulton State Hospital		492,083	2,222,766	2,269,919	444,930	Cash	444,930
Hannibal Regional Center		238,497	2,733,414	2,733,611	238,300	Cash	238,300
Hawthorn Children's Psychiatric Hospital		3,293	22,383	19,020	6,656	Cash	6,656
Higginsville Habilitation Center		207,266	1,537,433	1,584,078	160,621	Cash	160,621
Joplin Regional Center		289,084	2,417,294	2,308,836	397,542	Cash	397,542
Kansas City Regional Center		1,066,916	11,556,745	11,785,112	838,549	Cash	838,549
Kirksville Regional Center		93,159	1,307,504	1,291,967	108,696	Cash	108,696
Marshall Habilitation Center		194,430	1,794,430	1,796,981	191,879	Cash	191,879
Metro St. Louis Psychiatric Center		42,235	133,850	118,322	57,763	Cash	57,763
Mid-Missouri Mental Health Center		2,426	48,051	50,477	0		
Missouri Sexual Offender Treatment Center		16,403	66,090	70,197	12,296	Cash	12,296
Nevada Habilitation Center		366,671	720,331	835,611	251,391	Cash	251,391
Northwest Mo. Pyschiatric Rehabilitation Center		118,292	525,519	533,937	109,874	Cash	109,874
Poplar Bluff Regional Center		258,661	2,655,465	2,574,259	339,867	Cash	339,867
Rolla Regional Center		253,246	2,087,088	2,007,888	332,446	Cash	332,446
Sikeston Regional Center		205,911	1,940,967	2,017,507	129,371	Cash	129,371
Southeast Mo. Mental Health		262,267	2,400,950	2,290,547	372,670	Cash	372,670
Southeast Mo. Residential Services		35,793	469,791	469,439	36,145	Cash	36,145
Southwest Mo. Mental Health		62,436	412,925	439,455	35,906	Cash	35,906
Springfield Regional Center		364,969	2,856,935	2,789,462	432,442	Cash	432,442
St. Louis Developmental Dis. Treatment Center		204,599	1,912,495	1,678,078	439,016	Cash	439,016
St. Louis Regional Center		911,470	7,800,219	7,597,208	1,114,481	Cash	1,114,481
St. Louis Psychiatric Rehabilitation Center		829,896	3,710,803	3,650,428	890,271	Cash	890,271
Western Missouri Mental Health		27,867	471,701	463,035	36,533	Cash	36,533
DEPARTMENT OF NATURAL RESOURCES:							
Division of State Parks-Maintenance Resource	\$	202,293	102,234	166,403	138,124	Cash	138,124
See page 106 for explanation of footnotes.						(c	ontinued on next page)

	Balance			Balance June 30, 2009	Type of Asset	
Name of Fund or Source	 June 30, 2008	Receipts	Expenditures	(a)	(b)	Asset Value
(continued from previous page)						
OFFICE OF ADMINISTRATION:						
KC and St. Louis Earnings Tax Account	\$ 148,504	2,231,482	2,232,073	147,913	Cash, Repo	147,913
Missouri Savings Bond Account	10,222	226,750	228,000	8,972	Cash	8,972
Old Age Survivors Disability and Health						
Insurance Trust Fund	3,854	313,649,714	313,649,790	3,778	Cash	3,778
State of MO Cafeteria Plan Account	16,123	249,592	248,428	17,287	Cash	17,287
DEPARTMENT OF PUBLIC SAFETY:						
Mo. Veterans' Home, Cape Girardeau:						
Residents Cash Fund	\$ 131,139	3,083,605	3,047,980	166,764	Cash	166,764
Veterans' Home Foundation	607,801	494,707	399,279	703,229	Cash, CD, CS, Rec	703,229
Mo. Veterans' Home, Mexico:						
Assistance League	505,820	150,484	150,934	505,370	Cash, CD	505,370
Residents Cash Fund	200,569	3,364,728	3,324,652	240,645	Cash	240,645
Fiduciary Residents Cash Fund	47	63,148	63,195	0		
Mo. Veterans' Home, Mt. Vernon:						
Assistance League	613,761	135,440	133,853	615,348	Cash, CD	615,348
Residents Cash Fund	203,534	4,563,726	4,491,091	276,169	Cash	276,169
Fiduciary Residents Cash Fund		79,591	79,591	0		
Mo. Veterans' Home, St. James:						
Assistance League	202,965	166,773	180,119	189,619	Cash, CD	189,619
Residents Cash Fund	262,652	3,421,016	3,389,962	293,706	Cash	293,706
VA Fiduciary Fund		22,746	22,746	0		
Social Security Beneficiaries Account		45,291	45,291	0		
Mo. Veterans' Home, St. Louis:						
Residents Cash Fund	508,746	6,492,471	6,460,630	540,587	Cash	540,587
Mo. Veterans' Home, Warrensburg:						
Residents Cash Fund	125,477	772,633	809,678	88,432	Cash	88,432
Fiduciary Fund - William Linville	16,605	36,601	30,865	22,341	Cash, CD	22,341
Mo. Veterans' Cemetery, Bloomfield	17,944	9,082	10,825	16,201	Cash	16,201
Mo. Veterans' Home, Cameron:						
Assistance League	55,857	64,318	54,096	66,079	Cash, CD	66,079
Residents Cash Fund	133,874	1,540,343	1,573,160	101,057	Cash	101,057
Fiduciary Fund	72,056	68,395	54,207	86,244	Cash	86,244
Mo Veterans' Cemetetery, Springfield	40,352	13,502	9,470	44,384	Cash	44,384

See page 106 for explanation of footnotes.

Name of Fund or Source		Balance June 30, 2008	Receipts	Expenditures	Balance June 30, 2009 (a)	Type of Asset (b)	Asset Value
(continued from previous page)			<u> </u>				
RETIREMENT SYSTEMS:							
	¢	7 024 020 212	(1.050.000.575)	510 555 027	< 1 < 2 0.0 < 70.0		6 627 511 064
Mo. State Employees Retirement System Judicial Plan	\$	7,934,030,312 77,341,103	(1,252,388,575) 11,885,005	518,555,037 23,306,561	6,163,086,700 65,919,547	Cash, Rec, TI, Eq Cash, Rec, TI, Eq	6,637,511,064 70,903,966
Mo. State Employees		77,541,105	11,005,005	25,500,501	00,919,047	Cubil, Ree, 11, Eq	70,705,700
Life and LTD Insurance Program		351,768	29,447,181	29,595,163	203,786	Cash, Rec, TI	3,633,243
Deferred Compensation System of Missouri		(26,046)	76,252,058	75,897,693	328,319	Cash, Rec, TI	527,962
Public School Retirement System of Missouri		27,435,038,622	(4,137,710,175)	1,708,151,044	21,589,177,403	Cash, Rec, TI, Eq, Pre Exp	24,006,202,222
Public Education Employee Retirement		,,	(,,,,,,,,,,,,,,,,,,,,,,,,,,,,,,,,,,,,,,	-,,,		F	,,,
System of Missouri		2,575,662,433	(314,208,729)	147,780,073	2,113,673,631	Cash, Rec, TI	2,357,590,807
DEPARTMENT OF REVENUE (c)							
DEPARTMENT OF SOCIAL SERVICES:							
Division of Youth Services:							
Southwest Region:	\$						
Excel Day Treatment - Canteen Fund		548	72	144	476	Cash	476
Mount Vernon Treatment Center - Trust Fund		3,066	9,393	12,326	133	Cash	133
Gentry Residential Treatment Center - Trust Fund		1,684	5,817	5,344	2,157	Cash	2,157
Green Gables - Trust Fund		28	300	328	0		
Rich Hill Youth Development Center - Trust Fund		437	3,660	3,574	523	Cash	523
Delmina Woods - Trust Fund		761	1,435	1,886	310	Cash	310
Northeast Region:							
Northeast Community Treatment - Canteen Fund		46	210		256	Cash	256
Northeast Community Treatment - Trust Fund		132	3,860	3,814	178	Cash	178
Cornerstone - Trust Fund		181	802	856	127	Cash	127
Fulton Treatment Center - Trust Fund		752	2,617	2,868	501	Cash	501
Rosa Parks Center - Trust Fund		63 142	625 622	459 728	229 36	Cash Cash	229 36
Camp Avery Park Camp - Trust Fund Montgomery City Youth Center - Trust Fund		6,511	33,122	29,238	10,395	Cash	30 10,395
Northwest Region:		0,511	55,122	29,238	10,393	Cash	10,395
Langsford House - Trust Fund		433	5,645	5,544	534	Cash	534
Northwest Regional Youth Center - Trust Fund		2.078	22,923	21,347	3,654	Cash	3,654
Riverbend Treatment Center - Trust Fund		2,078	20,858	21,347	2,104	Cash	2,104
Watkins Mill Park Camp - Trust Fund		366	23,670	19,109	4,927	Cash	4,927
Watchis fund fact Camp - Hust Fund Waverly Regional Youth Center - Trust Fund		2.154	29,197	27.835	3.516	Cash	3.516
Southeast Region:		2,104		21,000	5,510	Cush	5,510
W.E. Sears - Trust Fund		1,605	18,901	17,184	3,322	Cash	3,322
Girardot Center - Trust Fund		1,005	5,119	4,121	1,012	Cash	1,012
Sierra Osage Treatment Center - Trust Fund		512	14,080	12,908	1,684	Cash	1,684
W.E. Sears Youth Center - Canteen Fund		648	1,200	744	1,104	Cash	1,104
New Madrid Bend Youth Center - Trust Fund		175	7,401	4,298	3,278	Cash	3,278
St. Louis Region:					·		,
Hillsboro Treatment Center - Trust Fund			15,507	12,571	2,936	Cash	2,936

See page 106 for explanation of footnotes.

Name of Fund or Source	 Balance June 30, 2008	Receipts	Expenditures	Balance June 30, 2009 (a)	Type of Asset (b)	Asset Value
(continued from previous page) DEPARTMENT OF TRANSPORTATION:						
Local Fund MoDOT & MSHP Medical and Life Insurance Mo Highway and Transportation Com Self Insurance Mo Transportation Finance Corp Motor Carrier Services	\$ 44,682,758 10,691,438 512,418 86,204,970 7,232,688	55,582,080 113,810,226 18,192,160 2,789,216 185,263,443	32,732,727 108,777,476 19,210,374 60,689 187,969,611	67,532,111 15,724,188 (505,796) 88,933,497 4,526,520	Cash, TI Cash, TI, Rec, CD Cash, TI, FA, Rec Cash, TI, Rec Cash, TI, Rec	67,532,111 38,468,242 68,469,768 88,937,787 4,526,520
STATE TREASURER'S OFFICE:						
Special Obligation Refunding Bond: Depreciation and Replacement BPB A2001: Chillicothe Prison	\$ 1,149,219 27,936,040	8,950	26,968,945	1,158,169	Cash, Repo, TI Cash, Repo, TI	1,158,169
TOTAL NON-APPROPRIATED FUNDS	\$ 37,238,513,891	(603,615,938)	8,080,704,343	28,554,193,610	-	36,037,890,808

(a) The indicated information for many of the agencies represents preliminary balances and are subject to further adjustments as necessary as a result of independent audits. The balances at June 30, 2008, are final audited balances for the year then ended and, accordingly, differ from the ending balances reported in the Department of Revenue's Fiscal Year 2008 Financial and Statistical Report.

(b)	TI - Temporary Investments	Rec - Accounts Receivable	Eq - Equipment
	FA - Federal Agency Securities	Inv - Inventories	CD - Certificate of Deposit
	TN - Treasury Note	Bldg - Buildings	CS - Common Stock
	TB - Treasury Bill	Repo - Repurchase Agreement	
	Pre Exp - Prepaid Expenses	CWIP - Construction Work In Progress	

(c) The Department of Revenue's funds not deposited with the State Treasurer's Office are reported on the Non-State Funds Financial Schedule beginning on page 34.